



NetProfit

863M



Win Loss Ratio

96.72%



Total Payments

251M



52bn

Total Wagers

Net Revenue

1bn




2021 2022 2023 2024 2025



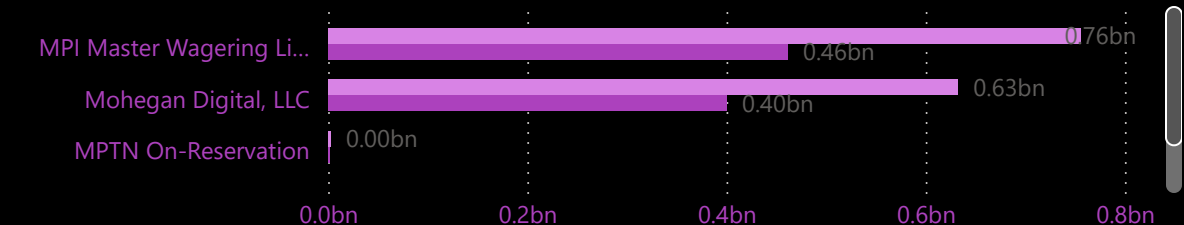
### Line Chart with Forecast

● Total GGR ● NetProfit



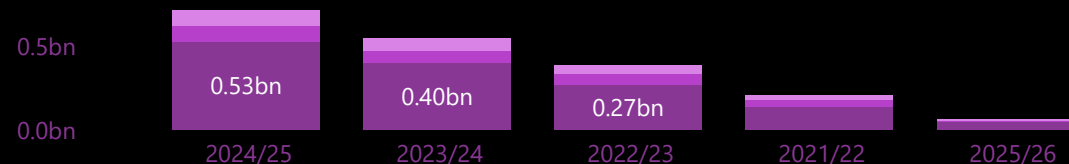
### Top Licensees by Gross Gaming Revenue

● Total GGR ● NetProfit



### Revenue Allocation: GGR vs Promotions vs Payments

● Total GGR ● Total Promo Deduction ● Total Payments



Across all metrics, NetProfit had the most interesting recent trend and started trending up on 2021, rising by 1,018.59% (198047782) in 4 years. NetProfit jumped from 19443377 to 217491159 during its steepest incline between 2021 and 2025.