

The background is a light beige color with various abstract shapes and lines. In the top left, there's a blue shape with a black grid pattern. In the top center, there's a blue circle with a black outline of a triangle. In the top right, there's an orange teardrop shape. In the bottom left, there's a blue vertical shape with a black outline of a triangle. In the bottom right, there's a large yellow circle with a blue and orange arc on its right side. The text is centered in the middle of the page.

欸！

# 晚餐要吃什麼？

程式設計期末專題報告

中文三 謝秉洋  
外文三 何健誠  
外文三 林羿君

# TABLE OF CONTENTS

01


成果展示


02

製作流程

03

問題與心得





成果展示

## 初始



## 結果





# 製作流程


# 製作流程

結果顯示



按鈕與外觀

模擬機台



# 問題與心得

# 問題

01

按鈕的設計

02

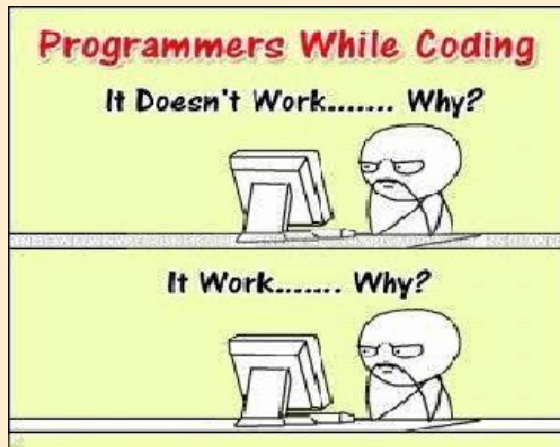
資料儲存方式

03


條件設定



# 心得



When your program  
is a complete mess,  
but it does its job



**WHEN YOU'RE PROGRAMMING AND  
YOUR CODE FINALLY RUNS FLAWLESSLY**





**THANKS**

---