

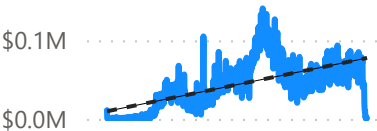
\$84.74M

Sum of revenue

\$104.4...

Average of adr

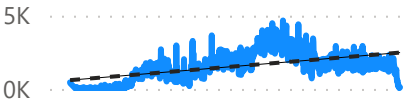
Adr Trend



402.93K

Count of total nights

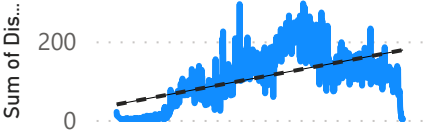
Total Nights



0.26

Average of Discount

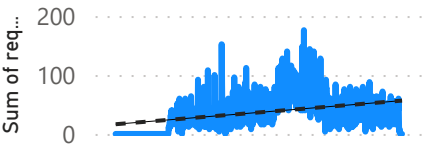
Discount Trend



34.77K

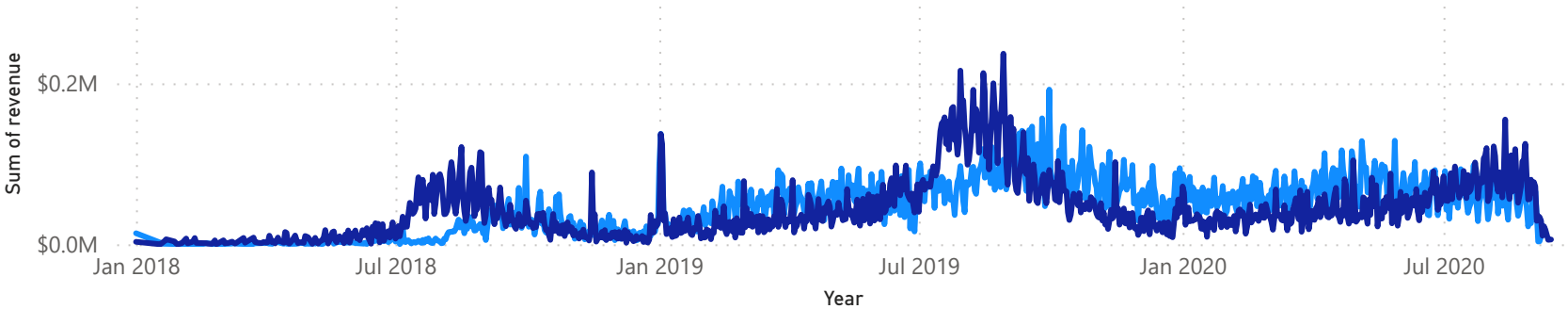
Sum of required\_car\_parking\_spaces

Parking Space



Sum of revenue by Year, Quarter, Month, Day and hotel

hotel City Hotel Resort Hotel



cou... ▾

- ☐ ABW
- ☐ AGO
- ☐ AIA
- ☐ ALB
- ☐ AND

hotel ▾

- ☐ City Hotel
- ☐ Resort Hotel

arrival_date_year	Sum of revenue	Sum of total_nights	parking percent
2,018.00	\$10,745,831.37999987	201,564.00	0.03
City Hotel	\$3,877,267.826000014	77,432.00	0.01
Resort Hotel	\$6,868,563.554000007	124,132.00	0.04
2,019.00	\$43,396,078.97400304	798,352.00	0.03
2,020.00	\$30,599,115.13399961	471,648.00	0.02
Total	\$84,741,025.48800252	1,471,564.00	0.02

hotel

