

Sales Dashboard | 2023



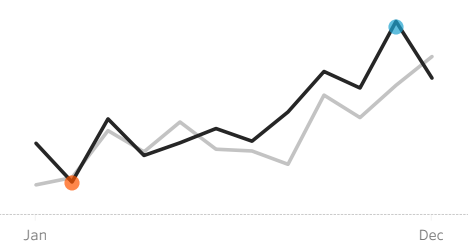
Sales Dashboard

Customer Dashboard

Total Sales

\$733K

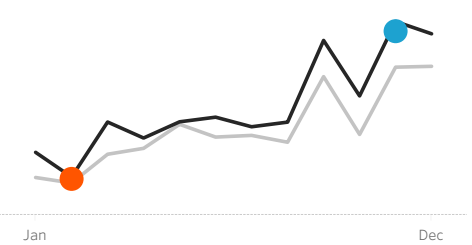
▲ 20.36%vs. PY



Total Quantity

\$12K

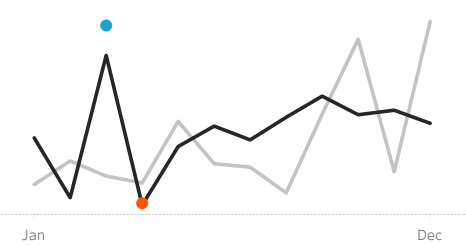
▲ 26.83%vs. PY



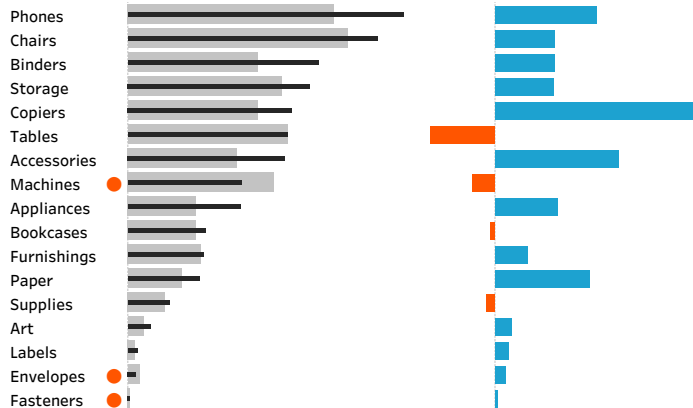
Total Profits

\$93K

▲ 14.24%vs. PY



Subcategory Comparson



Weekly trends

