


Cohort I


n=50



JC=0.72
R=0.89

n=50


n=50



JC=0.12
R=0.33

n=50

n=50




JC=0.03
R=0.1

Cohort II

n=50


n=50



JC=0.12
R=0.29

n=50

n=50




JC=0.05
R=0.09

Normals





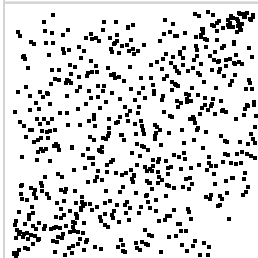
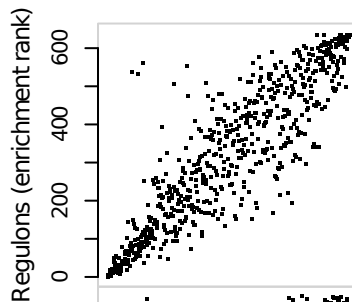
n=50

n=50



JC=0.03
R=0.07

T-ALL



Regulators (enrichment rank)