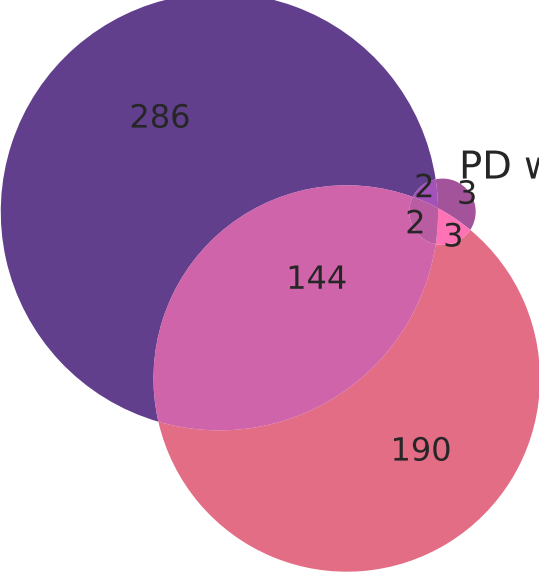


Venn Diagrams: PD: Protein deposition

PD wo Tc vs. Ctrl wo Tc

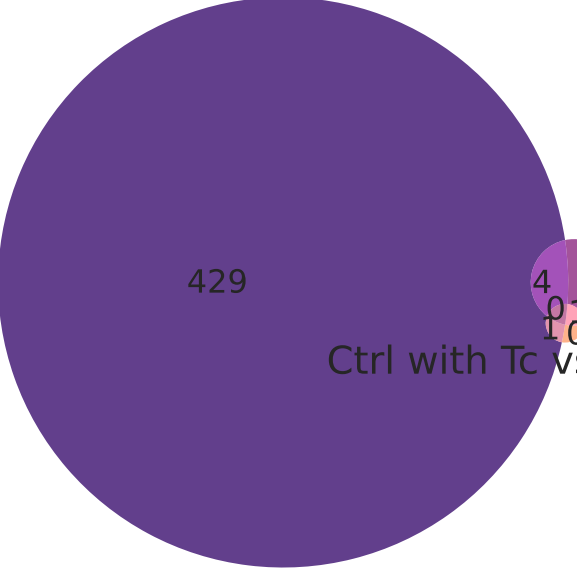


PD with Tc vs. PD wo Tc

2 3
2 3

PD with Tc vs. Ctrl with Tc

PD wo Tc vs. Ctrl wo Tc

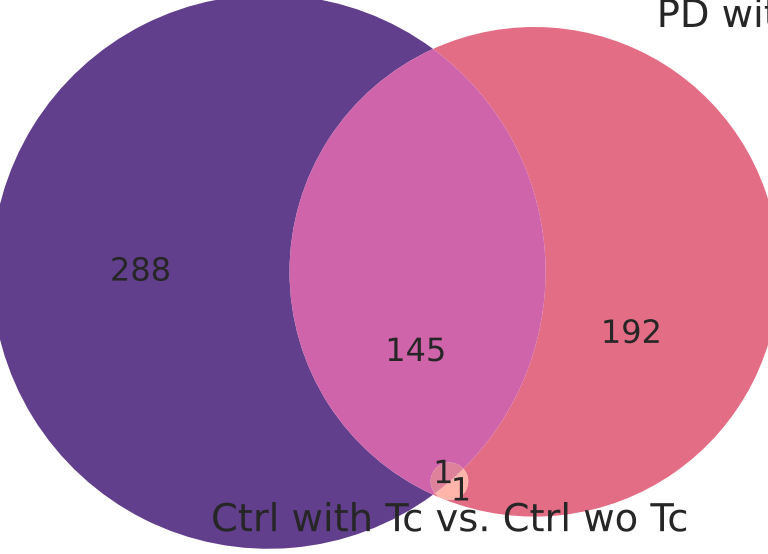


PD with Tc vs. PD wo Tc

4 5
0 1
1 0

Ctrl with Tc vs. Ctrl wo Tc

PD wo Tc vs. Ctrl wo Tc



PD with Tc vs. Ctrl with Tc

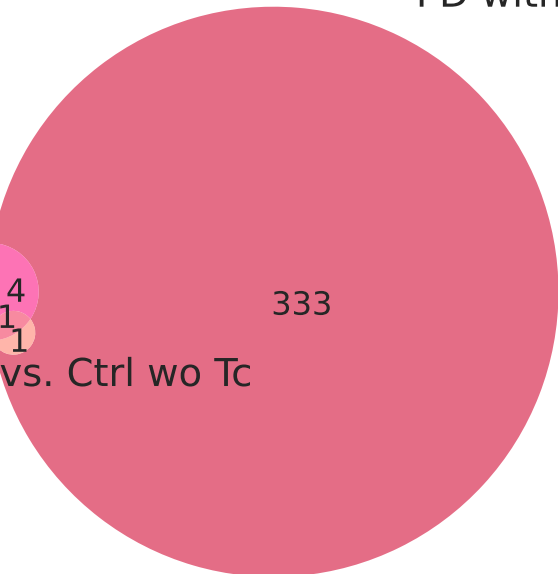
1 1

Ctrl with Tc vs. Ctrl wo Tc

PD with Tc vs. PD wo Tc

5 4
1 1
1 1

Ctrl with Tc vs. Ctrl wo Tc



PD with Tc vs. Ctrl with Tc