

# Credit Card Transaction Report



57M

REVENUE

46M

TRANSC AMOUNT

8M

INTEREST

667K

TRANSC COUNT

Q4

Q3

Q1

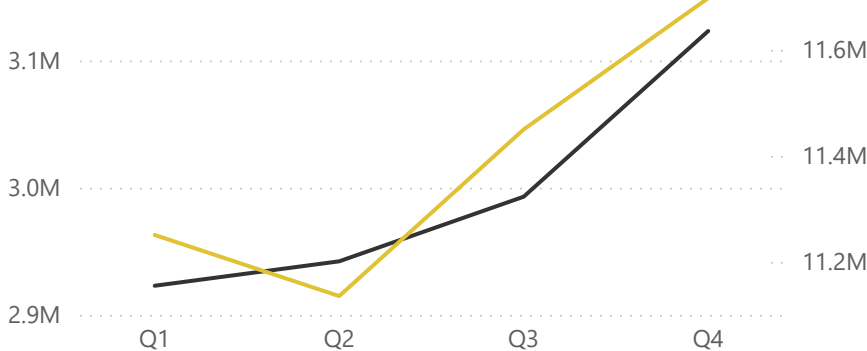
Q2

M

F

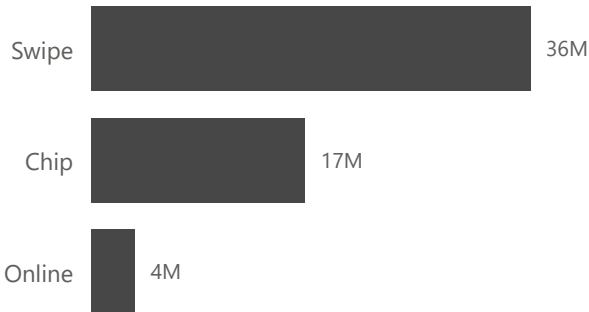
QTR Revenue and Transaction Count

● Total Revenue ● Transaction Amount

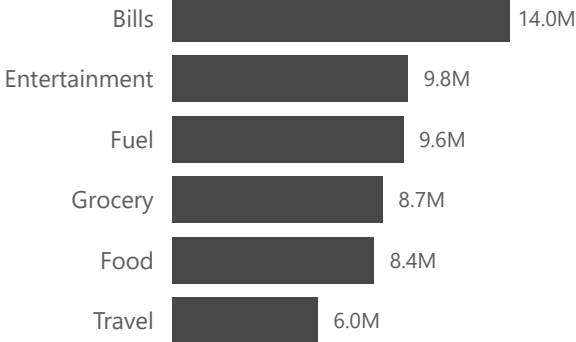


Card Category	Total Revenue	Total Trans Amount	Interest Earned
Platinum	1135608	953314	161629
Gold	2533682	2091362	384755
Silver	5659109	4647596	821923
Blue	47188612	37840749	6614173
Total	56517011	45533021	7982480

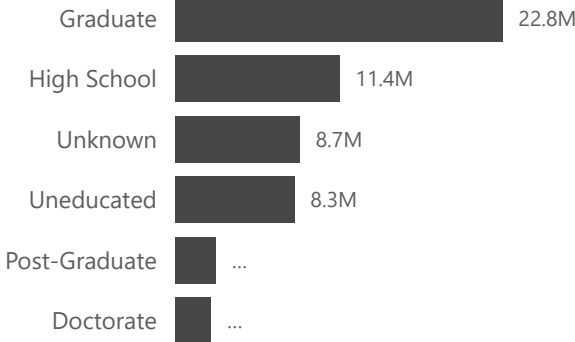
Revenue By Use Type



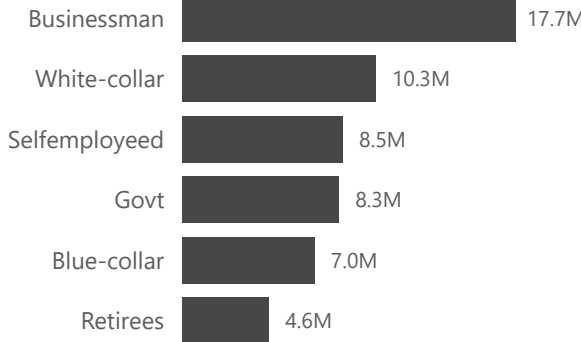
Revenue By Expenditure



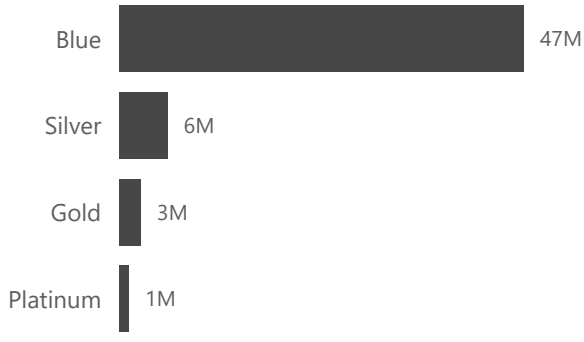
Revenue By Education



Revenue By Job



Revenue By Card Category



# Credit Card Customer Report



57M

REVENUE

46M

TRANSC AMOUNT

588M

INCOME

3.19

CSS

Q4

Q3

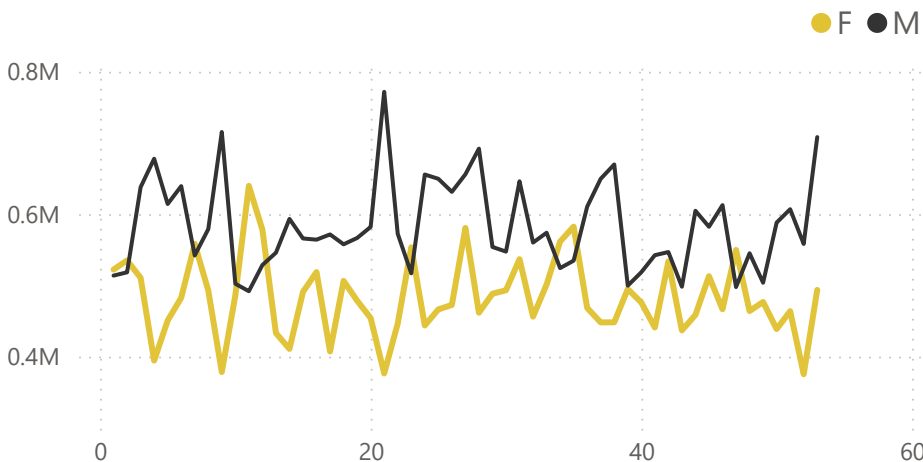
Q1

Q2

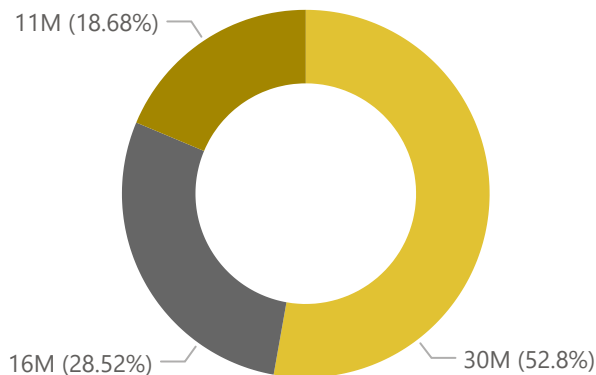
M

F

Weekly Revenue By Gender



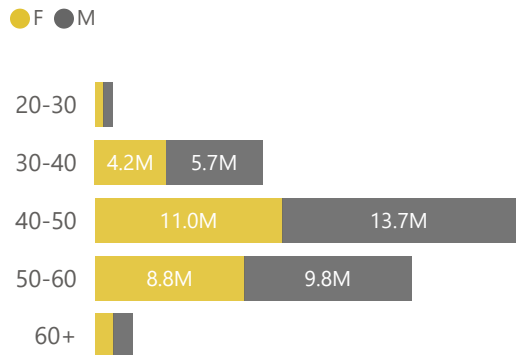
Revenue by IncomeLevel



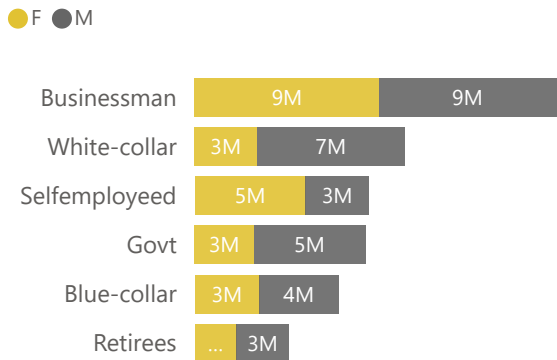
Top 10 Customer State Revenue Transaction Amount

Customer	State	Revenue	Transaction Amount
920819113	FL	81131	79463
713758758	NY	22783	17628
756658083	NY	22183	17350
717642633	NY	22024	17995
716004258	IL	21960	17634
712438308	FL	21687	16730
770977833	NM	21630	16500
713965683	NJ	21515	17258
771217758	CA	21446	16920
717663033	NY	21443	16428

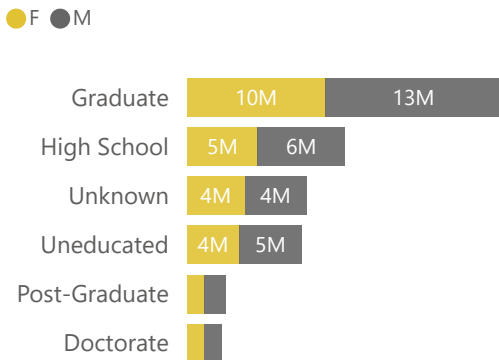
Revenue by AgeGroup



Revenue by Job



Revenue by Education



Top % State

