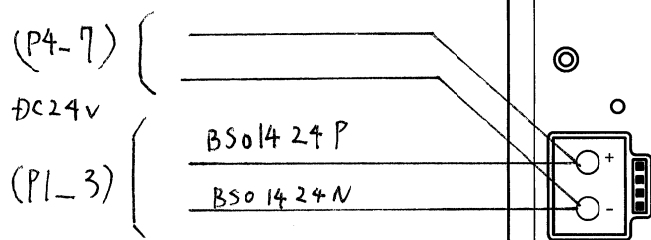
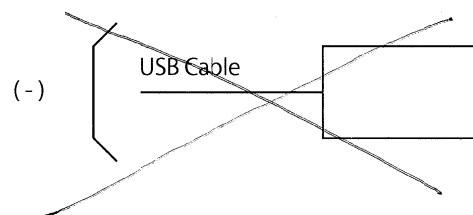
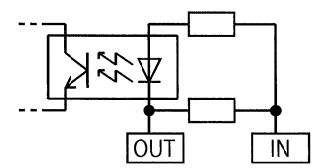
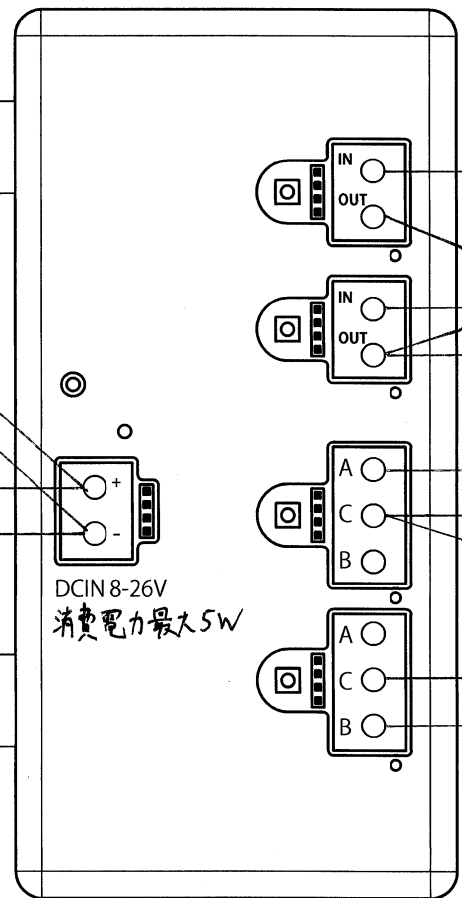
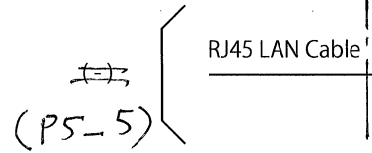


Dept.	Technical reference	Created by BTO ODA	2022/07/06	Approved by
		Document type		Document status
		Title		DWG No. BTOSE001
		Rev. 5	Date of issue	Sheet 3

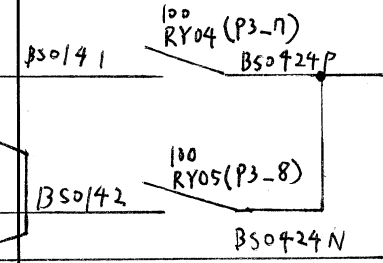
今回追加頁



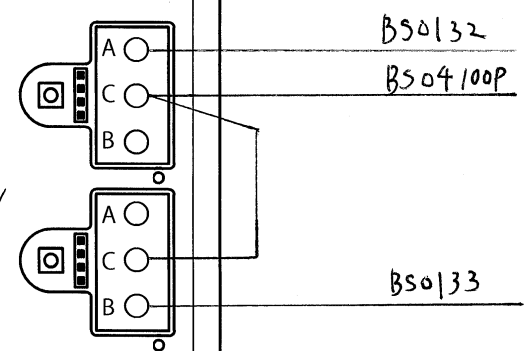
[監視室]



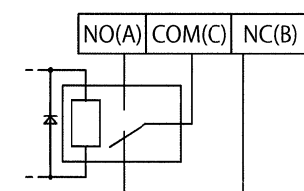
デジタル入力 IN 5-24V
入力部合成抵抗 405Ω
入力電圧24V時 60mA 1.4W
入力電圧5V時 12mA 0.06W



DC24V
(P4-2)



AC100V 50Hz
(P3-6)



デジタル出力
リレー接点
定格 DC30V 3A/AC125V 3A


Dept.	Technical reference	Created by BTO ODA 2022/07/06	Approved by
		Document type	Document status
		Title	DWG No. BTOSEQ01
		Rev. 5	Date of issue Sheet 4

今回追加頁


[監視室]

所内PC

スイッチングHUB



RJ45LAN ケーブル



(P4-2)

Dept.	Technical reference	Created by BTO ODA 2022/07/06	Approved by	
		Document type	Document status	
		Title	DWG No. BT05EQ01	
		Rev. 5	Date of issue	Sheet 5