


MAKE A CIRCUIT

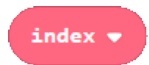
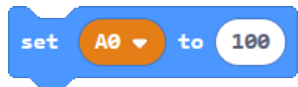
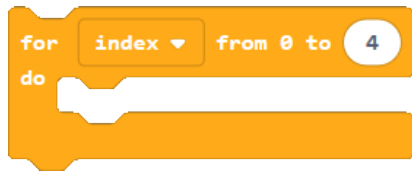


1. Put the copper tape on first.
2. Make sure there's a gap under the light sticker.

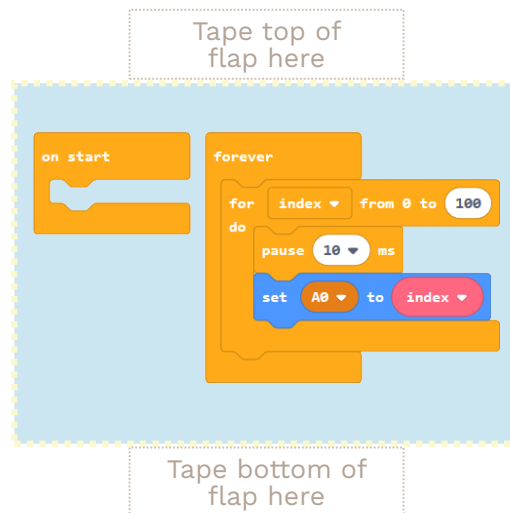
Light #0 and the light sticker should both be blinking!

TRY THIS


Use these blocks to fade the lights on and off.



Need a hint?



WHAT ELSE CAN YOU DO?



RESOURCES

Chibitronics

Makers of the Chibi Chip, Clip, and Circuit Stickers.

<https://chibitronics.com/educators/>

Microsoft MakeCode

A block and JavaScript learn-to-code editor for future computer scientists.

<https://makecode.com/>

A Thank You...

...to the GoFundMe supporters who made this workshop possible:

<http://gf.me/u/fjg7ic>



Copyright 2018 Brian Jepson. This work is licensed under a Creative Commons Attribution-ShareAlike 2.0 Generic License. <https://github.com/bjepson/tutorials>