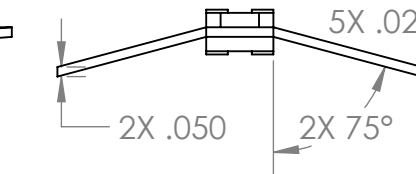
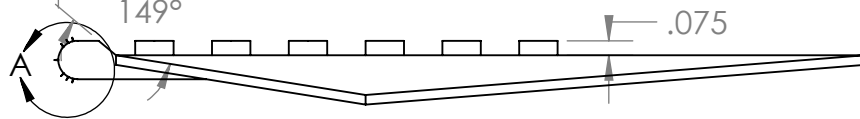
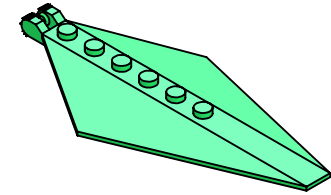
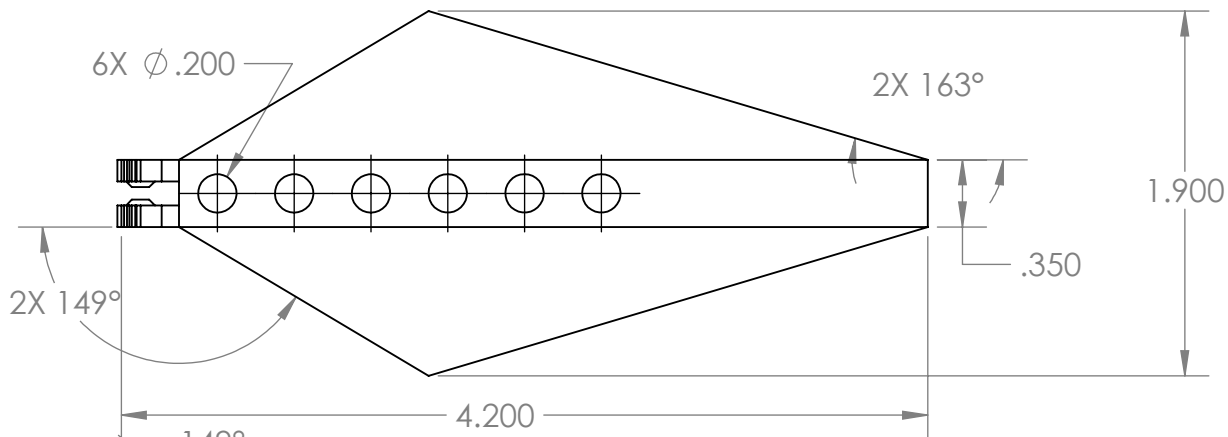
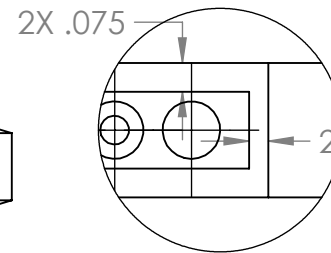


B

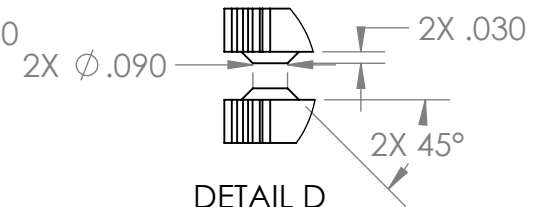
B



DETAIL A  
SCALE 6 : 1



DETAIL B  
SCALE 2 : 1



DETAIL D  
SCALE 2 : 1

A

A

PROPRIETARY AND CONFIDENTIAL  
THE INFORMATION CONTAINED IN THIS  
DRAWING IS THE SOLE PROPERTY OF  
CHAFFEY COLLEGE. ANY  
REPRODUCTION IN PART OR AS A WHOLE  
WITHOUT THE WRITTEN PERMISSION OF  
CHAFFEY COLLEGE IS PROHIBITED.

NEXT ASSY  
USED ON

APPLICATION

UNLESS OTHERWISE SPECIFIED:  
DIMENSIONS ARE IN INCHES  
TOLERANCES:  
FRACTIONAL  $\pm 1/16$   
ANGULAR: MACH  $\pm .5$  BEND  $\pm 1$   
TWO PLACE DECIMAL  $\pm .03$   
THREE PLACE DECIMAL  $\pm .010$

INTERPRET GEOMETRIC  
TOLERANCING PER: ANSI Y14.5

MATERIAL  
ABS  
FINISH  
GLOSS LIGHT GREEN

DO NOT SCALE DRAWING

	NAME	DATE
DRAWN	BJS	5/1/22
CHECKED		
ENG APPR.		
MFG APPR.		
Q.A.		
COMMENTS:		

CHAFFEY COLLEGE

TITLE:

LEAF

SIZE	DWG. NO.	REV
A	PART#10	-
SCALE: 1:2	WT:0.010	SHEET 1 OF 1