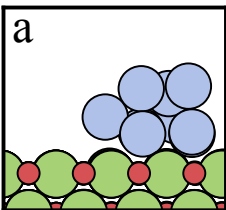
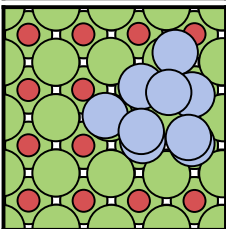
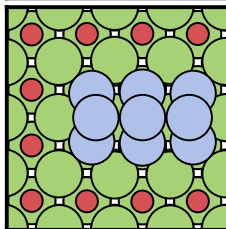
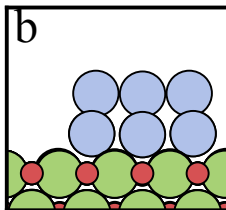
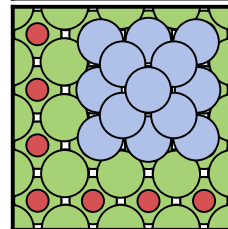
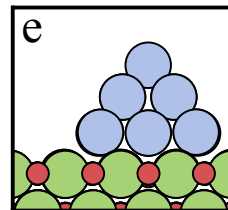
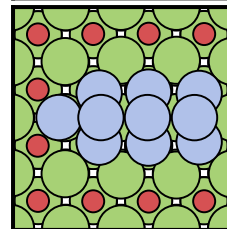
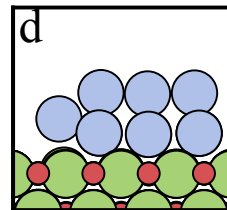
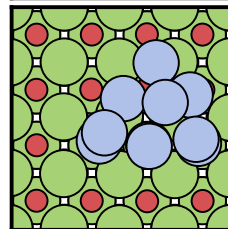
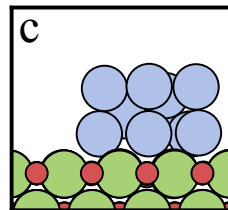


$\Delta E = 0.18 \text{ eV}$ 

..3..

Pt₉ $\Delta E = 0.32 \text{ eV}$ 

..7..

Pt₁₀ $\Delta E = 0.52 \text{ eV}$ 

..5..

Pt₁₃