

Conor McCoy
CS3041
17 April 2025

After Class 10:

Activity 1 - Hi-Fi prototype progress:

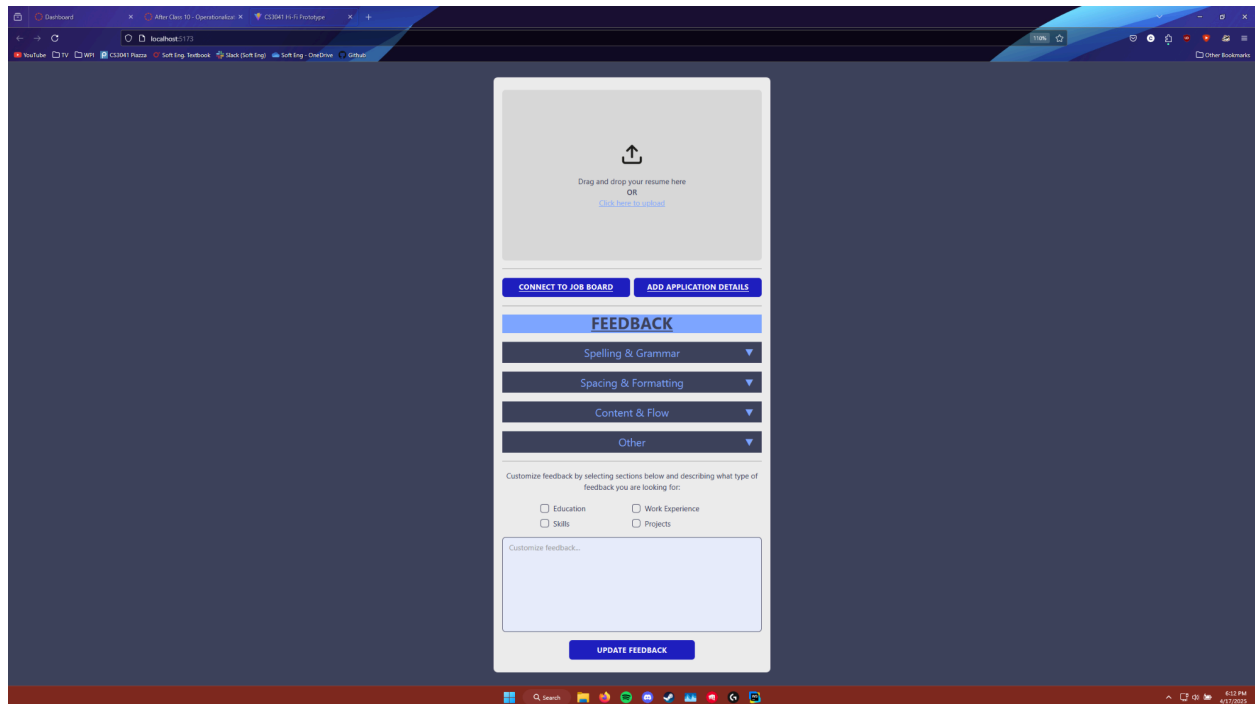
Github repo: <https://github.com/Conor-McCoy/CS3041Project/tree/AfterClass10Proto>

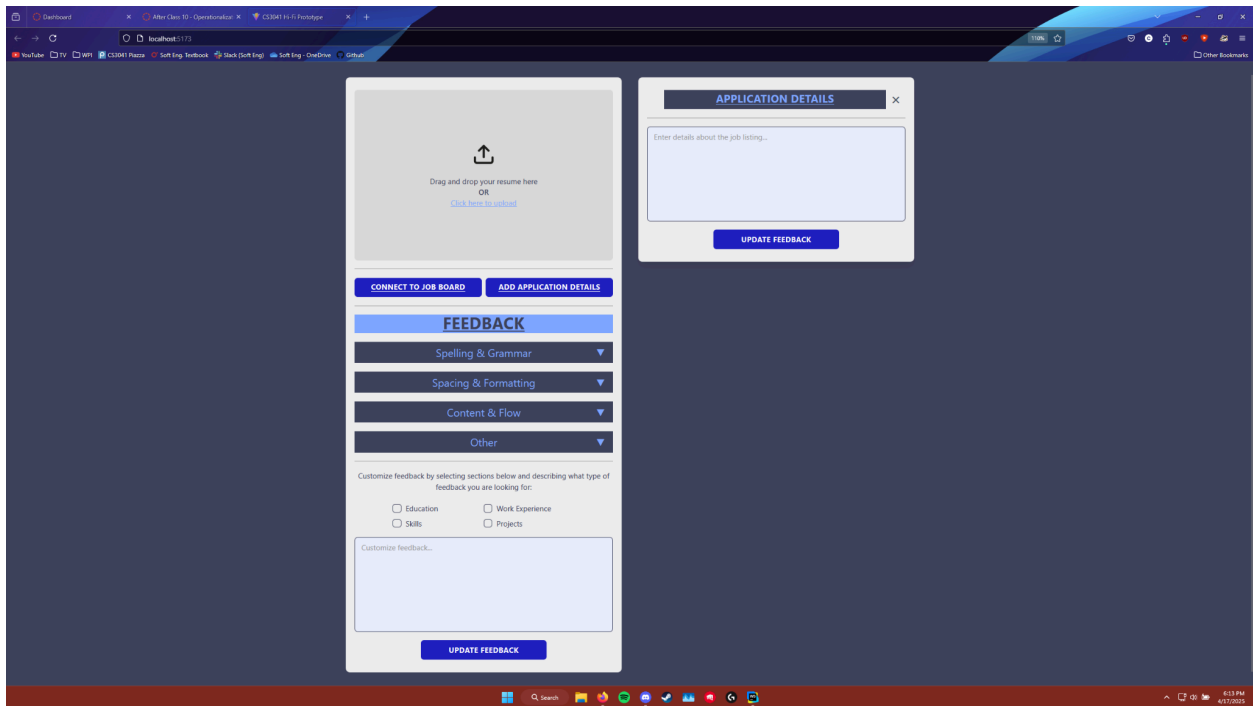
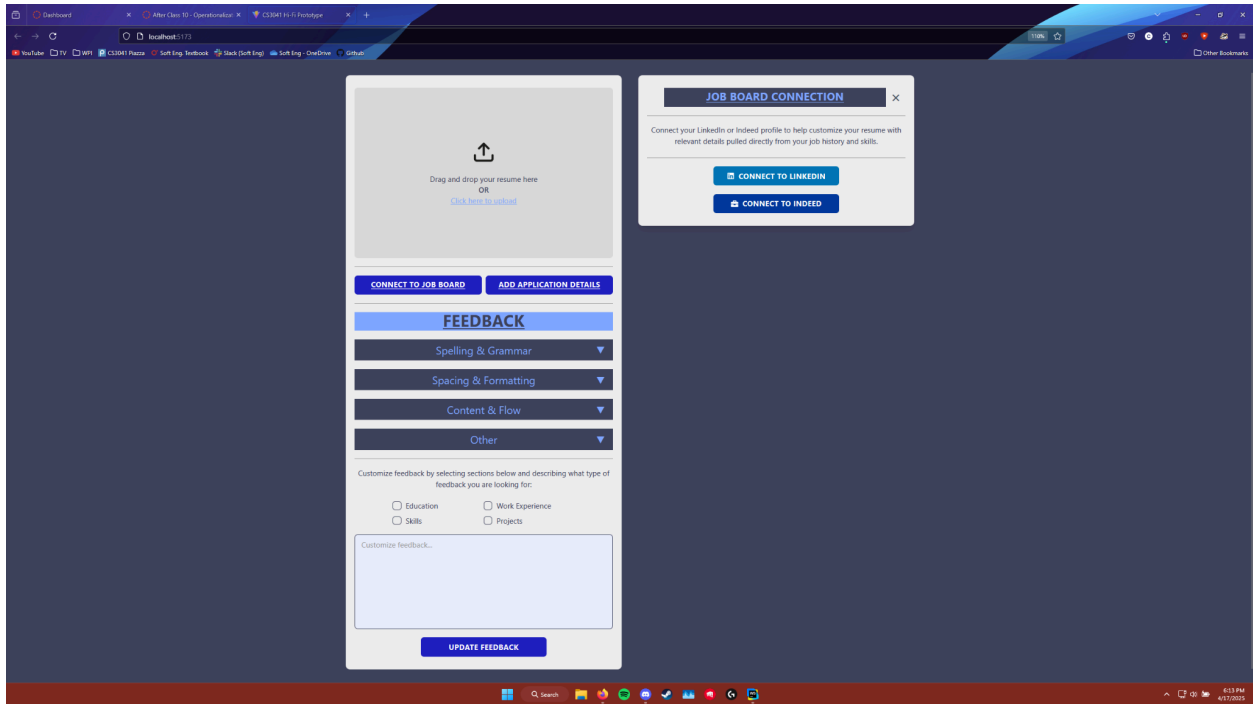
Progress:

- Changed color palette
- Added pages for connecting to job board & adding application details
- Made update feedback button clear the text in the box above
- Implement changes from lo-fi after class 9 (file information, ability to remove, upload button so they can confirm its correct file before uploaded)

To-do:

- Remove the section at the bottom with checkboxes & text box and make it another clickable button like connect to job board & add application details.
- Make the sidebar able to handle multiple of these pages, when all 3 (job board, customize feedback, application details) on screen, height should be the same as the main section.
- Reorganize layout for desktop website?





Activity 2 - Operationalized Measurements w.r.t. UX Laws:

- Postel's law:
 - Allow users to enter application details as a copy/paste without limiting them (as seen in the 3rd screenshot above).

- Instead of entering a link to the application, allows for scenarios where the website is protected against viewing without an account (what the program could see), as well as when the application details appear in a pop-up window without changing the link.
 - Will reduce amount of scenarios that result in error

Activity 3 - One unit of iteration:

- Changed color palette
- Added linkedin and indeed styling to buttons
- Rounded some buttons to give softer feel to website

The image shows a wireframe of a resume-building application interface. The interface is divided into two main columns.

Left Column:

- Resume Upload:** A section with a large upward arrow icon and the text "Drag and drop your resume here OR [Click here to upload](#)". Below this are links for "file: filename.pdf", "Previous File", and "Recent File". A prominent blue button labeled "UPLOAD RESUME" is present.
- Connect to Job Board:** Two blue buttons labeled "CONNECT TO JOB BOARD" and "ADD APPLICATION DETAILS".
- Feedback Section:** A blue header "FEEDBACK" followed by four dropdown menus: "Spelling & Grammar", "Spacing & Formatting", "Content & Flow", and "Other".
- Customize Feedback:** A section with the text "Customize feedback by selecting sections below and describing what type of feedback you are looking for:". It includes checkboxes for "Education", "Skills", "Work Experience", and "Projects". A blue button labeled "UPDATE FEEDBACK" is at the bottom.

Right Column:

- Connect to Job Board:** A blue header "CONNECT TO JOB BOARD" followed by the text "Help us customize your resume by connecting to your profile on a job board!". Below are two blue buttons: "Connect to LinkedIn" and "Connect to Indeed".
- Application Details:** A blue header "APPLICATION DETAILS" followed by the text "Enter the details of the job application below to get specific feedback for tailoring your resume to the job posting:". Below this is a large text input area and a blue button labeled "UPDATE FEEDBACK".