

South Australian
Crime Statistics



Select Offence Type

CAUSED INJURY

FRAUD

HOMICIDE

OTHER (PERSON)

PROPERTY DAMAGE

ROBBERY

SERIOUS CRIMIN...

THEFT

Select Suburb

All

Filter by Year

Year

2010

2023

Total Offence Counts

2029.80K

Person

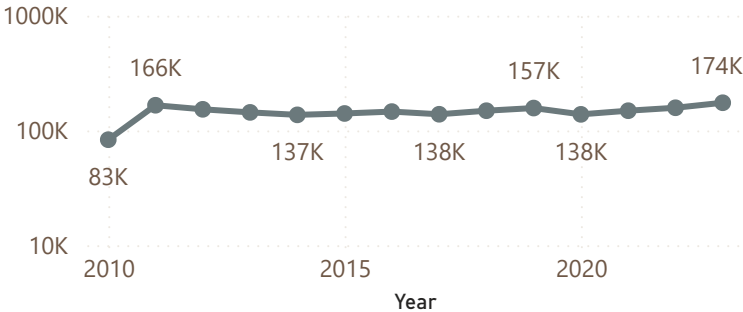
419.42K

Property

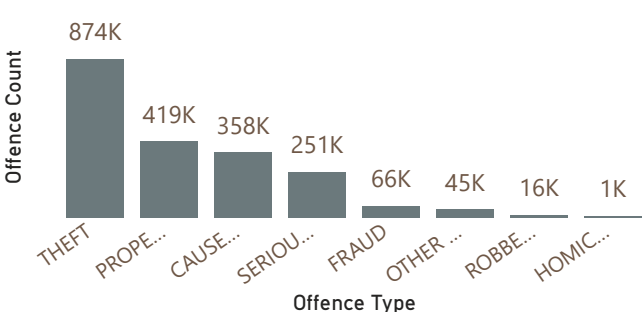
1610.38K



Offence count over the years



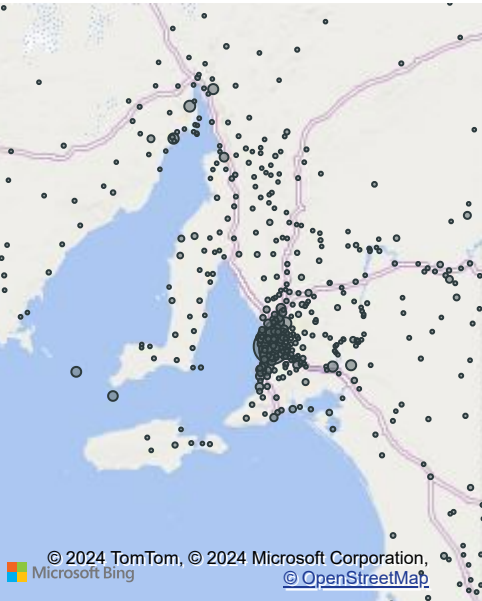
Offence Type Counts



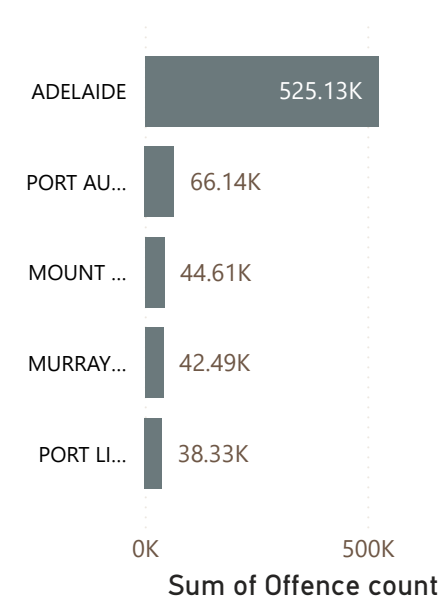
Top 3 Offence Type

- THEFT
874416
- PROPERTY DAMAGE
419229
- CAUSED INJURY
358172

Offences in areas



Top 5 Areas with Offence counts



Offence Subtype Details

Offence Sub Type	Suburb	Offence Type	Sum of Offence count
Other theft	ADELAIDE	THEFT	127032
Theft from shop	ADELAIDE	THEFT	83454
Other property damage and environmental	ADELAIDE	PROPERTY DAMAGE	66036
Assault Common	ADELAIDE	CAUSED INJURY	55848
Serious Assault (non-injury)	ADELAIDE	CAUSED INJURY	32616
Theft from motor vehicle	ADELAIDE	THEFT	26934
Obtain benefit by deception	ADELAIDE	FRAUD	19464
Other property damage and environmental	PORT AUGUSTA	PROPERTY DAMAGE	18759
Receive or handle proceeds of crime	ADELAIDE	THEFT	16236
SCT - Non Residence	ADELAIDE	SERIOUS CRIMINAL TRESPASS	14472
Serious Assault (injury)	ADELAIDE	CAUSED INJURY	14058
Theft/Illegal Use of MV	ADELAIDE	THEFT	10302
Total			2029795