
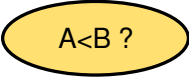









		R G B Fill Color
Action Leaf		154 211 243
Condition Leaf		255 224 113
Sequence		255 224 113
Parallel		255 100 200
Selector		164 218 119
Decorator		204 204 204
Root Node		255 255 255
Continuation Node (for large BT diagrams)		255 100 50
Recovery Node (Hu et al. 2016)		110 20 25