

# Split

## User Documentation

### Champagne Papi's

Kevin Huang, Jesse Cheun, Ephraim Chu, Blase Maglaya

## Overview

Split is a web application used to manage and distribute bills among bill members. Split easily allows user to create a bill and split the amount evenly or to user preference. Bill members then can pay the bill through the Split web application with a Venmo payment account.

## Installation

The web server can be run on Windows, Mac OS X, and Unix systems. The required tools to set up the server are:

- node.js
- mongodb
- npm (node package manager)
- bower

(1) Run **npm install** and **bower install** in the server root directory to install the required front and backend package.

(2) To start the server run the command **npm start** or **node server.js**

(3) Access the the web application in any browser with **http://localhost:8080**


## Features

- Login/Logout/Signup
- Dashboard/Profile
- Friends List
- Create Bills
- Delete Bills/Edit Bills
- Pay Bills/Venmo Integration

## User Guide

### 1. Create an account

[Split Home](#) [Profile](#) [Create Bill](#)



# Signup

First Name

Last Name

E-mail


Username

Password

Already have an account? [Login](#)

### 2. Login with username and password and add Venmo account

[Split Home](#) [Profile](#) [Create Bill](#)



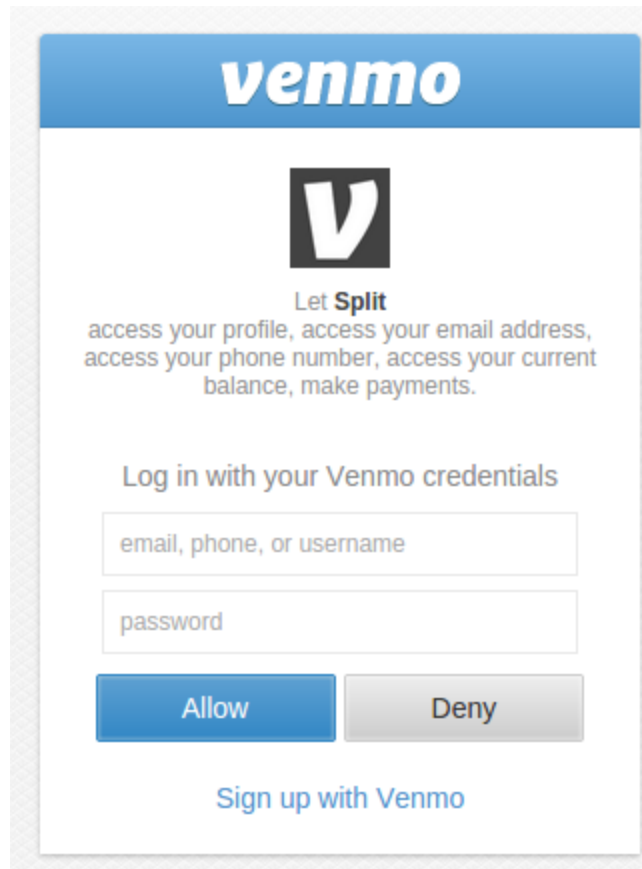
# Login

Email

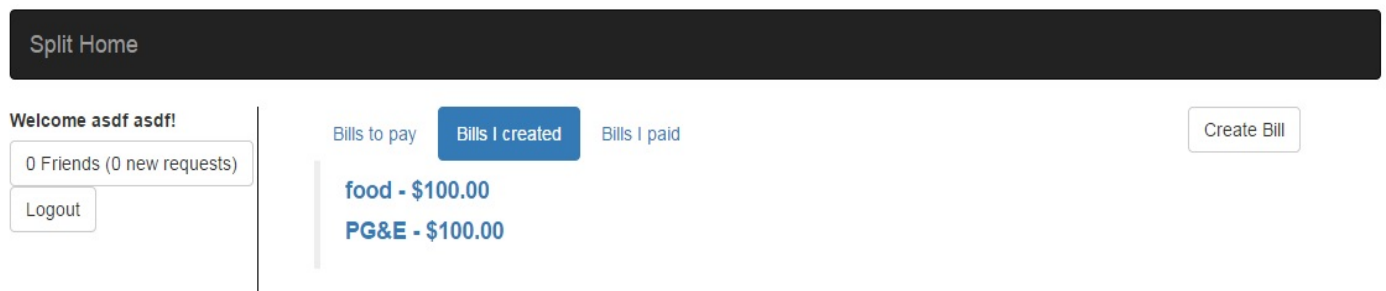
Password

Need an account? [Signup](#)

Or go [home](#).




### 3. Profile Page



### 4. Add Friend

a. Click on Friends button



b. Input friend username and click add

## add a friend

c. Accept friend by clicking the accept button next to their username

## friend requests

khaung

5. Create a bill by clicking the Create Bill button and fill out the form with bill information. You can pick to have an even split or a custom split.

## Create Bill

### Subject/Description

### Amount

### People to charge

6. To view bills you created click on the Bills I Created button and select a bill to view more information. You can delete or edit a bill that you created.

### Bills I Created

**Amount:** \$20.00  
**Creator:** asdf  
**Debtors:**  
sadf dfsa - \$10.00 [UNPAID]

Delete BillEdit BillOK

7. To pay a bill click on Bills to Pay button, select bill you want to pay, and click Pay Bill

### Pay Bill

**Amount:** \$30.00  
**Creator:** khaung  
**Debtors:**  
Ephriam Chu - \$15.00 [UNPAID]  
Jesse Cheun - \$15.00 [UNPAID]

Pay BillCancel

8. To view all bills you have paid click the Bills I Paid button and select a bill for more information.

Paid

Amount: \$30.00

Creator: khaung

Debtors:

Ephriam Chu - \$15.00 [PAID]

Jesse Cheun - \$15.00 [UNPAID]

OK