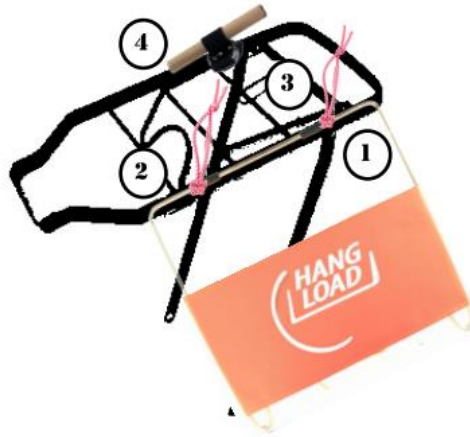


**HANG
LOAD**

WHERE TO FIX THE HANGLOAD ON YOUR BIKE





- Toggle can be attached on both sides of your carrier depending on the size of the handle of your bag
- Hangload can be attached on both sides
- Sustain the maximum load of your carrier.

More video instruction on www.hangload.com

THE NEW WAY TO LOAD YOUR BIKE

**HANG
LOAD**

HOW TO TIE THE KNOT TO ATTACH THE PANEL






- Bind the panel on the side of the carrier
- Pull knot tight
- Alternatively use the 4 cable ties provided on each side of the rubber

More video instruction on www.hangload.com

THE NEW WAY TO LOAD YOUR BIKE

HOW TO ATTACH THE TOGGLE



- Unique robust design
- Hang bag on toggle to rest on angled panel
- For bag handles with a max. length of 17 cm

More video instruction on www.hangload.com

THE NEW WAY TO LOAD YOUR BIKE