



CARD TRANSACTIONS PER MERCHANT FOR THE MONTHS OF AUGUST & SEPTEMBER

Period

- ☐ 2022
 - ☐ January
 - ☐ February
 - ☐ March
 - ☐ April
 - ☐ May
 - ☐ June
 - ☐ July
 - ☐ August
 - ☐ September
 - ☐ October
 - ☐ November

Transaction Status

- ☐ CANCELLED
- ☐ FAILED
- ☐ INSERTED
- ☐ SUCCESS

Merchants

- ☐ CAPITAL_MARKET
- ☐ DUSUPAY
- ☐ TUMIA_APP
- ☐ WINOPAY

Transaction Currency

- ☐ AED
- ☐ EUR
- ☐ GBP
- ☐ UGX
- ☐ USD

Total Value Moved

293,502

Total Transaction Amount

31,582,048

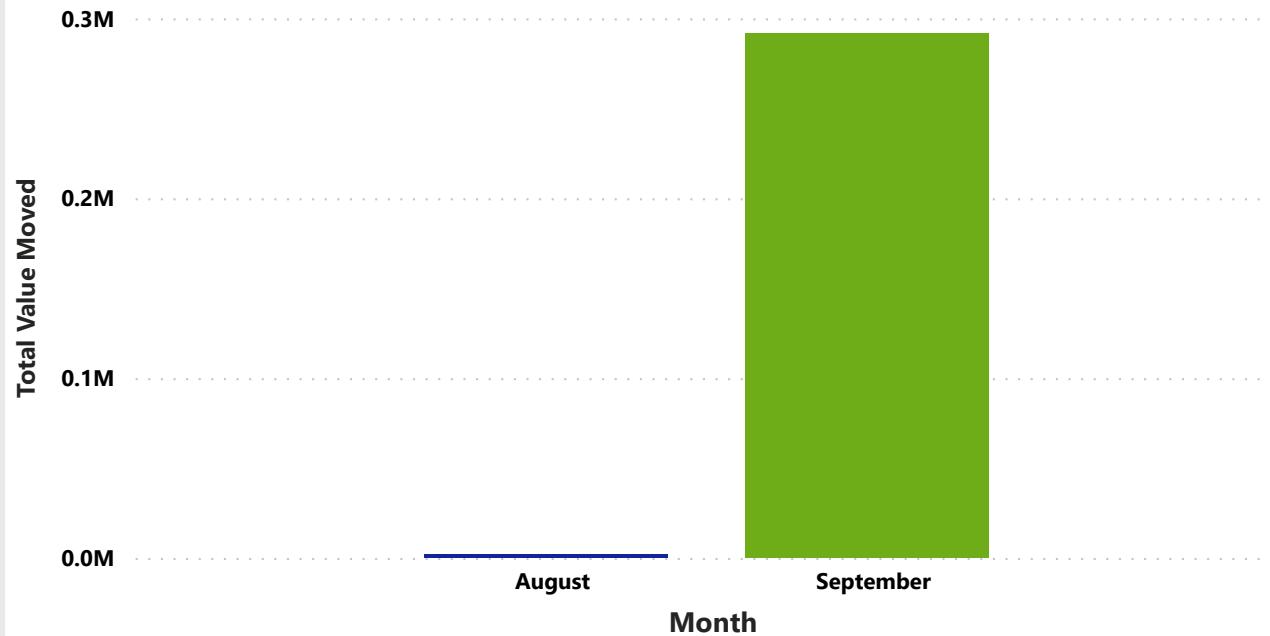
Transaction Count

634

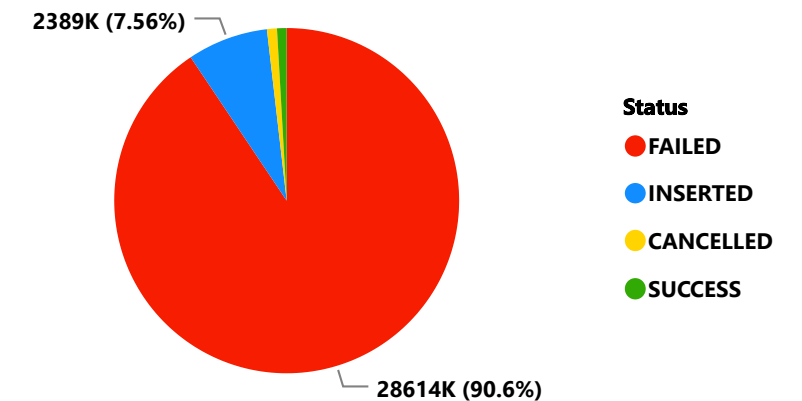
Total Charges

9,627

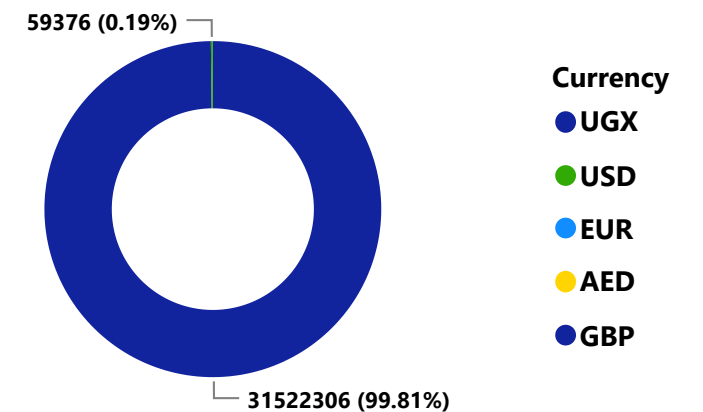
Performance of Total Value Moved by Month



Performance by Status



Performance by Currency



Performance by Merchants

