

↑

Containers > xenodochial_turing > Stats

↻

P

» Container sta

🔔

🔗(https://docs.portainer.io/lts/u

👤 admin

▼

🏠

🚢

📁

📝

📁

🔗

📁

☰

🔗

📁

🔒

📁

👤

📁

🔗

📁

🔔

⚙️

📘

About statistics

This view displays real-time statistics about the container **xenodochial_turing** as well as a list of the running processes inside this container.

Refresh rate

1s

↕

📊

Memory usage

200 MB

180 MB

160 MB

140 MB

120 MB

100 MB

80 MB

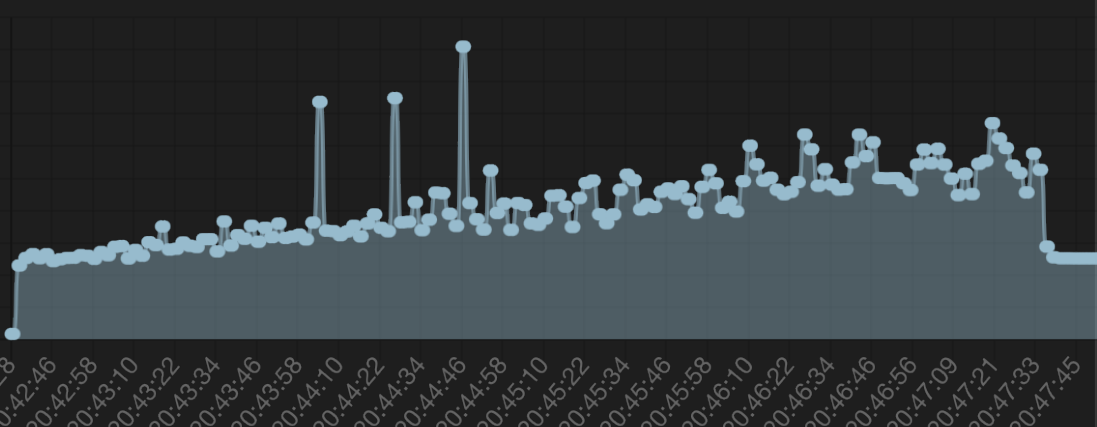
60 MB

40 MB

20 MB

0.0B

Memory



20:42:28

20:42:46

20:42:58

20:43:10

20:43:22

20:43:34

20:43:46

20:43:58

20:44:10

20:44:22

20:44:34

20:44:46

20:44:58

20:45:10

20:45:22

20:45:34

20:45:46

20:45:58

20:46:10

20:46:22

20:46:34

20:46:46

20:46:58

20:47:09

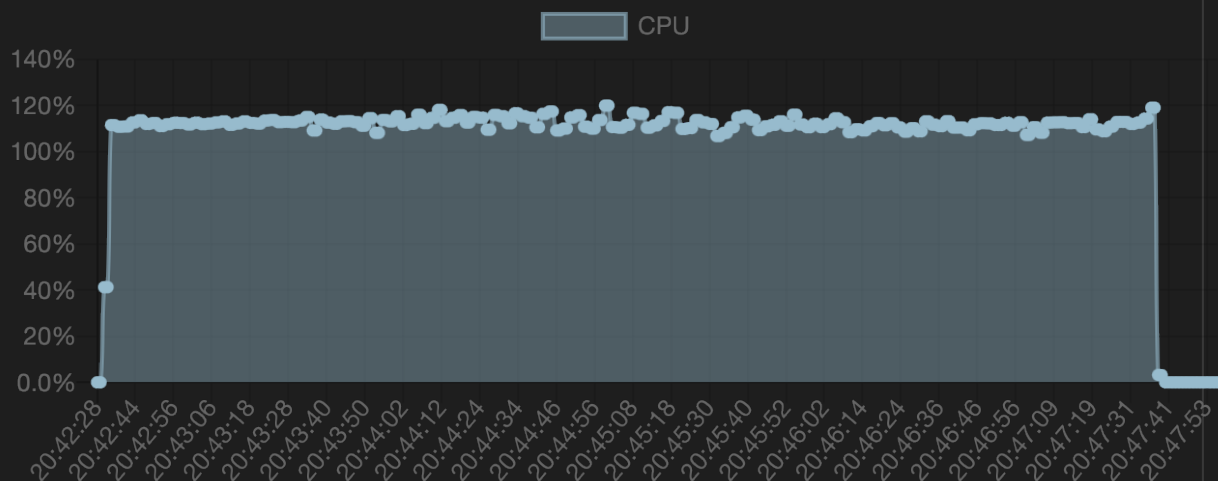
20:47:21

20:47:33

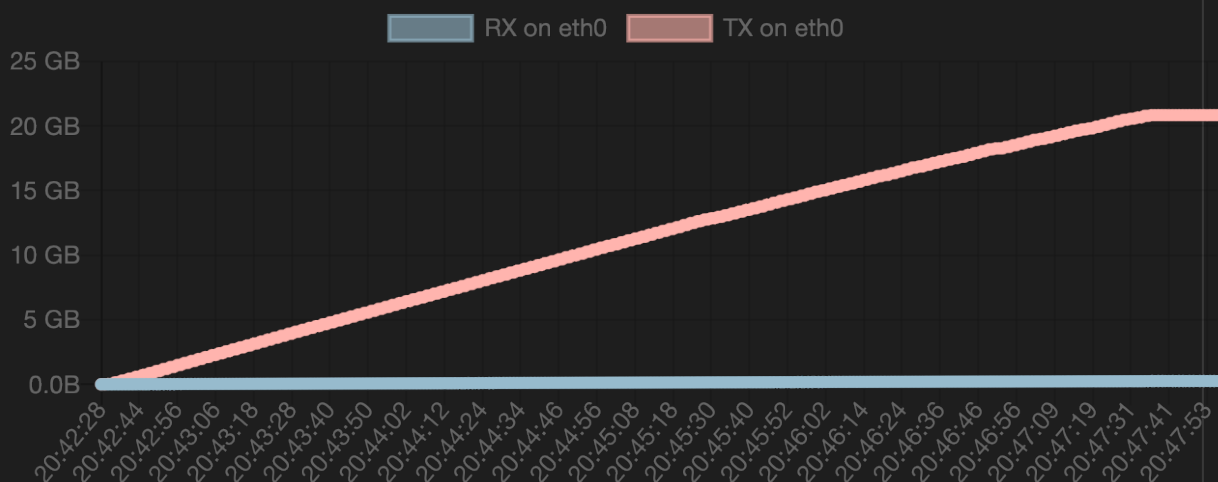
20:47:45

📊

CPU usage



Network usage (aggregate)



I/O usage (aggregate)

