



ECOLE MAROCAINE DES
SCIENCES DE L'INGENIEUR
Membre de
HONORIS UNITED UNIVERSITIES

- **Compte rendu : Atelier 4**
- **Module:** Développement multiplateforme
- **Réalisé par:** Bouslim Saloua
- **Classe:** 5MG G7
- **Date:** 29/11/2024

capture 1

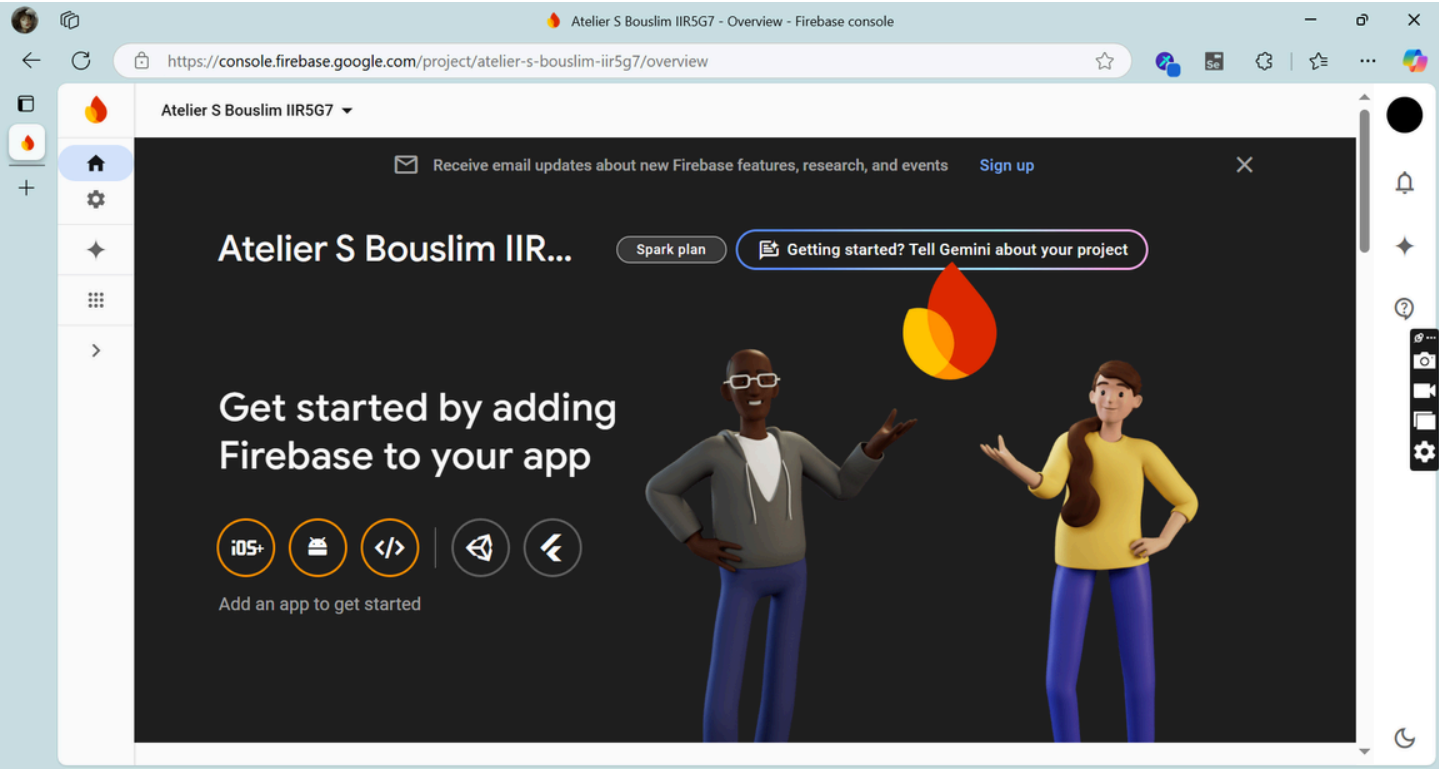


Atelier S Bouslim IIR5G7

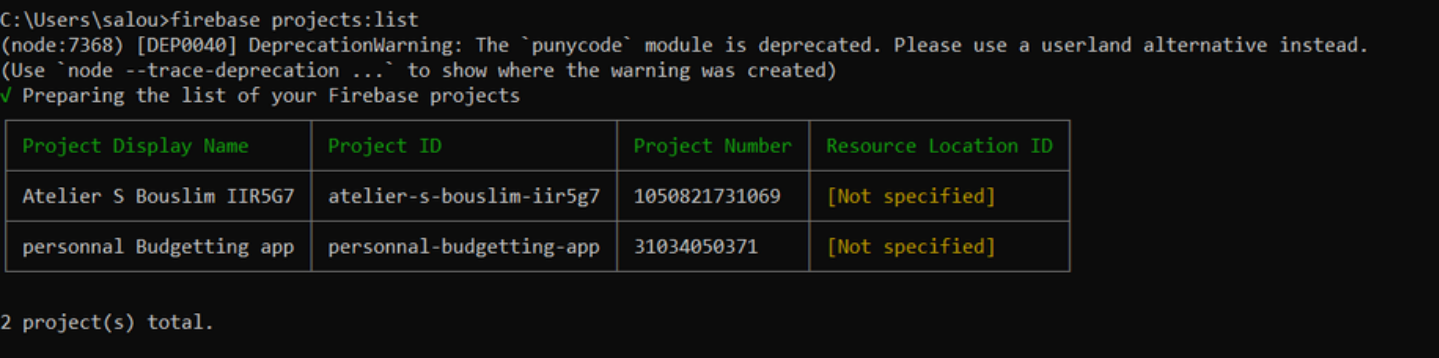
✓ Your Firebase project is ready

Continue

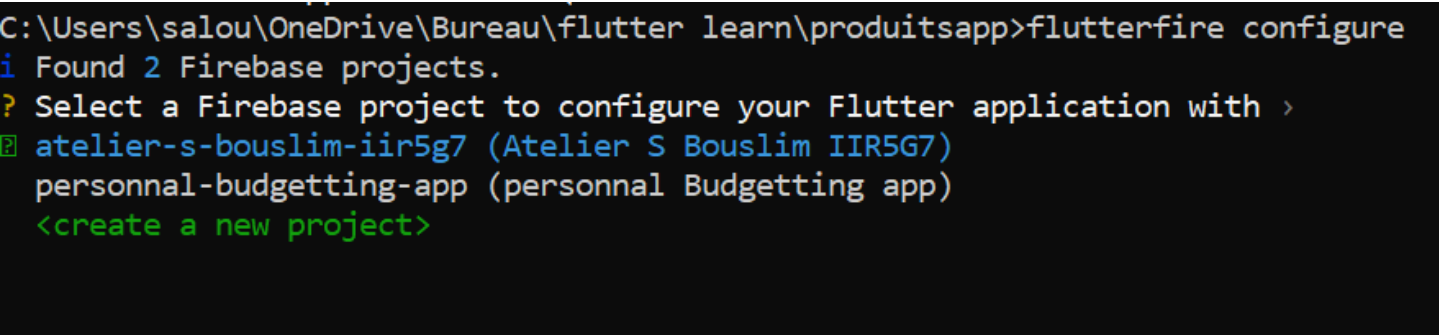
capture 2



capture 3



capture 4 :



capture 5

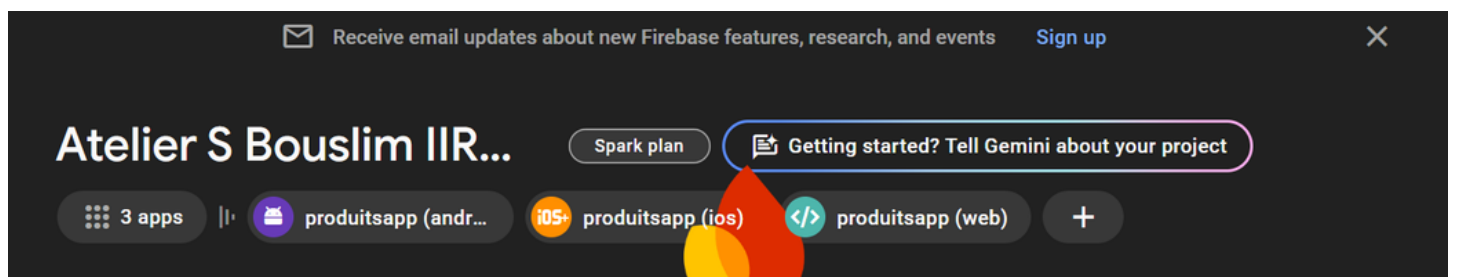
```
C:\Users\sadou\OneDrive\Bureau\flutter learn\produitsapp>flutterfire configure
i Found 2 Firebase projects.
? Select a Firebase project to configure your Flutter application with · atelier-s-t
ouslim-iir5g7 (Atelier S Bouslim IIR5G7)
? Which platforms should your configuration support (use arrow keys & space to select)? >
? android
? ios
? macos
? web
? windows
```

capture 6

```
C:\Users\sadou\OneDrive\Bureau\flutter learn\produitsapp>flutterfire configure
Firebase configuration file lib\firebase_options.dart generated successfully with the
following Firebase apps:t to configure your Flutter application with · atelier-s-t
ouslim-iir5g7 (Atelier S Bouslim IIR5G7)
Platform  Firebase App Idyour configuration support (use arrow keys & space to select)
web       1:1050821731069:web:5f95fceb70c8ed7bfff1494(use arrow keys & space to select)
android   1:1050821731069:android:8f31db69cb61b39aff1494
ios       1:1050821731069:ios:79d0b480fb6d7543ff1494you want to use for this configuration
macos     1:1050821731069:ios:79d0b480fb6d7543ff1494
windows   1:1050821731069:web:d1f1b1516f4526d7ff1494

Learn more about using this file and next steps from the documentation:
> https://firebase.google.com/docs/flutter/setup
```

capture 7



capture 8

