

Smith Manufacturing Customer Data

Customer Name

All

Product's Ordered

☒

AXT

☒

LMA

☒

POF

☒


TCV

☒

UTC

To Production Data

To Order Data



Customer Order Data

Company Name	Items Ordered	Items Delivered	Latest Order Date
CH United	15980	15975	Saturday, June 25, 2022
A.G. Inc.	20067	19894	Sunday, June 26, 2022
Migan Corporation	16968	16955	Sunday, June 26, 2022
UHC Manufacturing Inc.	14770	14566	Sunday, June 26, 2022
Pulse Corp.	20439	20437	Monday, June 27, 2022
3Com inc	13382	13649	Tuesday, June 28, 2022
ABMF Industries	18231	17980	Tuesday, June 28, 2022
Ace Department	17941	17953	Tuesday, June 28, 2022
NC Systems Incorporated	20217	20155	Tuesday, June 28, 2022
3G Company	18177	18124	Wednesday, June 29, 2022
DHC Inc.	25787	25741	Wednesday, June 29, 2022
Beat Coors Company	21487	21711	Thursday, June 30, 2022
Cass, Inc.	19793	19775	Thursday, June 30, 2022
Laboratories United	22335	22234	Thursday, June 30, 2022
Fitch Co.	17579	17099	Friday, July 01, 2022

Company Name

Region

City

Production Date

1/1/2022

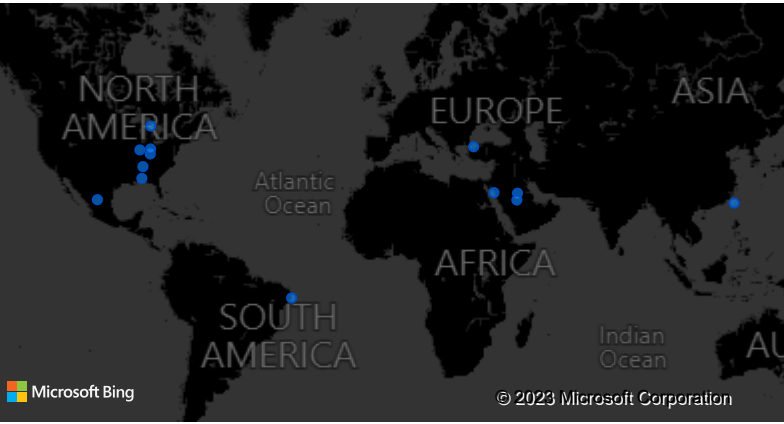


7/1/2022



Number of Orders

Company	Orders	Different Products Ordered
3Com inc	30	5
3G Company	37	5
A.G. Inc.	36	5
ABMF Industries	37	5
Ace Department	38	5
Beat Coors Company	46	5
Total	559	5



Company

Phone Number

Zip

Town

3Com inc	5627052668	54087	St. Joseph
3G Company	4187724684	29262	Arizona
A.G. Inc.	8186515829	36722	Osborn
ABMF Industries	7887223724	52865	Maryville
Ace Department	9448388107	27444	Washington

Smith Manufacturing Production Data

Average Error in
Quantity
Produced

Average Days to
Complete Order

Production Date

4/8/2022



7/1/2022



Color Key


Overproduced

Within target

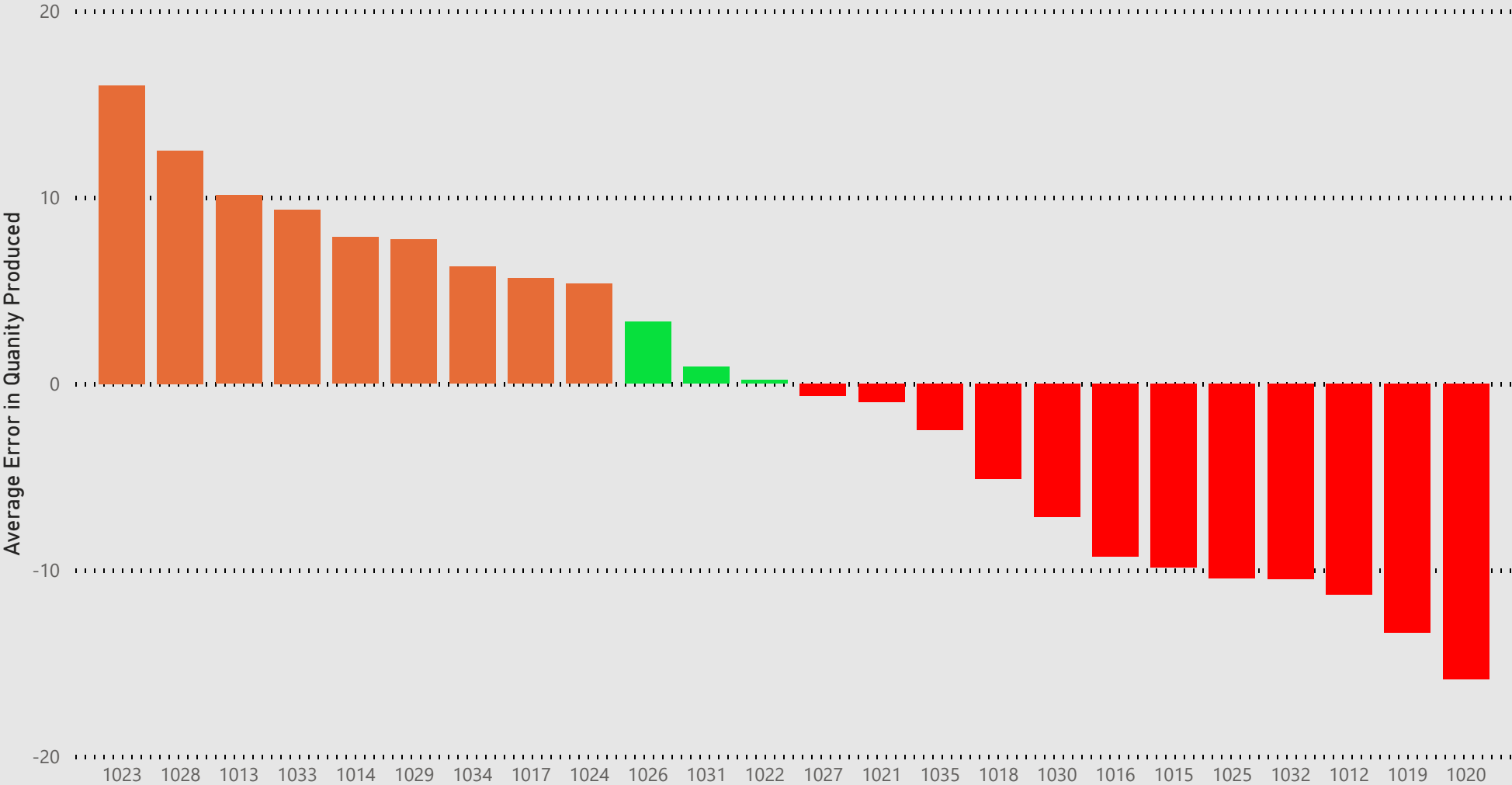
Underproduced

To Customer Data

To Order Data



Average Error in Quantity Produced by Resource ID



Resource ID

Production Line

Auto vs Manual

Smith Manufacturing Order Data

Product Name

All

Order Number


All

Production Date

1/1/20226/15/2022

To Production Data

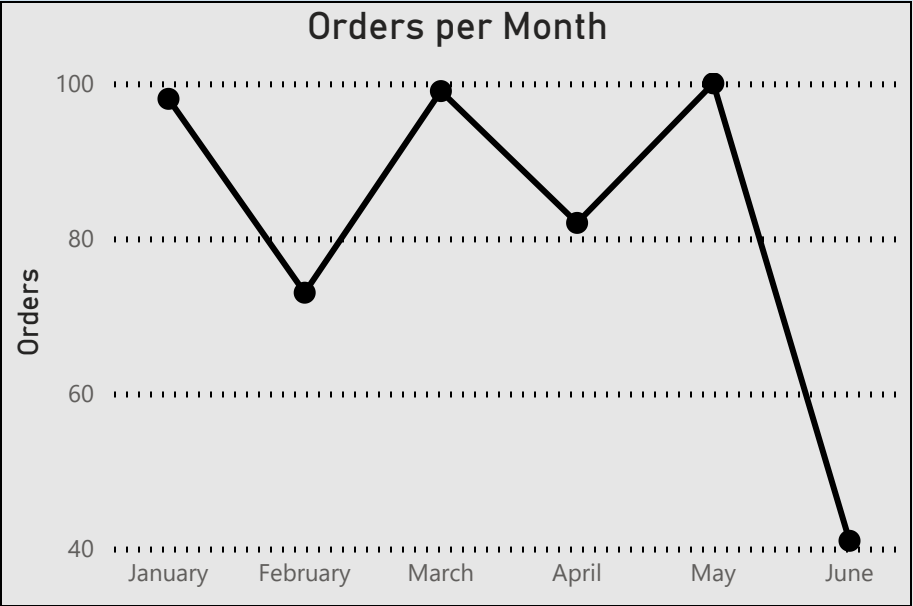
To Customer Data



Product Order Data					
Resource ID	Product Name	Product Size	Sqr Feet	Total Ordered	Total Filled
1012	AXT	1.00	259	255	
1013	AXT	1.00	2698	2776	
1014	AXT	1.00	4417	4336	
1015	AXT	1.00	3535	3401	
1016	AXT	1.00	4514	4534	
1017	AXT	1.00	1735	1698	
1018	AXT	1.00	1720	1651	
1019	AXT	1.00	1475	1467	
1020	AXT	1.00	2644	2684	
1021	AXT	1.00	2498	2393	
1022	AXT	1.00	2400	2479	
1023	AXT	1.00	1885	1830	
1024	AXT	1.00	3051	3038	
1025	AXT	1.00	4323	4428	
1026	AXT	1.00	2616	2661	
1027	AXT	1.00	2765	2802	
1028	AXT	1.00	2391	2316	
1029	AXT	1.00	1236	1308	
1031	AXT	1.00	947	967	
1032	AXT	1.00	1789	1699	
Total			249465	248519	

Number of Orders	
Product Name	Orders
AXT	97
LMA	101
POF	95
TCV	96
UTC	104
Total	493

Steel needed for Orders	
Gauge	Amount of Steel by Sqr Feet
12	58,362.50
11	95,046.46
10	68,409.76
7	78,174.25
Total	304,846.23



Resource ID

Production Line

Auto vs Manual