

## ICS4104:Distributed Systems

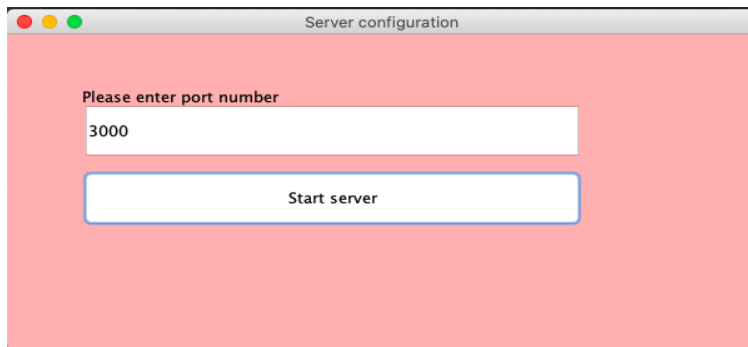
### Assignment:Interprocess Communications in Distributed Environment

Gloria Muthumbi - 110596

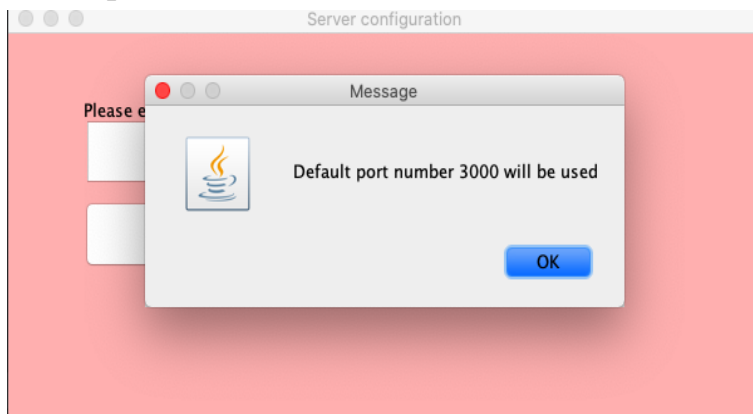
Bradley Juma - 105250

#### STEPS TO RUN THE PROJECT

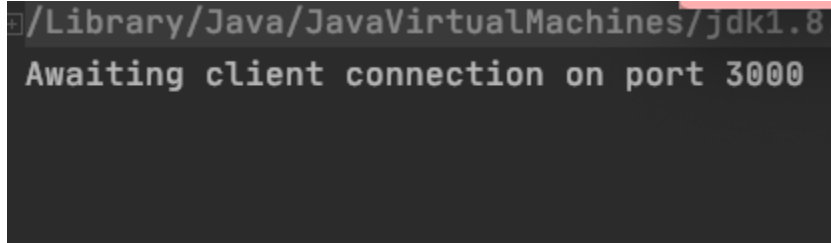
1. Start the server by running the class Server UI. The default port is 3000 but you can provide any port number.Incase port number is left null,the default one will be used.



Incase port number is left null



Upon successful starting of the server the following message will be displayed.

A screenshot of a terminal window with a dark background. The text is displayed in a light gray font. The first line shows a partial path: `/Library/Java/JavaVirtualMachines/jdk1.8.`. The second line displays the message `Awaiting client connection on port 3000`.

```
/Library/Java/JavaVirtualMachines/jdk1.8.  
Awaiting client connection on port 3000
```

2. Start the Client GUI by running class ClientGui and the server will responded by asking a series of questions based on the guidelines provided.