

BANK LOAN REPORT | SUMMARY

Summary

Overview

Details

State

All

Grade

All

Purpose

All

Total Loan Applications

38.6K

MTD

4.3K

MoM

6.9%

Total Funded Amount

\$435.8M

MTD

\$54.0M

MoM

13.0%

Total Amount Received

\$473.1M

MTD

\$58.1M

MoM

15.8%

Average Interest Rate

12.05%

MTD

12.36%

MoM

3.47%

Average DTI Ratio

13.33%

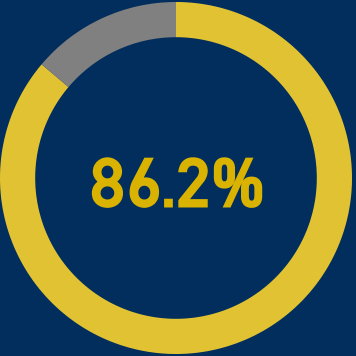
MTD

13.67%

MoM

2.73%

GOOD LOAN ISSUED



Good Loan Applications

33.2K

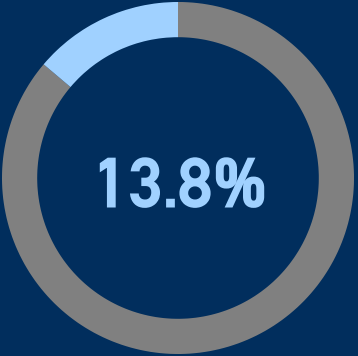
Good Loan Funded Amount

\$370.2M

Good Loan Total Received

\$435.8M

BAD LOAN ISSUED



Bad Loan Applications

5.3K

Bad Loan Funded Amount

\$65.5M

Bad Loan Total Received

\$37.3M

LOAN STATUS

Loan Status	Total Loan Applications	Total Amount Received	Total Funded Amount	MTD Total Funded Amount	MTD Total Amount Received	Average Interest Rate	Average DTI
Current	1098.0	\$24,199,914	\$18,866,500.00	\$3,946,625	\$4,934,318	15.10%	14.72%
Charged Off	5333.0	\$37,284,763	\$65,532,225.00	\$8,732,775	\$5,324,211	13.88%	14.00%
Fully Paid	32145.0	\$411,586,256	\$351,358,350.00	\$41,302,025	\$47,815,851	11.64%	13.17%
Grand Total	38576.0	\$473,070,933	\$435,757,075.00	\$53,981,425	\$58,074,380	12.05%	13.33%

BANK LOAN REPORT | OVERVIEW

Summary

Overview

Details

Total Loan Applicati... ▾

State

All ▾

Grade

All ▾

Good vs Bad Loan

All ▾

Total Loan Applications

38.6K

MTD

4.3K

MoM

6.9%

Total Funded Amount

\$435.8M

MTD

\$54.0M

MoM

13.0%

Total Amount Received

\$473.1M

MTD

\$58.1M

MoM

15.8%

Average Interest Rate

12.05%

MTD

12.36%

MoM

3.47%

Average DTI Ratio

13.33%

MTD

13.67%

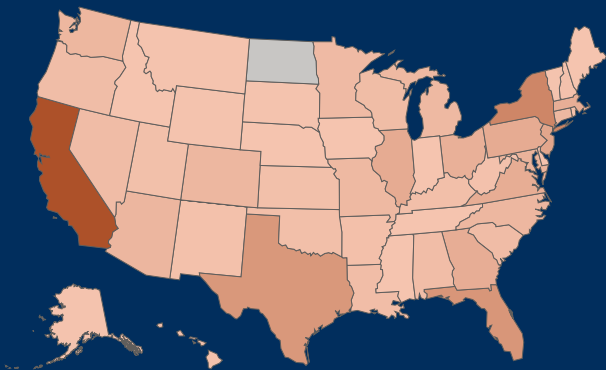
MoM

2.73%

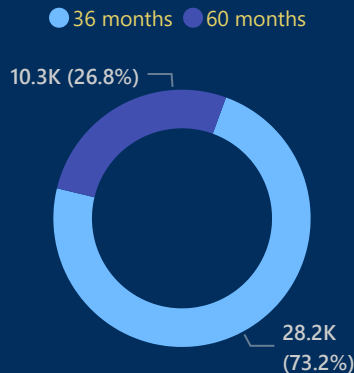
Total Loan Applications by Month



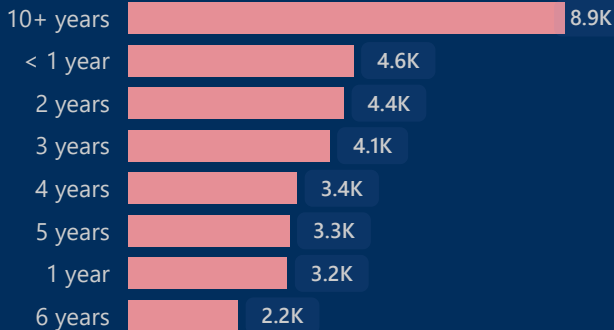
Total Loan Applications by State



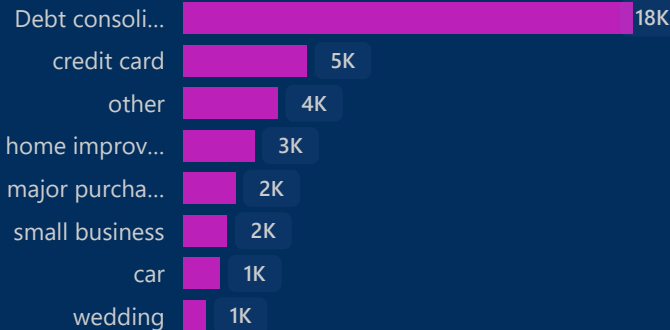
Total Loan Applications by Term



Total Loan Applications by Employment Length



Total Loan Applications by Loan Purpose



Total Loan Applications by Home Ownership



BANK LOAN REPORT | DETAILS

Summary

Overview

Details

State

All

Grade

All

Good vs Bad Loan

All

Total Loan Applications

38.6K

MTD

4.3K

MoM

6.9%

Total Funded Amount

\$435.8M

MTD

\$54.0M

MoM

13.0%

Total Amount Received

\$473.1M

MTD

\$58.1M

MoM

15.8%

Average Interest Rate

12.05%

MTD

12.36%

MoM

3.47%

Average DTI Ratio

13.33%

MTD

13.67%

MoM

2.73%

ID	Purpose	Home Ownership	Grade	Sub Grade	Issue Date	Funded Amount	Interest Rate	Installment Amount	Amount Received
54734	Debt consolidation	RENT	B	B4	09 August 2021	\$25,000.00	0.12	\$829.10	\$29,330
55742	credit card	RENT	B	B5	08 May 2021	\$7,000.00	0.11	\$228.22	\$8,216
57245	Debt consolidation	OWN	C	C2	10 March 2021	\$1,200.00	0.13	\$40.50	\$1,458
57416	Debt consolidation	RENT	C	C3	09 November 2021	\$10,800.00	0.14	\$366.86	\$13,208
58915	Debt consolidation	RENT	B	B3	08 April 2021	\$7,500.00	0.10	\$162.34	\$5,844
59006	credit card	MORTGAGE	C	C5	09 September 2021	\$3,000.00	0.14	\$102.92	\$3,705
61390	credit card	MORTGAGE	A	A5	10 February 2021	\$4,000.00	0.08	\$125.13	\$4,452
61419	Debt consolidation	RENT	D	D2	10 February 2021	\$5,600.00	0.15	\$194.02	\$6,475
62102	Debt consolidation	RENT	B	B1	10 April 2021	\$3,200.00	0.10	\$103.08	\$3,414
65426	car	MORTGAGE	B	B1	09 August 2021	\$4,000.00	0.11	\$131.22	\$2,755
65640	home improvement	MORTGAGE	C	C2	08 May 2021	\$5,000.00	0.11	\$87.19	\$3,154
66431	Debt consolidation	RENT	B	B5	09 February 2021	\$2,525.00	0.12	\$84.12	\$3,028
66749	Debt consolidation	MORTGAGE	C	C4	08 December 2021	\$10,625.00	0.13	\$360.43	\$12,975
66943	Debt consolidation	RENT	B	B4	10 August 2021	\$2,800.00	0.11	\$61.57	\$3,144
66964	Debt consolidation	MORTGAGE	D	D3	08 June 2021	\$7,500.00	0.13	\$253.58	\$9,129
67503	Debt consolidation	MORTGAGE	A	A4	09 October 2021	\$10,000.00	0.09	\$316.11	\$11,280
68163	small business	MORTGAGE	A	A3	10 February 2021	\$3,000.00	0.07	\$92.82	\$3,342
68381	Debt consolidation	RENT	A	A5	08 March 2021	\$6,625.00	0.09	\$209.54	\$7,542
68817	major purchase	MORTGAGE	C	C1	08 March 2021	\$10,000.00	0.11	\$327.53	\$11,709