

name	income_group	income_group (pop_n	pop_n (m)	pop_u	pop_u (rounded pop_u_value	pop_r	pop_r (rounded wat_bas_n	wat_bas_n (roui wat_lim_n	wat_unimp_n	wat_sur_n	wat_bas_r	wat_lim_r	wat_unimp_r	wat_sur_r	wat_bas_u	wat_lim_u	wat_unimp_u	wat_sur_u	value_cnt				
Tokelau	NAN	0	1.35000024	1	0	0	0	100	100	99.70767665	0	0	0.2923233459	0	99.70767665	0	0.2923233459	0	23				
Wallis and Futun	NAN	0	11.24600029	1	0	0	0	100	100	99.14328736	0	0	0.856712639	0	99.14328736	0	0.856712639	0	23				
Montserrat	NAN	0	4.999000072	1	9.114999771	10	0.4556588451	90.88500023	91	98.07748262	98	0	1.922517378	0	NAN	NAN	NAN	NAN	23				
Papua New Guin	Lower middle inc	2	8947.027344	9	13.34500027	14	1193.980823	86.65499973	87	45.34401752	45	2.128564452	22.5762495	30.36979308	39.07134367	2.429850293	24.43180086	34.06700517	86.07527164	0.172182208	7.390385564	6.362160532	23
Burundi	Low income	1	11890.78125	12	13.70800018	14	1629.988315	86.29199982	86	62.20712225	62	19.43969314	14.75825969	3.594924913	57.68576527	21.25148213	16.89675238	4.166000219	90.66911086	8.034462869	1.296426269	0	23
Liechtenstein	High income	4	38.13700104	1	14.16000037	15	5.497830211	85.58399963	86	100	0	0	NAN	NAN	NAN	NAN	NAN	NAN	NAN	NAN	NAN	NAN	23
Niger	Low income	1	24206.63672	25	16.62599945	17	4024.550288	83.37400055	83	46.91179747	47	21.6538987	27.02751244	4.206791392	39.15419532	23.98774039	31.99150648	4.866593813	85.81383976	9.950440829	2.13468778	2.101031634	23
Malawi	Low income	1	19129.95508	20	17.42700005	18	3333.777281	82.57299995	70	21.95081497	5.77630407	70	21.95081497	4.22511521	66.5804376	24.41415083	6.383874146	2.616924066	86.45468821	2.07894825	2.897503996	0.368840546	23
Rwanda	Low income	1	12952.20898	13	17.43200111	18	2257.829213	82.56799989	83	60.41450115	60	22.3207193	13.15480415	4.109975401	55.64264823	25.08014133	14.77886772	4.498522714	83.0175993	9.250560521	5.462303057	2.269591394	23
Samoa	Lower middle inc	2	198.4100037	1	17.88899994	18	35.49356544	82.11100006	82	91.83772455	92	6.52089952	14.18623428	0.2227520679	91.78032287	6.220703339	1.72769216	0.271281637	92.10119	7.89881	0	0	23
Sri Lanka	Lower middle inc	2	21413.25	22	18.71299934	19	4007.061331	81.28700066	81	92.22757937	92	0.5954581495	5.348927064	1.82803542	90.5374357	0.7032099038	6.510488612	2.248865782	99.56938019	0.1273977901	0.3032220202	0	23
Saint Lucia	Upper middle inc	3	183.6289978	1	18.8409996	19	34.59753874	81.15900004	81	96.88784457	97	1.815652166	1.296503269	0	96.81402383	1.734152255	1.451823918	0	97.20582219	2.166718886	0.6274589237	0	23
South Sudan	Low income	1	11193.72852	12	20.1989994	21	2281.021157	79.8010006	80	40.95092717	41	37.42696287	13.53755519	8.084554762	33.59362881	42.16438068	14.1109616	10.13089435	70.01770445	18.71066092	11.27163464	0	23
Nepal	Lower middle inc	2	29136.80859	30	20.57600021	21	5995.189797	79.42399979	79	90.47454179	90	3.979825725	4.699081176	1.246551314	90.20327165	4.207348246	4.269023951	1.32056149	89.57763316	3.101581411	6.359123168	0.9616622585	23
Ethiopia	Low income	1	114963.5859	115	21.69499969	22	24941.3496	78.30500031	78	49.61557274	50	26.74071964	18.35060013	5.008647486	40.03013919	30.18668334	23.49561327	6.287564203	84.21282816	14.30300858	1.091582355	0.3925508096	23
Tonga	Upper middle inc	3	105.6969986	1	23.09899902	24	24.41494867	76.90100098	77	98.73108083	99	0.8814972962	0.3874218777	0	98.46807854	1.103159706	0.4287617551	0	96.6065819	0.143540536	0.2498012758	0	23
Chad	Low income	1	16425.85938	17	23.52000046	24	3863.362202	76.47999954	76	46.18753479	46	14.74028929	31.56245714	7.509718784	37.57521525	14.35396111	38.52496761	9.545856027	74.19222309	15.99651381	8.922452721	0.8888103843	23
Eswatini	Lower middle inc	2	1160.13934	2	24.17100143	25	280.4232425	75.82899857	76	70.75307095	71	9.507067163	9.55657931	9.504293959	62.46644874	12.29966513	12.45046093	12.78339519	96.74976305	7.0460044731	1.632164244	0.8720022294	23
Cambodia	Lower middle inc	2	16718.9707	17	24.23200035	25	405.1341039	75.76799965	75	71.21988497	71	13.92220224	5.677218558	9.200674434	65.06715583	15.51772278	7.492899307	11.92222809	90.45807717	8.85091472	0	0.6910081144	23
Solomon Islands	Lower middle inc	2	686.8779907	1	24.67000008	25	169.4528009	75.32999995	75	67.30102554	67	5.79547831	21.26784313	9.540526749	6.528523649	26.955911	7.110297859	91.471077689	3.5957120425	3.899286137	1.132816553	0	23
Uganda	Low income	1	45741	46	24.95400047	25	114.4.20935	75.04599953	75	55.8504921	56	27.28286	12.16590654	4.796184252	48.23118958	31.78464926	14.07616061	5.907955546	78.7828518	13.744167813	6.421044133	1.051936238	23
Vanuatu	Lower middle inc	2	307.1409939	1	25.52500153	26	78.4000464	74.47499847	74	91.23119075	91	1.06238505	0	6.706424202	88.39720123	1.255136975	0	10.3476661	99.5	0.5	0	0	23
Afghanistan	Low income	1	38928.33984	39	26.02599907	27	10131.48936	73.73400093	74	75.09141325	75	1.447541688	14.56026288	8.900782174	66.32791521	1.956824851	19.68294895	12.03231098	100	0	0	0	23
Guyana	Upper middle inc	3	786.559021	1	26.7589993	27	210.6876939	73.2140007	73	1.205244408	1.205244408	2.906878997	93.3284905	1.646193862	1.561274833	2.864040809	100	0	0	0	0	0	23
Tajikistan	Lower middle inc	2	9537.641602	10	27.50599861	28	2623.423566	72.40400139	72	81.85241502	82	2.568363935	3.421857005	12.15736404	76.6435992	3.207143928	4.140706948	16.00854992	95.58062386	0.8848144763	1.527268323	2.007293339	23
Kenya	Lower middle inc	2	53771.30078	54	27.99499893	28	15053.27508	72.05500107	72	61.94819158	62	9.54187005	9.780087524	19.04515084	51.77997893	11.56900419	12.51913322	24.13190366	86.97523145	4.327944725	2.73514263	5.961681193	23
Lesotho	Lower middle inc	2	2142.251953	3	29.02799988	30	621.8529493	70.97200012	71	72.17603927	72	10.40592597	12.1725464	5.200780116	63.65035482	13.55843013	15.73132479	7.058990254	93.02090585	2.698211997	3.625530068	0.65534942	23
Burkina Faso	Low income	1	20903.27734	21	30.60700035	31	6397.866169	69.39299965	69	47.31270034	47	31.2730024	21.5863263	0.3535095024	32.7182589	3.852690254	28.3404457	0.314392826	80.08191854	4.487583648	0.4421957805	0	23
Myanmar	Lower middle inc	2	54409.79297	55	31.14100075	32	16943.75404	68.85899952	68	83.7819191	84	1.595436949	5.10942478	9.576946362	7.62258469	2.316962142	6.592339894	12.66807947	95.42788606	1.830283006	2.741830931	0	23
Barbados	High income	4	287.371992	1	31.19099998	32	68.63389824	68.80900002	69	98.51445042	99	0.2676005761	1.217949005	0	NAN	NAN	NAN	NAN	NAN	NAN	NAN	NAN	23
Timor-Leste	Low income	2	1318.442017	2	31.31999969	32	412.9360356	68.6800031	69	85.4950012	85	1.88586597	8.360023957	4.258503433	80.48779625	2.049364675	11.26233968	6.200500018	96.47695792	1.527338152	1.995703929	0	23
Zimbabwe	Lower middle inc	2	14862.26276	15	32.24200058	33	4792.104932	67.75799942	68	62.66645761	63	14.1975397	16.27783954	48.28242885	18.50989467	23.01364655	42.89512895	4.92644757	92.85617757	2.122298674	0.01805461538	0	23
India	Lower middle inc	3	138004.375	1381	34.92600025	35	48190.3625	65.0739975	65	90.48952053	90	4.983602562	3.963153945	0.5637184626	88.72650313	5.902210054	4.57637573	0.7389110856	93.6700363	3.272056027	2.826067532	0.237001538	23
United Republic of	Lower middle inc	2	59734.21484	60	35.22700119	36	21042.57257	64.77299881	65	70.1679759	61	11.29007607	14.51775136	13.47380358	44.496534	13.98368881	21.21996133	19.34938452	88.7939249	6.337231166	2.61497786	2.674665152	23
Sudan	Low income	1	43849.29553	44	35.25299835	37	15458.18226	64.74700165	65	60.4486756	60	26.67001975	3.650217875	9.231086774	53.19902707	27.45764451	5.637660008	13.70566482	73.76365956	25.22343986	0	1.012900581	23
Lao People's Dem	Lower middle inc	2	7275.556152	8	36.29000092	37	2640.299304	63.70999908	64	85.21974318	85	3.566857139	10.62886799	0.5845310938	78.47295942	5.958583786	15.0109696	0.9174871957	97.06426222	0	2.935737778	0	23
Kyrgyzstan	NAN	0	6524.190918	7	36.85599899	37	2404.555739	63.14400101	63	91.69903522	92	1.900731411	1.8656487	4.534311965	87.258429	2.060070485	2.954593684	7.180906832	99.30769231	0.6923076923	0	0	23
Ghana	Low income	1	13132.79199	14	36.875	37	4842.717046	63.125	63	96.96178874	64	21.2815915	6.296119406	8.460500354	70.74817899	26.14432944	9.704719143	13.40277423	85.68169007	10.9572413	4.061068398	0	23
Mozambique	Low income	1	31255.43555	32	37.0739975	38	11587.63939	62.92600025	63	93.36942563	93	9.975784507	16.7261451	9.826644759	48.8668685	12.6408359	23.6862564	14.80617352	97.98504792	5.452291027	1.291284464	1.649976404	23
Pakistan	Lower middle inc	2	220892.3281	221	37.16500092	38	82094.63577	62.83499908	63	90.14895058	63	3.822279525	4.303703574	1.61544782	88.59898076	7.85278117	1.574596509	2.373264617	92.78604985	3.771156671	3.126184571	0.3342044223	23
Viet Nam	Low income	2	97338.58594	98	37.34000015	38	36346.22814	62.65999985	63	96.88435687	97	0	3.115643126	0	95.51453844	0	4.48546156	0	99.18304001	0	0.816959987	0	23
Yemen	Low income	1	29825.96875	30	37.90799713	38	11306.42738	62.06200287	62	60.66356984	61	28.9627418	17.7785276	2.595835594	50.68133437	33.53021373	11.60782393	4.180627978	77.01412934	21.48137937	1.504491286	0	23

name	income_group	income_group (pop_n	pop_n (m)	pop_u	pop_u (rounded pop_u_value	pop_r	pop_r (rounded wat_bas_n	wat_bas_n (rou wat_lim_n	wat_unimp_n	wat_sur_n	wat_bas_r	wat_lim_r	wat_unimp_r	wat_sur_r	wat_bas_u	wat_lim_u	wat_unimp_u	wat_sur_u	value_cnt					
Jamaica	Upper middle inc	3	2961.160889	3	56.31100082	57	1667.459332	43.68899918	44	91.01299445	91	5.367570914	1.864010203	1.738474379	85.39991216	8.490737371	2.568971895	3.540378574	95.39801591	2.944456223	1.317064322	0.34046355	23	
Azerbaijan	Upper middle inc	3	10139.1748	11	56.3970317	57	5718.190733	43.60209683	44	96.0437613	96	1.04278118	2.913842688	0	90.92579795	2.391535671	6.682666377	0	100	0	0	0	23	
Serbia	Upper middle inc	3	8737.370117	9	56.44599915	57	4931.985982	43.55400085	44	95.29552932	95	4.244199279	0.4437204778	0.1655092647	95.8449747	3.54864028	0.5711602866	0.03800093141	94.87159689	4.783037865	0.3453922445	0	23	
Indonesia	Lower middle inc	2	273523.625	274	56.64099884	57	154926.5133	43.35900116	43	92.41534961	92	0.8554746335	5.55387166	1.175304087	85.66796238	1.17809123	10.61491462	2.539031772	97.58051207	0.6085098345	1.679615139	0.1313629588	23	
Haiti	Lower middle inc	2	11402.5332	12	57.08799744	58	6509.477861	42.91200256	43	66.6953084	67	9.814543652	23.49014795	0	42.8457001	13.25598695	43.99831295	0	84.62262129	7.227673879	8.149704835	0	23	
Fiji	Upper middle inc	3	896.4439697	1	57.24700546	58	5153.1873283	42.7529454	43	94.30106524	94	0	3.318602766	2.380311999	89.08802405	0	5.759897938	5.152078012	98.19424406	0	1.495409344	0.3103465922	23	
Ghana	Lower middle inc	2	31072.94531	32	57.34899902	58	17620.0231	42.65100098	43	65.79909665	86	6.586062113	2.812216176	4.810725058	71.89275005	11.93454827	4.999356483	11.1734519	96.12759592	2.608324455	1.185613803	0.07878421819	23	
Croatia	High income	4	4105.268066	5	57.55299759	58	2360.704831	42.44700241	42	NAN	NAN	NAN	NAN	NAN	NAN	NAN	100	0	100	0	0	0	23	
Cameroon	Lower middle inc	2	26545.86328	27	57.56000519	58	15279.80028	42.43999481	42	65.72041818	66	12.87447643	15.00100626	0.63826927	43.52758112	12.67259943	30.12380645	13.676013	82.08358486	13.02379677	3.850701351	1.041917019	23	
Kazakhstan	Upper middle inc	3	18776.70703	19	57.67100143	58	10828.71498	42.32899857	42	65.43497032	95	0.8547462309	2.545959364	0.07764770471	91.93925234	1.862616064	6.014693049	0.1834385438	98.00073133	1.999268673	0	0	23	
Honduras	Lower middle inc	2	9904.608398	10	58.35899734	59	5780.230152	41.64100266	42	95.68922113	96	0.4256620685	3.885158264	0	89.87579955	0.8067095079	9.317490946	0	99.83728281	0.1537015262	0.009015662396	0	23	
North Macedonia	Upper middle inc	3	2083.379883	3	58.48199844	59	1218.402191	41.51800156	42	97.74281579	98	1.63499414	0.5742284762	0.0479615706	97.46871457	1.505202232	0.9105631982	0	1.1552	97.93740299	1.727136954	0.3354605063	0	23
Austria	High income	4	9006.400391	10	58.7480011	59	5291.080201	41.2519989	41	100	100	0	0	0	100	0	0	0	100	0	0	0	23	
Nicaragua	Lower middle inc	2	6624.554199	7	59.01200104	60	3909.281993	40.98799896	41	81.7087538	82	1.506645682	13.53053114	3.254069378	59.10744663	3.520974285	29.78017368	7.5914054	97.40695661	0.1075523143	2.244007656	0.2414834229	23	
Georgia	Upper middle inc	3	3989.175049	4	59.4529953	60	2371.684054	40.5470047	41	97.3481397	97	0	2.632761379	0.01909892327	94.2718842	0	5.703923618	0.02419218345	99.44615394	0	0.538220742	0.01562531586	23	
Poland	High income	4	37846.60547	38	60.04300308	61	22724.23849	39.96599692	40	99.96659155	100	0	0.03340844529	0	100	0	0	99.94435484	0	0.05564516129	0	0	23	
China	Upper middle inc	3	1463140.5	1464	61.71308899	62	902949.1988	38.28691101	38	94.26111059	94	0.8147213297	4.725451938	0.1987161441	89.66123351	1.832679086	8.506087409	0	97.11488267	0.1831784927	2.37939884	0.322	23	
French Polynesia	High income	4	280.9039917	1	61.97500229	62	174.0902553	38.02499771	38	100	100	0	0	0	NAN	NAN	NAN	NAN	NAN	NAN	NAN	NAN	23	
Albania	Upper middle inc	3	2877.800049	3	62.11199951	63	1787.459152	37.88800049	63	95.06803883	95	1.846566092	3.047305081	0	94.09135806	2.305264955	3.603376986	0	95.66380912	1.62808683	2.708104054	0	23	
Paraguay	Upper middle inc	3	7132.529785	8	62.18299484	63	4435.220628	37.11700516	63	99.5946633	100	0.4065302349	0.00003422917	0	99.11122753	0.0887724684	0	0	99.88674854	0.1132514643	0	0	23	
Democratic Peop	Low income	1	25778.81445	26	62.38100052	63	16081.08238	37.61899948	63	84.3843033	94	0.6853111872	5.2096927	0.263330058	88.75362488	0.3564402606	10.18993486	0.7	96.91351044	0.8801428799	2.206346677	0	23	
Gambia	Low income	1	2416.664063	3	62.58199692	63	1512.396629	37.41800308	63	93.8040714	81	8.837931391	10.35285207	0.1093493927	69.18852321	16.48732399	10.24376547	0.0698789368	97.96904297	8.37689522	8.026457278	0.1329489253	23	
Armenia	Upper middle inc	3	2963.233887	3	63.31299973	64	1876.112263	36.86700027	63	99.9718069	100	0	0.02881930801	0	100	0	0	0	99.95448122	0	0.0455187364	0	23	
Morocco	Lower middle inc	2	36910.55859	37	63.53199768	64	23450.01523	36.4680232	65	90.40234468	90	5.263549601	2.8776725	1.456433219	77.34612896	12.03707816	6.623063373	3.993729502	97.89674601	1.375477117	0.7277768759	0	23	
Ireland	High income	4	4937.795898	5	63.65299988	64	3143.055217	36.34700012	67	97.39970651	97	0	2.600293485	0	98.13492075	0	1.865079247	0	96.97988603	0	3.020113966	0	23	
Tuvalu	Upper middle inc	3	11.79199982	1	64.01399994	65	7.548530758	35.98600006	66	100	100	0	0	0	100	0	0	0	100	0	0	0	23	
Ecuador	Upper middle inc	3	17643.06055	18	64.16600037	65	11320.8463	35.83399963	66	95.3976356	95	0.003451463449	2.604485389	2.032299589	87.05074495	0.009631811022	7.26819549	5.671427747	0	0	0	0	23	
Suriname	Upper middle inc	3	586.6339722	1	64.14900208	67	388.0525185	33.85099792	67	97.98963167	98	1.067246941	0.379336073	0.563784884	96.57441263	1.60029586	0.1598017947	1.66548972	98.71385387	0.7944652371	0.4916808925	0	23	
Portugal	High income	4	10196.70703	11	66.30999756	67	6761.436183	33.69000244	34	99.91199387	100	0	0.0880633369	0	99.73877609	0	0.2612239122	0	0	0	0	0	23	
Cabo Verde	Lower middle inc	2	555.987961	1	66.65200043	67	370.5771082	33.34799957	68	88.76960642	79	7.904150846	3.209147716	0.1170950144	80.11452544	9.911217022	9.623217003	0.3511305397	93.1	6.9	0	0	23	
Cyprus	High income	4	1207.360962	2	66.82099915	67	806.7706582	33.17900085	68	99.76517318	100	0	0.234828167	0	99.84576172	0	0.1542328236	0	99.72515812	0	0.2748418825	0	23	
Angola	Lower middle inc	2	32866.29593	33	66.82499965	67	21962.86361	33.17500305	63	57.16773762	57	9.287349919	19.45082516	14.09408712	27.80822661	8.740488389	22.93315258	40.51813242	71.74314862	9.558837489	0.727203473	0.9759791629	23	
South Africa	Upper middle inc	3	59308.69141	60	67.35400391	68	39946.77833	32.64599609	68	83.88505744	94	2.772736186	1.410816657	1.931389712	83.3294818	6.977359359	9.767999287	5.916160173	99.00126484	0.734785403	0.2639497547	0	23	
Montenegro	Upper middle inc	3	628.0620117	1	67.48800659	68	423.8665318	32.71199341	63	98.85691652	99	0.5454788204	0.592312011	0.005292650894	96.1188754	0	1.821833386	0.01627906977	99.19173959	0.8802604128	0	0	23	
Congo	Lower middle inc	2	5518.091797	6	67.82000238	68	3742.866616	32.17099762	32	73.78451158	74	10.46117203	9.595180722	6.195135664	45.72441318	10.6323901	24.40516973	19.23802699	87.09329616	10.37996439	2.517789997	0.008949452055	23	
Lithuania	High income	4	2722.291016	3	68.04599762	69	1852.41008	31.95400238	32	98.01334724	98	0	1.98665276	0	93.78278023	0	6.217219771	0	100	0	0	0	23	
Latvia	High income	4	1886.202026	2	68.31500244	69	1288.55896	31.68499756	32	98.78260115	99	0.6823007424	0.5350981037	0	96.57922314	0	1.42077686	0	98.87692469	0.9987568151	0.1243184908	0	23	
Panama	High income	4	4314.768066	5	68.41400146	69	2951.905488	31.58599854	32	94.73254436	94	1.873480592	2.262034207	1.491670799	96.3208326	7.162363442	4.722569811	98.0888267	1.911107333	0	0	23		
Mongolia	Lower middle inc	2	3278.291992	4	68.65699768	69	2250.776857	31.34300232	31	85.49652527	85	2.14642893	6.63336614	0.574579081	61.07075114	3.084170572	17.58078116	18.26429713	96.64596558	1.718335079	1.635699341	0	23	
Estonia	High income	4	1326.53984	9	69.22900391	70	918.3496946	30.77099609	31	99.59078178	100	0	0.4092182232	0	NAN	NAN	NAN	NAN	99.98545421	0.01454579307	0	0	23	
Tunisia	Lower middle inc	2	11818.61816	12	69.56800079	70	8221.976375	30.43199921	30	97.54330989	98	1.63135067	0.8253403378	0	93.93623193	3.351687357	2.71208071	0	99.1219763	0.8788023684	0	0	23	
Ukraine	Lower middle inc	2	43733.75281	44	69.60800171	70	30442.19488	30.39199829	30	93.92828195	94	5.671978717	0.07590450129	0.323834836	100	0	0	0	91.27272071	8.14845779	0.1090456533	0.4652264446	23	
Bolivia (Plurinatio	Lower middle inc	2	11673.0213	12	70.12300111	71	8185.478464	29.8769989	70	93.39007163	93	0.1365905296	1.575010843	4.898326997	79.93664283	0.2447364082	3.954133693	15.86448701	99.12211832	0.09051328947	0.5613453808	0.2260230112	23	
Botswana	Upper middle inc	3	2351.6265	3	70.8769989	71	1666.761225	29.12300111	29	92.21356307	92	4.72303897	0.732526476	1.330871481	79.0437238									

	income_group	income_group (pop_n)	pop_n (m)	pop_u	pop_u_rounded(pop_u_value)	pop_p	pop_p_r(rounded wat_lim_n)	wat_bas_n(roun wat_lim_n)	wat_unimp_n	wat_sur_n	wat_bas_r	wat_lim_r	wat_unimp_r	wat_sur_r	wat_bas_u	wat_lim_u	wat_unimp_u	wat_sur_u	value_cnt				
Filand	High income	4	5540.717773	6	85.51700952	86	4738.255946	14.48290408	14	100.000033	100	0	0	0	100	0	100	0	23				
French Guiana	NAN	4	298.6820068	1	85.81999969	86	256.3288973	14.18000031	14	93.78221635	94	0	6.217783652	0	NAN	NAN	NAN	NAN	0	23			
Australia	High income	4	25499.88086	26	86.24099731	87	21991.35157	13.75900269	14	99.96881182	100	0	0.0301881787	0	100	0	99.965	0.035	0	23			
Oman	High income	4	5106.82207	6	86.27599335	87	4405.788918	13.72400665	14	92.16804269	92	7.541419893	0.2604052036	0.03015021745	76.25077991	21.6321213	1.897409218	0.2196897375	94.7 5.3	0 0	23 23		
New Zealand	High income	4	4822.23291	5	86.6989975	87	4180.82759	13.3010025	13	100.000043	100	0	0	0	100	0	100	0	0	23			
United Arab Emir High income	4	9890.400391	10	87.04799652	88	8609.395388	12.95200348	13	99.965596	100	0	0.034404	0	NAN	NAN	NAN	NAN	NAN	NAN	0	23		
Brazil	Upper middle inc	3	212559.4063	213	87.07299085	88	185081.8477	12.92700195	13	99.32085299	99	0.1265490039	0.5525980099	NAN	95.94525953	0.9789509154	3.075789551	99.82200131	0.1779986949	0	23		
American Samoa Upper middle inc	3	55.1969986	1	87.15299988	88	48.10584012	12.84700012	13	99.7377116	100	0	0.2262283415	0	NAN	NAN	NAN	NAN	NAN	NAN	0	23		
Greenland	High income	4	56.77199936	1	87.28200531	88	49.5517395	12.71799469	13	100.0000017	100	0	0	0	100	0	100	0	0	23			
Chile	High income	4	19116.20898	20	87.72699738	88	16770.07615	12.27300262	12	99.9999872	100	0.000001277139	0	0	100	0	100	0	0	23			
Andorra	High Income	4	77.26499939	1	87.91600037	88	67.92829715	12.08399963	12	100.0000037	100	0	0	0	100	0	100	0	0	23			
Sweden	High income	4	10099.26953	11	87.97699738	88	8885.03409	12.02300262	12	99.8268673	100	0.1731323735	0	99.71937474	0	0.2806252626	0	99.84155768	0.01584423157	0	23		
Denmark	High income	4	5792.203125	6	88.11600494	89	5103.857992	11.88399506	12	100.0000011	100	0	0	0	100	0	100	0	0	23			
Venezuela (Boliv N	Lower middle inc	2	28435.94336	29	88.2789993	89	25102.96625	11.72100067	12	93.68580071	94	0.4707829181	5.843416373	NAN	NAN	NAN	NAN	NAN	NAN	NAN	23		
Lebanon	Low	2	6825.441895	7	88.92499542	89	6069.523893	11.07500458	11	92.6	93	7.4	0	0	NAN	NAN	NAN	NAN	NAN	NAN	23		
Martinique	NAN	0	375.2650146	1	89.13999939	90	334.5112317	10.86000061	11	99.84197078	100	0	0.1580292158	0	NAN	NAN	NAN	NAN	NAN	NAN	23		
Bahrain	High income	4	1701.583008	2	89.50600433	90	1523.018961	10.49399567	10	100	100	0	0	0	NAN	NAN	NAN	NAN	NAN	NAN	23		
Saint Pierre and NAN	0	5.795000076	1	89.9619979	90	5.213297852	10.03800201	10	91.4	91	0	8.6	0	0	NAN	NAN	NAN	NAN	NAN	NAN	23		
Gabon	Upper middle inc	3	2225.728027	3	90.09200287	91	2005.202958	9.97097113	10	85.3419306	85	7.735263103	6.922808357	NAN	44.74588901	10.51114859	44.7429624	NAN	89.80653917	7.42998076	2.763480072	0.06171	23
Jordan	Upper middle inc	3	10203.13965	11	91.41799927	92	9327.506131	8.58200709	9	98.94030296	99	0.1462147369	0.8536474704	0.05983483179	97.31147869	0.6239465945	2.024714716	0.03986	99.09321259	0.1013669408	0.7437104707	0	23
Luxembourg	High income	4	625.9760132	1	91.4529953	92	572.4738139	8.54700047	9	99.87993254	100	0	0.1200674649	0	98.5952381	0	1.404761905	0	0	0	23		
Japan	High income	4	126476.96929	127	91.78199768	92	116082.6224	8.21800232	9	99.07891245	99	0	0.9210875467	0	NAN	NAN	NAN	NAN	NAN	NAN	23		
Northern Marian High income	4	57.55699601	1	91.79799652	92	52.83617213	8.20200348	8	100	100	0	0	0	0	NAN	NAN	NAN	NAN	NAN	NAN	23		
Argentina	Upper middle inc	3	45195.77734	46	92.11100006	93	41630.28249	7.88899994	8	NAN	NAN	NAN	NAN	NAN	NAN	NAN	NAN	NAN	NAN	NAN	23		
Netherlands	High income	4	17134.87305	18	92.23600006	93	15804.52152	7.76399994	9	99.99999929	100	0	0.000000712408	0	100	0	0	0	100	0	23		
Israel	High income	4	8655.541016	9	92.58699799	93	8013.905587	7.413002021	7	100	100	0	0	0	100	0	100	0	0	23			
Puerto Rico	High income	4	2860.840088	3	93.58100128	94	2677.202799	6.41899872	6	100	100	0	0	0	NAN	NAN	NAN	NAN	NAN	NAN	23		
Iceland	High income	4	341.25	1	93.897995	94	320.4269079	6.102005	6	99.99999721	100	0	0.000002794650	0	100	0	0	100	0	0	23		
Malta	High income	4	441.5390015	1	94.7440033	95	418.3317262	5.2559967	5	100.0000004	100	0	0	0	100	0	100	0	0	23			
Guam	High income	4	168.7830044	4	94.93800354	95	160.2392151	5.06199646	4	99.6952	100	0	0.3048	0	NAN	NAN	NAN	NAN	NAN	NAN	23		
Uruguay	High income	4	3473.727051	4	95.51499939	96	3317.930372	4.46500061	4	99.49575756	99	0.5042424412	0	95.30083	4.69917	0	99.69273444	0.3072655617	0	23			
United States Vir	High income	4	104.4229965	1	95.93800299	96	100.1823817	4.06907011	4	98.71826738	99	0	1.28173262	0	NAN	NAN	NAN	NAN	NAN	NAN	23		
San Marino	High income	4	33.9379973	1	97.49000055	98	33.08921054	2.50099945	3	100	100	0	0	0	NAN	NAN	NAN	NAN	NAN	NAN	23		
Belgium	High income	4	11589.61621	12	98.07899475	99	11366.97907	1.92100525	2	99.99999645	100	0	0.000003554796	0	100	0	100	0	0	23			
Guadeloupe	NAN	0	400.1270142	1	98.48896292	99	394.1210794	1.50100708	2	99.80312604	100	0	0.1968739613	0	NAN	NAN	NAN	NAN	NAN	NAN	23		
Qatar	NAN	4	2881.060059	3	99.23500061	100	2859.019967	0.76499939	1	99.56810194	100	0	0.4318980637	0	NAN	NAN	NAN	NAN	NAN	NAN	23		
Reunion	NAN	0	895.3079834	1	99.65900421	100	892.2550209	0.34099579	0	100	100	0	0	0	NAN	NAN	NAN	NAN	NAN	NAN	23		
Saint Barthelemy NAN	0	9.885	1	100	100	0	9.885	0	0	100	100	0	0	0	NAN	NAN	NAN	NAN	100	0	0	23	
Nauru	High income	4	10.83399963	1	100	100	10.83399963	0	0	100	100	0	0	0	NAN	NAN	NAN	NAN	100	0	0	23	
Gibraltar	High income	4	33.69100189	1	100	100	33.69100189	0	0	100	100	0	0	0	NAN	NAN	NAN	NAN	100	0	0	23	
Saint Martin (Fre High income	4	38.659	1	100	100	100	38.659	0	0	99.99227139	100	0.000728610550	0	NAN	NAN	NAN	NAN	99.99227139	0.000728610550	0	23		
Monaco	High income	4	39.24399948	1	100	100	39.24399948	0	0	100	100	0	0	0	NAN	NAN	NAN	NAN	100	0	0	23	
Bermuda	High income	4	62.27299881	1	100	100	62.27299881	0	0	99.90314002	100	0.09685598294	0	NAN	NAN	NAN	NAN	99.90314002	0.09685598294	0	23		
China, Macao SF High income	4	649.34198	1	100	100	100	649.34198	0	0	100	100	0	0	0	NAN	NAN	NAN	NAN	100	0	0	23	
Kuwait	High income	4	4270.562988	5	100	100	4270.562988	0	0	100	100	0	0	0	NAN	NAN	NAN	NAN	NAN	NAN	23		
Singapore	High income	4	5850.342773	6	100	100	5850.342773	0	0	100	100	0	0	0	NAN	NAN	NAN	NAN	100	0	0	23	
China, Hong Kon High income	4	7496.987793	8	100	100	100	7496.987793	0	0	100	100	0	0	0	NAN	NAN	NAN	NAN	100	0	0	23	
			778695.108	7902	13182.08506		4375308.463																

name	income_group	pop_n	pop_u	wat_bas_n	wat_lim_n	wat_unimp_n	wat_sur_n	wat_bas_r	wat_lim_r	wat_unimp_r	wat_sur_r	wat_bas_u	wat_lim_u	wat_unimp_u	wat_sur_u	value_cnt
Tokelau	NAN	1.35000024	0	99.70767665	0	0.292323346	0	99.70767665	0	0.292323346	0	NAN	NAN	NAN	NAN	16
Niue	NAN	1.61800031	46.20200348	97.01087618	0	2.989123822	0	NAN	NAN	NAN	NAN	NAN	NAN	NAN	NAN	16
Falkland Islands	NAN	3.48300004	78.50799561	95.3089274	0	4.691072596	0	78.17294282	0	21.82705718	0	100	0	0	0	16
Montserrat	NAN	4.999000072	9.114999771	98.07748262	0	1.922517378	0	NAN	NAN	NAN	NAN	NAN	NAN	NAN	NAN	16
Saint Pierre and	NAN	5.795000076	89.96199799	91.4	0	8.6	0	NAN	NAN	NAN	NAN	NAN	NAN	NAN	NAN	16
Saint Helena	NAN	6.071000099	40.08200073	99.1	0	0.9	0	NAN	NAN	NAN	NAN	NAN	NAN	NAN	NAN	16
Saint Barthelemy	NAN	9.885	100	100	0	0	0	NAN	NAN	NAN	NAN	100	0	0	0	16
Nauru	High income	10.83399963	100	100	0	0	0	NAN	NAN	NAN	NAN	100	0	0	0	16
Wallis and Futun	NAN	11.24600029	0	99.14328736	0	0.856712639	0	99.14328736	0	0.856712639	0	NAN	NAN	NAN	NAN	16
Tuvalu	Upper middle inc	11.79199982	64.01399994	100	0	0	0	100	0	0	0	100	0	0	0	16
Cook Islands	NAN	17.56399918	75.49500275	99.97161022	0	0.028389783	0	NAN	NAN	NAN	NAN	NAN	NAN	NAN	NAN	16
Palau	Upper middle inc	18.09199905	80.98799896	99.6575455	0	0.342454498	0	99.75698503	0	0.243014968	0	99.63420199	0	0.365798008	0	16
British Virgin Isla	High income	30.23699951	48.51499939	99.86438356	0	0.135616438	0	NAN	NAN	NAN	NAN	NAN	NAN	NAN	NAN	16
Gibraltar	High income	33.69100189	100	100	0	0	0	NAN	NAN	NAN	NAN	100	0	0	0	16
San Marino	High income	33.93799973	97.49900055	100	0	0	0	NAN	NAN	NAN	NAN	NAN	NAN	NAN	NAN	16
Liechtenstein	High income	38.13700104	14.41600037	100	0	0	0	NAN	NAN	NAN	NAN	NAN	NAN	NAN	NAN	16
Saint Martin (Fre	High income	38.659	100	99.99927139	0	0.000728611	0	NAN	NAN	NAN	NAN	99.99927139	0	0.000728611	0	16
Monaco	High income	39.24399948	100	100	0	0	0	NAN	NAN	NAN	NAN	100	0	0	0	16
Faeroe Islands	High income	48.86500168	42.39799881	100	0	0	0	NAN	NAN	NAN	NAN	NAN	NAN	NAN	NAN	16
American Samoa	Upper middle inc	55.1969986	87.15299988	99.77377166	0	0.226228342	0	NAN	NAN	NAN	NAN	NAN	NAN	NAN	NAN	16
Greenland	High income	56.77199936	87.28200531	100.0000017	0	0	0	100	0	0	0	100	0	0	0	16
Northern Marianz	High income	57.55699921	91.79799652	100	0	0	0	NAN	NAN	NAN	NAN	NAN	NAN	NAN	NAN	16
Marshall Islands	Upper middle inc	59.19400024	88.57204698	11.387979	0.039974026	0	94.42972	5.39028	0.18	0	86.9	13.1	0	0	0	16
Bermuda	High income	62.27299881	100	99.90314002	0	0.096859983	0	NAN	NAN	NAN	NAN	99.90314002	0	0.096859983	0	16
Andorra	High income	77.26499939	87.91600037	100.0000037	0	0	0	100	0	0	0	100	0	0	0	16
Isle of Man	High income	85.03199768	52.89800262	99.075	0	0.925	0	NAN	NAN	NAN	NAN	NAN	NAN	NAN	NAN	16
United States Vir	High income	104.4229965	95.93900299	98.71826738	0	1.281732624	0	NAN	NAN	NAN	NAN	NAN	NAN	NAN	NAN	16
Tonga	Upper middle inc	105.6969986	23.09899902	98.73108083	0.881497296	0.387421878	0	98.46807854	1.103159706	0.428761755	0	0.143540536	0.249801276	0	0	16
Kiribati	Lower middle inc	119.4459991	55.59399796	77.97092085	4.076899625	17.95217953	0	60.99418489	2.096609799	36.90920532	0	91.53117485	5.658666461	2.810158691	0	16
Guam	High income	168.7830048	94.93800354	99.6952	0	0.3048	0	NAN	NAN	NAN	NAN	NAN	NAN	NAN	NAN	16
Saint Lucia	Upper middle inc	183.6289978	18.8409996	96.88784457	1.815652166	1.296503269	0	96.81402383	1.734152255	1.451823918	0	97.20582219	2.166718886	0.627458924	0	16
Samoa	Lower middle inc	198.4100037	17.88899994	91.83772455	6.520899952	1.418623428	0.222752068	91.78032287	6.220703339	1.72769216	0.271281633	92.10119	7.89881	0	0	16
Sao Tome and P	Lower middle inc	219.1609955	74.35400391	78.22645516	20.23798298	0.443519928	1.09204193	74.30061449	19.71184258	1.729405704	4.258137228	79.5805429	20.4194571	0	0	16
Mayotte	NAN	272.8129883	45.75099945	96.37117971	0	3.628820295	NAN	NAN	NAN	NAN	NAN	NAN	NAN	NAN	NAN	16
French Polynesiz	High income	280.9039917	61.97500229	100	0	0	0	NAN	NAN	NAN	NAN	NAN	NAN	NAN	NAN	16
New Caledonia	High income	285.4909973	71.51799774	99.30532057	0	0.694679428	0	NAN	NAN	NAN	NAN	NAN	NAN	NAN	NAN	16
Barbados	High income	287.3710022	31.19099998	98.51445042	0.267600576	1.217949005	0	NAN	NAN	NAN	NAN	NAN	NAN	NAN	NAN	16
French Guiana	NAN	298.6820068	85.81999969	93.78221635	0	6.217783652	0	NAN	NAN	NAN	NAN	NAN	NAN	NAN	NAN	16
Vanuatu	Lower middle inc	307.1499939	25.52500153	91.23119075	1.06238505	0	7.706424202	88.39720123	1.255132675	0	10.3476661	99.5	0.5	0	0	16
Iceland	High income	341.25	93.897995	99.99999721	0	2.79E-06	0	100	0	0	0	100	0	0	0	16
Martinique	NAN	375.2650146	89.13999939	99.84197078	0	0.158029216	0	NAN	NAN	NAN	NAN	NAN	NAN	NAN	NAN	16
Belize	Upper middle inc	397.6210022	46.02500153	98.40195463	1.249110629	0.348934741	0	97.99520758	1.358317682	0.646474739	0	98.87896	1.12104	0	0	16
Guadeloupe	NAN	400.1270142	98.49899292	99.80312604	0	0.196873961	0	NAN	NAN	NAN	NAN	NAN	NAN	NAN	NAN	16
Brunei Darussala	High income	437.4830017	78.25000763	99.9000368	0	0.0999632	0	NAN	NAN	NAN	NAN	99.65	0	0.35	0	16
Malta	High income	441.5390015	94.7440033	100.0000004	0	0	0	100	0	0	0	100	0	0	0	16
Maldives	Upper middle inc	540.5419922	40.66899872	99.5444386	0.048050691	0.407510705	0	99.9190125	0.0809875	0	0	98.99798893	0	1.002011069	0	16
Cabo Verde	Lower middle inc	555.9879761	66.65200043	88.76960642	3.209147716	0.117095014	80.11452544	9.911127022	9.623217003	0.35113054	93.1	6.9	0	0	0	16
Suriname	Upper middle inc	586.6339722	66.14900208	97.98963167	1.067246941	0.379336507	0.563784884	96.57441263	1.60029586	0.159801795	1.66548972	98.71385387	0.794465237	0.491680893	0	16
Luxembourg	High income	625.9760132	91.4529953	99.87993254	0	0.120067465	0	98.5952381	0	1.404761905	0	100	0	0	0	16
Montenegro	Upper middle inc	628.0620117	67.48800659	98.85691652	0.54547882	0.592312011	0.005292651	98.16188754	0	1.821833386	0.01627907	99.19173959	0.808260413	0	0	16
China, Macao S/	High income	649.34198	100	100	0	0	0	NAN	NAN	NAN	NAN	100	0	0	0	16
Solomon Islands	Lower middle inc	686.8779907	24.67000008	67.30102554	5.79547831	21.26784313	5.635653025	59.40526749	6.528523649	26.955911	7.110297857	91.41077689	3.557120425	3.899286137	1.132816553	16
Bhutan	Lower middle inc	771.6119995	42.31599808	97.31322263	2.460712607	0.176424218	0.049640541	96.73119365	3.268806351	0	0	98.10662849	1.3591415	0.416920848	0.117309159	16
Guyana	Upper middle inc	786.559021	26.7859993	95.55480685	1.205244408	1.143069849	2.096878897	93.9284905	1.646193862	1.561274833	2.864040809	100	0	0	0	16
R?union	NAN	895.3079834	99.65900421	100	0	0	0	NAN	NAN	NAN	NAN	NAN	NAN	NAN	NAN	16
Fiji	Upper middle inc	896.4439697	57.24700546	94.30106524	0	3.318602766	2.380331999	89.08802405	0	5.759897938	5.152078012	98.19424406	0	1.495409344	0.310346592	16
Djibouti	Lower middle inc	988.0020142	78.06199646	76.04992021	14.7574817	7.015876051	2.176722038	47.28073293	12.06161014	30.73550468	9.922152249	84.13501493	15.51511107	0.349874003	0	16
Eswatini	Lower middle inc	1160.16394	24.17100143	70.75307095	9.507067163	9.835567931	9.904293959	62.46644874	12.29969513	12.45046093	12.78339519	96.74976305	0.746064473	1.632164244	0.872008229	16

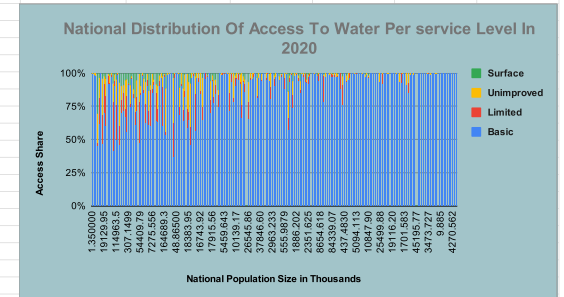
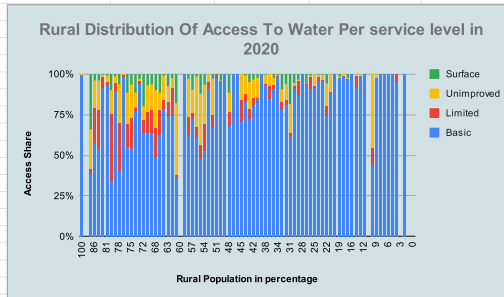
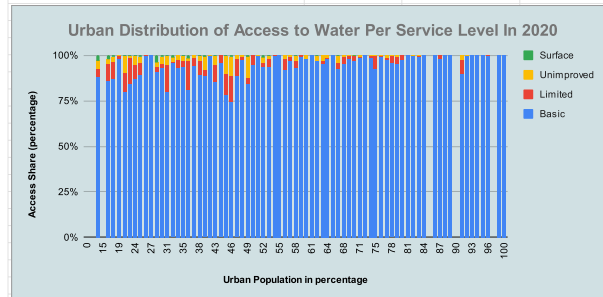
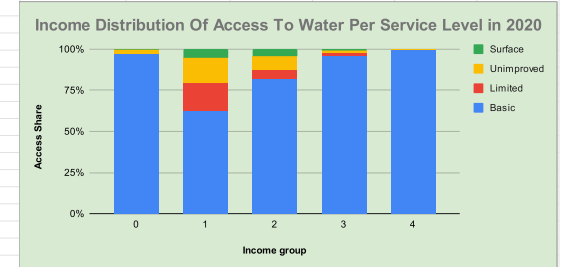
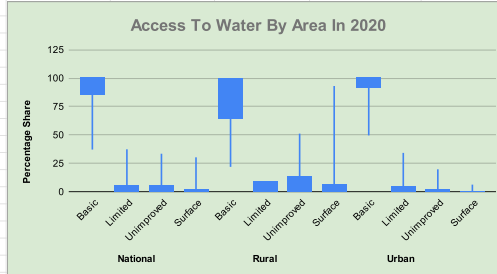
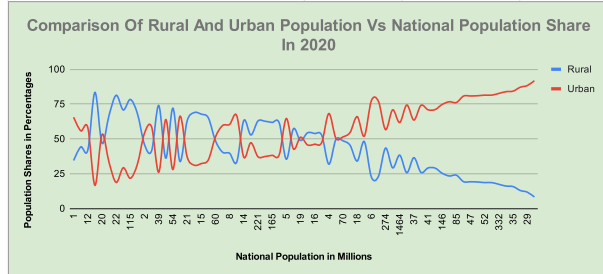
name	income_group	pop_n	pop_u	wat_bas_n	wat_lim_n	wat_unimp_n	wat_sur_n	wat_bas_r	wat_lim_r	wat_unimp_r	wat_sur_r	wat_bas_u	wat_lim_u	wat_unimp_u	wat_sur_u	value_cnt
Cyprus	High income	1207.360962	66.82099915	99.76517318	0	0.234286817	0	99.84576172	0	0.154238284	0	99.72515812	0	0.274841883	0	16
Mauritius	Upper middle inc	1271.766968	40.75999832	99.8662547	0	0.133745301	0	99.82768234	0	0.172317662	0	99.92231522	0	0.077684781	0	16
Timor-Leste	Lower middle inc	1318.442017	31.31999969	85.4956012	1.88586597	8.360029397	4.258503433	80.48779562	2.049364675	11.26233968	6.200500018	96.47695792	1.527338152	1.995703929	0	16
Estonia	High income	1326.53894	69.22900391	99.59078178	0	0.409218223	0	NAN	NAN	NAN	NAN	99.98545421	0	0.014545793	0	16
Trinidad and Tob	High income	1399.490967	53.2140007	98.87517077	1.124829231	0	0	NAN	NAN	NAN	NAN	NAN	NAN	NAN	NAN	16
Bahrain	High income	1701.583008	89.50600433	100	0	0	0	NAN	NAN	NAN	NAN	NAN	NAN	NAN	NAN	16
Latvia	High income	1886.202026	68.31500244	98.78260115	0.682300742	0.535098104	0	98.57922314	0	1.42077686	0	98.87692469	0.998756815	0.124318491	0	16
Guinea-Bissau	Low income	1967.998047	44.19599915	59.01691221	14.03457137	26.6263769	0.322139519	49.8319053	9.285773026	40.31645129	0.565870385	70.61434791	20.03063358	9.340625284	0.014393227	16
Slovenia	High income	2078.931885	55.11800385	99.5	0	0.5	0	NAN	NAN	NAN	NAN	NAN	NAN	NAN	NAN	16
North Macedonia	Upper middle inc	2083.379883	58.48199844	97.74281579	1.63499414	0.574228476	0.047961597	97.46871457	1.505202232	0.910563198	0.11552	97.93740299	1.727136954	0.335460056	0	16
Lesotho	Lower middle inc	2142.251953	29.02799988	72.17603927	10.40592597	12.21725464	5.200780116	63.65035482	13.55843013	15.73132479	7.059890254	93.02090855	2.698211997	3.625530038	0.65534942	16
Gabon	Upper middle inc	2225.728027	90.09200287	85.3419306	7.735263103	6.922808357	NAN	44.74588901	10.51114859	44.7429624	NAN	89.80653917	7.42998076	2.763480072	NAN	16
Botswana	Upper middle inc	2351.625	70.8769989	92.21356307	4.72303897	1.732526476	1.330871481	79.04372386	15.15494718	1.596119156	4.20520981	97.62498058	0.436620032	1.788579159	0.149820228	16
Gambia	Low income	2416.664063	62.58199692	80.9440714	8.597391391	10.35285207	0.109349393	69.18852321	16.49783239	14.24376547	0.069878937	87.96690427	3.873689522	8.026457278	0.132948925	16
Namibia	Upper middle inc	2540.916016	52.03300095	84.27003628	7.08762751	3.740143722	4.902192485	71.25616743	11.97218925	7.081803759	9.689839563	96.26696535	2.584758965	0.659610264	0.488665421	16
Lithuania	High income	2722.291016	68.04599762	98.01334724	0	1.98665276	0	93.78278023	0	6.217219771	0	100	0	0	0	16
Puerto Rico	High income	2860.840088	93.58100128	100	0	0	0	NAN	NAN	NAN	NAN	NAN	NAN	NAN	NAN	16
Albania	Upper middle inc	2877.800049	62.11199951	95.06803883	1.884656092	3.047305081	0	94.09135806	2.305264955	3.603376986	0	95.66380912	1.62808683	2.708104054	0	16
Qatar	High income	2881.060059	99.23500061	99.56810194	0	0.431898064	0	NAN	NAN	NAN	NAN	NAN	NAN	NAN	NAN	16
Jamaica	Upper middle inc	2961.160889	56.31100082	91.0299445	5.367570914	1.864010203	1.738474379	85.39991216	8.490737371	2.568971895	3.540378574	95.39801591	2.944456223	1.317064322	0.34046355	16
Armenia	Upper middle inc	2963.233887	63.31299973	99.97118069	0	0.028819308	0	100	0	0	0	99.95448122	0	0.045518784	0	16
Mongolia	Lower middle inc	3278.291992	68.65699768	85.49562527	2.14642893	6.633366714	5.724579081	61.07075114	3.084170572	17.58078116	18.26429713	96.64596558	1.718335079	1.635699341	0	16
Bosnia and Herz	Upper middle inc	3280.814941	49.02000046	96.11389762	3.823663938	0.062438438	0	97.33333333	2.66666667	0	0	94.8457044	5.026922206	0.127373393	0	16
Uruguay	High income	3473.727051	95.51499939	99.49575756	0.504242441	0	0	95.30083	4.69917	0	0	99.69273444	0.307265562	0	0	16
Georgia	Upper middle inc	3989.175049	59.4529953	97.3481397	0	2.632761379	0.019098923	94.2718842	0	5.703923618	0.024192183	99.44615394	0	0.538220742	0.015625316	16
Republic of Mold	Upper middle inc	4033.962891	42.84900284	90.56996224	1.519776762	7.910260997	0	85.48103812	1.52256302	12.99639886	0	97.35744448	1.516060408	1.126495111	0	16
Croatia	High income	4105.268066	57.55299759	NAN	NAN	NAN	NAN	NAN	NAN	NAN	NAN	100	0	0	0	16
Kuwait	High income	4270.562988	100	100	0	0	0	NAN	NAN	NAN	NAN	NAN	NAN	NAN	NAN	16
Panama	High income	4314.768066	68.41400146	94.37254436	1.873480592	2.262304247	1.491670799	86.32308326	1.791982583	7.162364342	4.722569811	98.08889267	1.911107333	0	0	16
Mauritania	Lower middle inc	4649.660156	55.32699585	71.68104923	13.47689193	14.82032681	0.021732034	49.9113389	18.49039689	31.5496173	0.048646907	89.25869465	9.428808083	1.31249727	0	16
New Zealand	High income	4822.23291	86.6989975	100.0000013	0	0	0	100	0	0	0	100	0	0	0	16
Central African R	Low income	4829.76416	42.19799805	37.20242025	25.68237348	33.53911377	3.576110708	28.10659415	19.4058899	46.37307301	6.114442944	49.66166495	34.27978009	15.95940214	0.099152817	16
Ireland	High income	4937.795898	63.65299988	97.39970651	0	2.600293485	0	98.13492075	0	1.865079247	0	96.97988603	0	3.020113966	0	16
Liberia	Low income	5057.676758	52.08899689	75.26179159	8.700657475	3.488080869	12.54947006	64.10021689	6.537775797	3.383709875	25.97829744	85.52810963	10.69005698	3.58408039	0.197753001	16
Costa Rica	Upper middle inc	5094.11377	80.77099609	99.81053693	0.189459475	3.59E-06	0	99.64625	0.35375	0	0	99.84965286	0.150347143	0	0	16
West Bank and G	Lower middle inc	5101.416016	76.71899414	97.88039722	1.029979486	1.089623295	NAN	98.71555642	0.317400627	0.967042958	NAN	97.62696443	1.246217358	1.126818208	NAN	16
Oman	High income	5106.62207	86.27599335	92.16802469	7.541419893	0.260405204	0.030150217	76.25077991	21.63212113	1.897409218	0.219689738	94.7	5.3	0	0	16
Norway	High income	5421.242188	82.97399139	99.9999955	0	4.50E-06	0	100	0	0	0	100	0	0	0	16
Slovakia	High income	5459.643066	53.75999832	99.78769858	0.212301424	0	0	100	0	0	0	99.60509406	0.394905937	0	0	16
Congo	Lower middle inc	5518.091797	67.82900238	73.78451158	10.46117203	9.559180722	6.195135664	45.72441318	10.6323901	24.40516973	19.23802699	87.09329616	10.37996439	2.517789997	0.008949452	16
Finland	High income	5540.717773	85.51700592	100.0000033	0	0	0	100	0	0	0	100	0	0	0	16
Denmark	High income	5792.203125	88.11600494	100.0000011	0	0	0	100	0	0	0	100	0	0	0	16
Singapore	High income	5850.342773	100	100	0	0	0	NAN	NAN	NAN	NAN	100	0	0	0	16
Turkmenistan	Upper middle inc	6031.187012	52.51600266	100	0	0	0	100	0	0	0	100	0	0	0	16
El Salvador	Lower middle inc	6486.201172	73.44400024	97.94657541	0.207263232	0.315173997	1.530987366	93.45439508	0.780476205	0	5.765128712	99.57087001	0	0.429129994	0	16
Kyrgyzstan	NAN	6524.190918	36.85599899	91.69930522	1.900734111	1.8656487	4.534311965	87.258429	2.606070485	2.954593684	7.180906832	99.30769231	0.692307692	0	0	16
Nicaragua	Lower middle inc	6624.554199	59.01200104	81.7087538	1.506645682	13.53053114	3.254069378	59.10744663	3.520974285	29.78017368	7.5914054	97.40695661	0.107552314	2.244007656	0.241483423	16
Lebanon	Lower middle inc	6825.441895	88.92499542	92.6	7.4	0	0	NAN	NAN	NAN	NAN	NAN	NAN	NAN	NAN	16
Libya	Upper middle inc	6871.287109	80.69100189	99.8915238	0	0.108476201	0	NAN	NAN	NAN	NAN	NAN	NAN	NAN	NAN	16
Bulgaria	Upper middle inc	6948.444824	75.68599701	99.01141694	0	0.988583061	0	97.40128797	0	2.598712031	0	99.5286704	0	0.471329601	0	16
Paraguay	Upper middle inc	7132.529785	62.18299484	99.59346633	0.406530244	3.42E-06	0	99.11122753	0.888772468	0	0	99.88674854	0.113251464	0	0	16
Lao People's De	Lower middle inc	7275.556152	36.29000092	85.21974318	3.566857739	10.62886799	0.584531094	78.47295942	5.598583786	15.0109696	0.917487196	97.06426222	0	2.935737778	0	16
China, Hong Kon	High income	7496.987793	100	100	0	0	0	NAN	NAN	NAN	NAN	100	0	0	0	16
Sierra Leone	Low income	7976.984863	42.92300034	63.76628562	9.023316357	15.5639457	11.64645233	5.221136889	23.14294909	18.88321135	78.41163766	14.07927743	5.485735437	2.023349475	0	16
Togo	Low income	8278.737305	42.79999924	68.58372009	6.065434765	14.16432245	11.18652269	52.11755275	8.187542019	20.7910842	18.90382103	90.58991001	3.229348056	5.307990528	0.872751405	16
Switzerland	High income	8654.618164	73.91500092	100.0000028	0	0	0	100	0	0	0	100	0	0	0	16
Israel	High income	8655.541016	92.58699799	100	0	0	0	100	0	0	0	100	0	0	0	16
Serbia	Upper middle inc	8737.370117	56.44599915	95.29552932	4.244199279	0.443720478	0.016550926	95.84497475	3.545864028	0.571160287	0.038000931	94.87156989	4.783037865	0.345392245	0	16

name	income_group	pop_n	pop_u	wat_bas_n	wat_lim_n	wat_unimp_n	wat_sur_n	wat_bas_r	wat_lim_r	wat_unimp_r	wat_sur_r	wat_bas_u	wat_lim_u	wat_unimp_u	wat_sur_u	value_cnt
Papua New Guin	Lower middle inc	8947.027344	13.34500027	45.34401752	2.128564452	22.15762495	30.36979308	39.07134367	2.429850293	24.43180086	34.06700517	86.07527164	0.172182261	7.390385564	6.362160532	16
Austria	High income	9006.400391	58.7480011	100	0	0	0	100	0	0	0	100	0	0	0	16
Belarus	Upper middle inc	9449.321289	79.48300171	96.53472608	3.37211955	0.093154368	0	98.56412231	0.995597195	0.440280493	0	96.01087362	3.985572644	0.003553732	0	16
Tajikistan	Lower middle inc	9537.641602	27.50599861	81.85241502	2.568363935	3.421857005	12.15736404	76.6435992	3.207143928	4.140706948	16.00854992	95.58062386	0.884814476	1.527628323	2.007293339	16
Hungary	High income	9660.349609	71.94200134	99.99999747	0	2.53E-06	0	100	0	0	0	100	0	0	0	16
United Arab Emir	High income	9890.400391	87.04799652	99.965596	0	0.034404	0	NAN	NAN	NAN	NAN	NAN	NAN	NAN	NAN	16
Honduras	Lower middle inc	9904.608398	58.35899734	95.68922113	0.425620609	3.885158264	0	89.87579955	0.806709508	9.317490946	0	99.83728281	0.153701526	0.009015663	0	16
Sweden	High income	10099.26953	87.97699738	99.82686763	0	0.173132374	0	99.71937474	0	0.280625263	0	99.84155768	0	0.158442316	0	16
Azerbaijan	Upper middle inc	10139.1748	56.39700317	96.04337613	1.04278118	2.913842688	0	90.92579795	2.391535671	6.682666377	0	100	0	0	0	16
Portugal	High income	10196.70703	66.30999756	99.91199367	0	0.088006334	0	99.73877609	0	0.261223912	0	100	0	0	0	16
Jordan	Upper middle inc	10203.13965	91.41799927	98.94030296	0.146214737	0.85364747	0.059834832	97.31147869	0.623946595	2.024714716	0.03986	99.09321259	0.101366941	0.743710471	0.06171	16
Greece	High income	10423.05566	79.71500397	100.0000023	0	0	0	100	0	0	0	100	0	0	0	16
Czech Republic	High income	10708.98242	74.06100464	99.88059167	0	0.119408333	0	99.8175993	0	0.182400697	0	99.90265093	0	0.097349068	0	16
Dominican Repul	Upper middle inc	10847.9043	82.54000092	96.68681192	0.46703865	1.269428783	1.576720644	90.30446437	1.385315508	1.115118127	7.195101991	98.03689158	0.272792036	1.302073396	0.388242992	16
South Sudan	Low income	11193.72852	20.1989994	40.95092717	37.42696287	13.53755519	8.084554762	33.59362881	42.16438068	14.11109616	10.13089435	70.01770445	18.71066092	11.27163464	0	16
Cuba	Upper middle inc	11326.61621	77.19400024	97.00269616	1.471384542	1.252811506	0.273107796	94.38665114	2.591752445	1.905972935	1.115623477	97.77557664	1.1403859	1.059840374	0.024197084	16
Haiti	Lower middle inc	11402.5332	57.08799744	66.6953084	9.814543652	23.49014795	0	42.8457001	13.25598695	43.89831295	0	84.62262129	7.227673879	8.149704835	0	16
Belgium	High income	11589.61621	98.07899475	99.99999645	0	3.55E-06	0	100	0	0	0	100	0	0	0	16
Bolivia (Plurinatic	Lower middle inc	11673.0293	70.1230011	93.39007163	0.13659053	1.575010843	4.898326997	79.93664283	0.244736408	3.954133693	15.86448707	99.12211832	0.090513289	0.561345381	0.226023011	16
Tunisia	Lower middle inc	11818.61816	69.58600079	97.54330899	1.63135067	0.825340338	0	93.93623193	3.351687357	2.71208071	0	99.12119763	0.878802368	0	0	16
Burundi	Low income	11890.78125	13.70800018	62.20712225	19.43969314	14.75825969	3.594924913	57.68576527	21.25148213	16.89675238	4.166000219	90.66911086	8.034462869	1.296426269	0	16
Benin	Lower middle inc	12123.19824	48.4149971	65.41412299	9.317535586	21.97254088	3.295800547	58.05226799	12.70520504	23.97796833	5.264558634	73.25800004	19.83580681	1.198136794	0	16
Rwanda	Low income	12952.20898	17.43200111	60.41450115	22.3207193	13.15480415	4.109975401	55.64246823	25.08014133	14.77886772	4.498522714	83.0175993	9.250506251	5.462303057	2.269591394	16
Guinea	Low income	13132.79199	36.875	63.96178874	21.2815915	6.296119406	8.460500354	50.74817899	26.14432944	9.704719143	13.40277243	86.58169007	12.95724153	0.461068398	0	16
Zimbabwe	Lower middle inc	14862.92676	32.24200058	62.66645761	14.1975397	16.27785545	6.858147242	48.28242885	18.59098467	23.01364655	10.11293992	92.89512895	4.964517757	2.122298674	0.018054615	16
Somalia	Low income	15893.21875	46.14099884	56.47697339	17.74019956	13.41740303	2.401784021	37.07586282	36.64324958	21.82149546	4.459392143	79.12330574	17.26991556	3.606778703	0	16
Chad	Low income	16425.85938	23.52000046	46.18753479	14.74028929	31.56245714	7.509718784	37.57521525	14.35396111	38.52496761	9.545856027	74.19222309	15.99651381	8.922452721	0.888810384	16
Cambodia	Lower middle inc	16718.9707	24.23200035	71.21988497	13.90222204	5.677218558	9.200674434	65.06715583	15.51772278	7.492899307	11.92222209	90.45807717	8.85091472	0	0.691008114	16
Senegal	Lower middle inc	16743.92969	48.12200165	84.90523779	2.387217509	12.60781566	0.09972904	75.2429282	4.052382433	20.51245174	0.192237631	95.32170094	0.592083657	4.086215402	0	16
Netherlands	High income	17134.87305	92.23600006	99.99999929	0	7.12E-07	0	100	0	0	0	100	0	0	0	16
Syrian Arab Repi	Low income	17500.65625	55.47500229	93.92585718	5.873730768	0.200412054	0	92.082745	7.917255	0	0	95.40516436	4.233570117	0.361265525	0	16
Ecuador	Upper middle inc	17643.06055	64.16600037	95.35976356	0.003451463	2.604485389	2.032299589	87.05074495	0.009631811	7.26819549	5.671427747	100	0	0	0	16
Guatemala	Upper middle inc	17915.56641	51.83599854	94.00642827	1.034150511	3.215911815	1.743509404	90.1193298	1.849169999	4.583438691	3.448061508	97.61816944	0.276866006	1.94525887	0.159705685	16
Zambia	Low income	18383.95508	44.6289978	65.41238357	6.15393902	21.57684071	6.856836706	48.22728833	8.331703613	31.60865444	11.83235362	86.73385466	3.451996194	9.130414105	0.683735046	16
Kazakhstan	Upper middle inc	18776.70703	57.67100143	95.43497032	1.941425039	2.545956934	0.077647705	91.93925234	1.862616064	6.014693049	0.183438544	98.00073133	1.999268673	0	0	16
Chile	High income	19116.20898	87.72699738	99.99999872	0	1.28E-06	0	100	0	0	0	100	0	0	0	16
Malawi	Low income	19129.95508	17.42700005	70.04772851	21.95081497	5.776304407	2.22515211	66.58504376	24.41415803	6.383874146	2.616924066	86.45469821	10.27894825	2.897503996	0.368849545	16
Romania	High income	19237.68164	54.19400024	100	0	0	0	100	0	0	0	100	0	0	0	16
Mali	Low income	20250.83398	43.90900421	82.54729103	3.854734527	12.24697135	1.35100309	72.08089521	3.78241223	21.72810084	2.408591717	95.91745475	3.947121723	0.135423531	0	16
Burkina Faso	Low income	20903.27734	30.60700035	47.21485446	31.2730034	21.15863263	0.353509502	32.7182589	38.62690254	28.3404457	0.314392863	80.08191854	14.60004919	4.875836487	0.442195781	16
Sri Lanka	Lower middle inc	21413.25	18.71299934	92.22757937	0.59545815	5.348927064	1.82803542	90.5374357	0.703209904	6.510488612	2.248865782	99.56938019	0.12739779	0.30322202	0	16
Niger	Low income	24206.63672	16.62599945	46.91179747	21.6538987	27.02751244	4.406791392	39.15415932	23.98774039	31.99150648	4.866593813	85.81383976	9.950440829	2.13468778	2.101031634	16
Australia	High income	25499.88086	86.24099731	99.96981182	0	0.030188179	0	100	0	0	0	99.965	0	0.035	0	16
Democratic Peop	Low income	25778.81445	62.38100052	93.84384303	0.683131187	5.20969278	0.263333006	88.75362488	0.356440261	10.18993486	0.7	96.91351044	0.88014288	2.206346677	0	16
C?te d'Ivoire	Lower middle inc	26378.27539	51.70599747	70.90907039	8.935421702	14.19244161	5.963066293	55.72244686	13.34316829	23.17527956	7.759105289	85.09355329	4.818535156	5.80236656	4.285544994	16
Cameroon	Lower middle inc	26545.86328	57.56000519	65.72041818	12.87474863	15.00100626	6.403826927	43.52758112	12.67259943	30.12380645	13.676013	82.08358486	13.02379677	3.850701351	1.041917019	16
Madagascar	Low income	27691.01953	38.53400004	53.38588491	2.71797298	32.31145967	11.58468244	36.40642028	1.601776163	43.95389345	18.03791011	80.47000694	4.498430298	13.74049434	1.291068417	16
Venezuela (Boliv	NAN	28435.94336	88.27899933	93.68580071	0.470782918	5.843416373	NAN	NAN	NAN	NAN	NAN	NAN	NAN	NAN	NAN	16
Nepal	Lower middle inc	29136.80859	20.57600021	90.07454179	3.979825725	4.699081176	1.246551314	90.20327165	4.207348246	4.269023951	1.320356149	89.57763316	3.101581411	6.359123168	0.961662259	16
Yemen	Low income	29825.96875	37.90799713	60.66356984	28.9627418	7.77785276	2.595835594	50.68133437	33.53021373	11.60782393	4.180627978	77.01412934	21.48137937	1.504491286	0	16
Ghana	Lower middle inc	31072.94531	57.34899902	85.79099665	6.586062113	2.812216176	4.810725058	71.89275005	11.93454827	4.999356483	11.17334519	96.12725952	2.608342455	1.185613803	0.078784218	16
Mozambique	Low income	31255.43555	37.0739975	63.36942563	9.975784507	16.72614511	9.928644759	48.8666865	12.64088359	23.6862564	14.80617352	87.98504792	5.452291027	4.912684644	1.649976404	16
Malaysia	Upper middle inc	32365.99805	77.15999603	97.09990707	0.354539687	2.545553241	NAN	90.19744812	0.544451397	9.258100478	NAN	99.14309591	0.298324261	0.468579832	0.09	16
Angola	Lower middle inc	32866.26953	66.82499695	57.16773762	9.287349919	19.45082266	14.09408712	27.80822861	8.740488389	22.93315258	40.51813242	71.74314862	9.558837489	17.72203473	0.975979163	16
Peru	Upper middle inc	32971.84766	78.2970047	93.13936621	0.849559351	4.150468349	1.860606087	80.79943849	1.596943771	9.12691163	7.990926578	96.55984408	0.642393236	2.636408693	0.161353995	16
Uzbekistan	Lower middle inc	33469.19922	50.41599655	97.82878485	0	0.22384422	1.947370925	96.07258236	0	0	0	99.55600556				

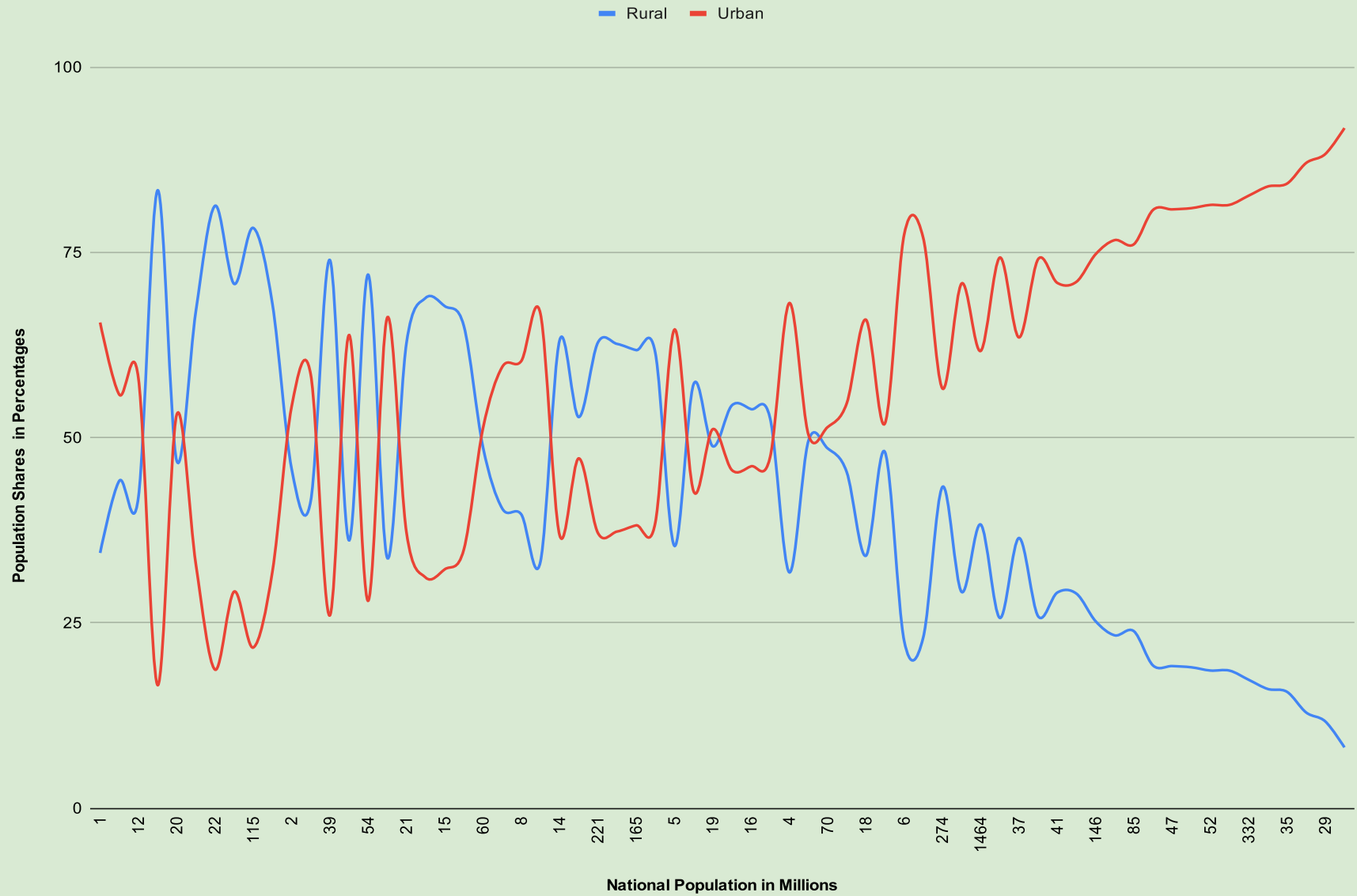
name	income_group	pop_n	pop_u	wat_bas_n	wat_lim_n	wat_unimp_n	wat_sur_n	wat_bas_r	wat_lim_r	wat_unimp_r	wat_sur_r	wat_bas_u	wat_lim_u	wat_unimp_u	wat_sur_u	value_cnt
Canada	High income	37742.15625	81.56200409	99.22181066	0	0.778189337	0	99.0604959	0	0.939504101	0	99.25827766	0	0.741722337	0	16
Poland	High income	37846.60547	60.04300308	99.96659155	0	0.033408445	0	100	0	0	0	99.94435484	0	0.055645161	0	16
Afghanistan	Low income	38928.33984	26.02599907	75.09141325	1.447541688	14.56026288	8.900782174	66.32791521	1.956824851	19.68294895	12.03231098	100	0	0	0	16
Iraq	Upper middle inc	40222.50391	70.89299774	98.35990325	0.89216035	2.43E-06	0.747933971	94.83114678	2.599251339	0	2.569601877	99.80873103	0.19126897	0	0	16
Ukraine	Lower middle inc	43733.75781	69.60800171	93.92828195	5.671978717	0.075904501	0.323834836	100	0	0	0	91.27727011	8.14845779	0.109045653	0.465226445	16
Sudan	Low income	43849.26953	35.25299835	60.4486756	26.67001975	3.650217875	9.231086774	53.19902707	27.45764451	5.637660008	13.70566842	73.76365956	25.22343986	0	1.012900581	16
Algeria	Lower middle inc	43851.04297	73.73300171	94.43732996	4.985880842	0.531836664	0.044952533	90.03753791	8.79672214	0.994603028	0.171136926	96.00473586	3.628288591	0.366975548	0	16
Argentina	Upper middle inc	45195.77734	92.11100006	NAN	NAN	NAN	NAN	NAN	NAN	NAN	NAN	99.79042065	0	0.20957935	0	16
Uganda	Low income	45741	24.95400047	55.85504921	27.28286	12.16590654	4.696184252	48.23118958	31.78469426	14.07616061	5.907955546	78.7828518	13.74416783	6.421044133	1.051936238	16
Spain	High income	46754.78125	80.80999756	99.92561261	0	0.074387391	0	100	0	0	0	99.90794521	0	0.092054795	0	16
Colombia	Upper middle inc	50882.88281	81.42499542	97.49165711	0.186152159	0.953616223	1.368574512	86.76707282	0.731228202	5.13386897	7.367830005	99.9381928	0.0618072	0	0	16
Republic of Korea	High income	51269.18359	81.41400146	99.93139665	0	0.068603353	0	NAN	NAN	NAN	NAN	NAN	NAN	NAN	NAN	16
Kenya	Lower middle inc	53771.30078	20.79499893	61.63289158	9.54187005	9.780087524	19.04515084	51.77997893	11.56900419	12.51911322	24.13190366	86.97523145	4.327944725	2.73514263	5.961681193	16
Myanmar	Lower middle inc	54409.79297	31.14100075	83.71819191	1.595436949	5.10942478	9.576946362	78.42256469	2.316962142	6.592393694	12.66807947	95.42788606	0	1.830283006	2.741830931	16
South Africa	Upper middle inc	59308.69141	67.35400391	93.88505744	2.772736186	1.410816657	1.931389712	83.32948118	6.977359359	3.776999287	5.916160173	99.00126484	0.734785403	0.263949755	0	16
United Republic of Tanzania	Lower middle inc	59734.21484	35.22700119	60.71679759	11.29007067	14.51775136	13.47538038	45.44696534	13.98368881	21.21996133	19.34938452	88.7939249	6.337231166	2.194178786	2.674665152	16
Italy	High income	60461.82813	71.03899384	99.91703407	0	0.082965926	0	NAN	NAN	NAN	NAN	NAN	NAN	NAN	NAN	16
France	High income	65273.51172	80.97499847	99.9999985	0	1.50E-06	0	100	0	0	0	100	0	0	0	16
United Kingdom	High income	67886.00781	83.90299988	99.99999856	0	1.44E-06	0	100	0	0	0	100	0	0	0	16
Thailand	Upper middle inc	69799.97656	51.43000031	100	0	0	0	100	0	0	0	100	0	0	0	16
Germany	High income	83783.94531	77.45300293	100.0000023	0	0	0	100	0	0	0	100	0	0	0	16
Iran (Islamic Republic of)	Lower middle inc	83992.95313	75.87400055	97.48263633	1.938311229	0.513797363	0.065255082	93.82873538	4.297948765	1.602839669	0.270476191	98.64448672	1.188006671	0.167506608	0	16
Turkey	Upper middle inc	84339.07031	76.10500336	97.01426916	2.023078075	0.737674955	0.224977809	96.02516977	2.684574639	0.788255591	0.502	97.32481873	1.815385203	0.721796963	0.138	16
Democratic Republic of the Congo	Lower middle inc	89561.40625	45.63800049	45.95212696	13.44122447	32.54231607	8.064332495	21.98279234	12.68294146	51.21598167	14.11828453	74.50335478	14.34445818	10.29905862	0.853128413	16
Viet Nam	Lower middle inc	97338.58594	37.34000015	96.88435687	0	3.115643126	0	95.51453844	0	4.48546156	0	99.18304001	0	0.816959987	0	16
Egypt	Lower middle inc	102334.4063	42.78300095	99.44017596	0.237609109	0.322214927	0	99.33283515	0.335941822	0.331223032	0	99.5837311	0.106101207	0.310167694	0	16
Philippines	Lower middle inc	109581.0859	47.40799713	94.10903456	2.856486137	3.034479307	0	91.06193322	3.959520428	4.978546347	0	97.4893325	1.632836465	0.877831036	0	16
Ethiopia	Low income	114963.5859	21.69499969	49.61557274	26.74071964	18.63506013	5.008647486	40.03013919	30.18668334	23.49561327	6.287564203	84.21282816	14.30300858	1.091582355	0.392580896	16
Japan	High income	126476.4609	91.78199768	99.07891245	0	0.921087547	0	NAN	NAN	NAN	NAN	NAN	NAN	NAN	NAN	16
Mexico	Upper middle inc	128932.75	80.73099518	99.67956828	0	0.320431717	0	98.33706893	0	1.662931067	0	100	0	0	0	16
Russian Federation	Upper middle inc	145934.4531	74.75400543	96.99254807	0.621996377	2.38545555	NAN	91.54410196	1.583163513	6.872734531	NAN	98.83259961	0.297389969	0.670010424	0.2	16
Bangladesh	Lower middle inc	164689.3906	38.17700195	97.69796025	1.156425878	0.4626557	0.682958174	97.88023776	0.85810498	0.316480241	0.945177015	97.40277797	1.639520121	0.699375215	0.258326693	16
Nigeria	Lower middle inc	206139.5938	51.95800018	77.60905338	4.979399343	11.79691148	5.614635794	61.65821003	7.128924583	20.92487535	10.28799004	92.35770519	2.99188065	3.356908786	1.29350537	16
Brazil	Upper middle inc	212559.4063	87.07299805	99.32085299	0.126549004	0.55259801	NAN	95.94525953	0.978950915	3.075789551	NAN	99.82200131	0	0.177998695	0	16
Pakistan	Lower middle inc	220892.3281	37.16500092	90.14896508	3.822279525	4.413307574	1.61544782	88.59986076	3.852278117	5.174596509	2.373264617	92.76804985	3.771561162	3.126184571	0.334204422	16
Indonesia	Lower middle inc	273523.625	56.64099884	92.41534961	0.855474634	5.553871666	1.175304087	85.66796238	1.17809123	10.61491462	2.539031772	97.58051207	0.608509835	1.679615139	0.131362959	16
United States of America	High income	331002.6563	82.66400146	99.88352668	0	0.116473318	0	99.67078734	0	0.329212663	0	99.92814447	0	0.07185553	0	16
India	Lower middle inc	1380004.375	34.9260025	90.48952503	4.983602562	3.963153945	0.563718463	88.78250313	5.902210054	4.57637573	0.738911086	93.6700363	3.272056027	2.820607523	0.237300154	16
China	Upper middle inc	1463140.5	61.71308899	94.26111059	0.81472133	4.725451938	0.198716144	89.66123351	1.832679086	8.506807409	0	97.11488267	0.183178493	2.37993884	0.322	16

Data Insights and Report

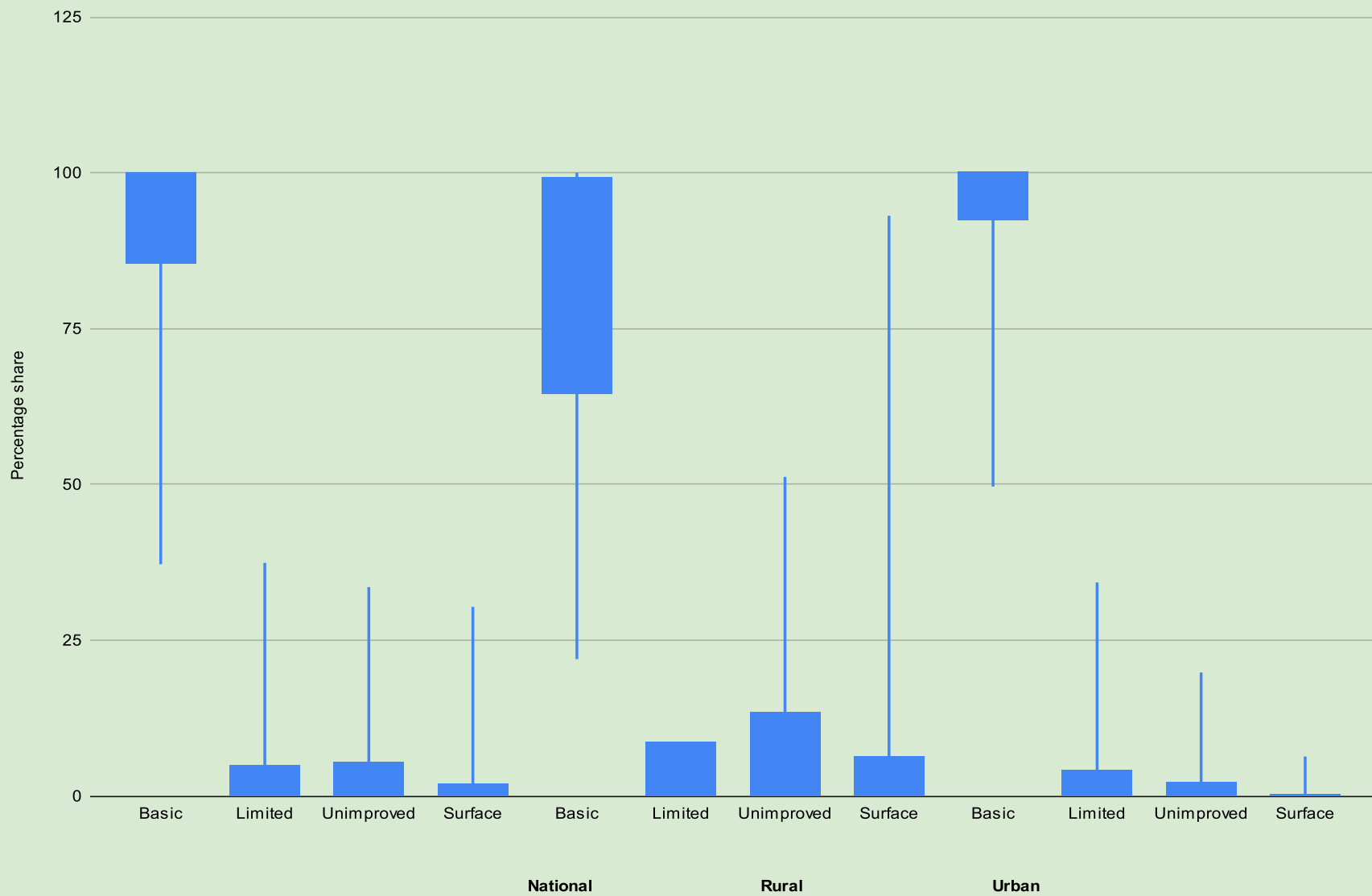
Total national population	7,786,695,108.00
Estimated World population	7,821,000,000.00
Total Urban Population	4,375,308,462.55
Estimated World Urban Population Size	4,301,550,000.00
Estimated Urban Population Share of World Population	55.00%
Urban Population share of the World Population	56.19%
% difference in Estimated and World Urban Population	1.70%
% difference in Estimated and Total World Population	0.44%

[illegible]

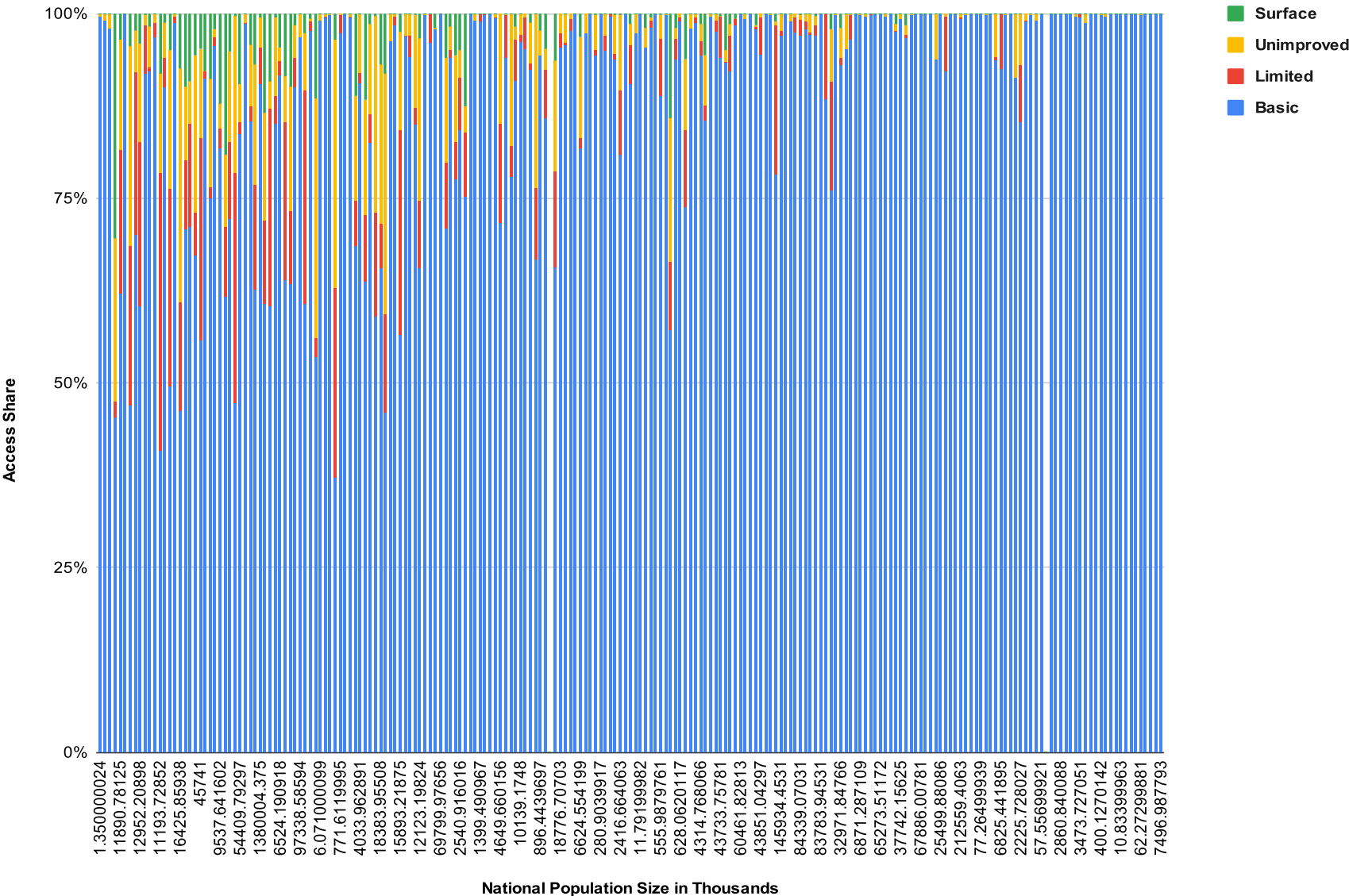
Comparison of Rural and Urban Population vs National Population Share 2020



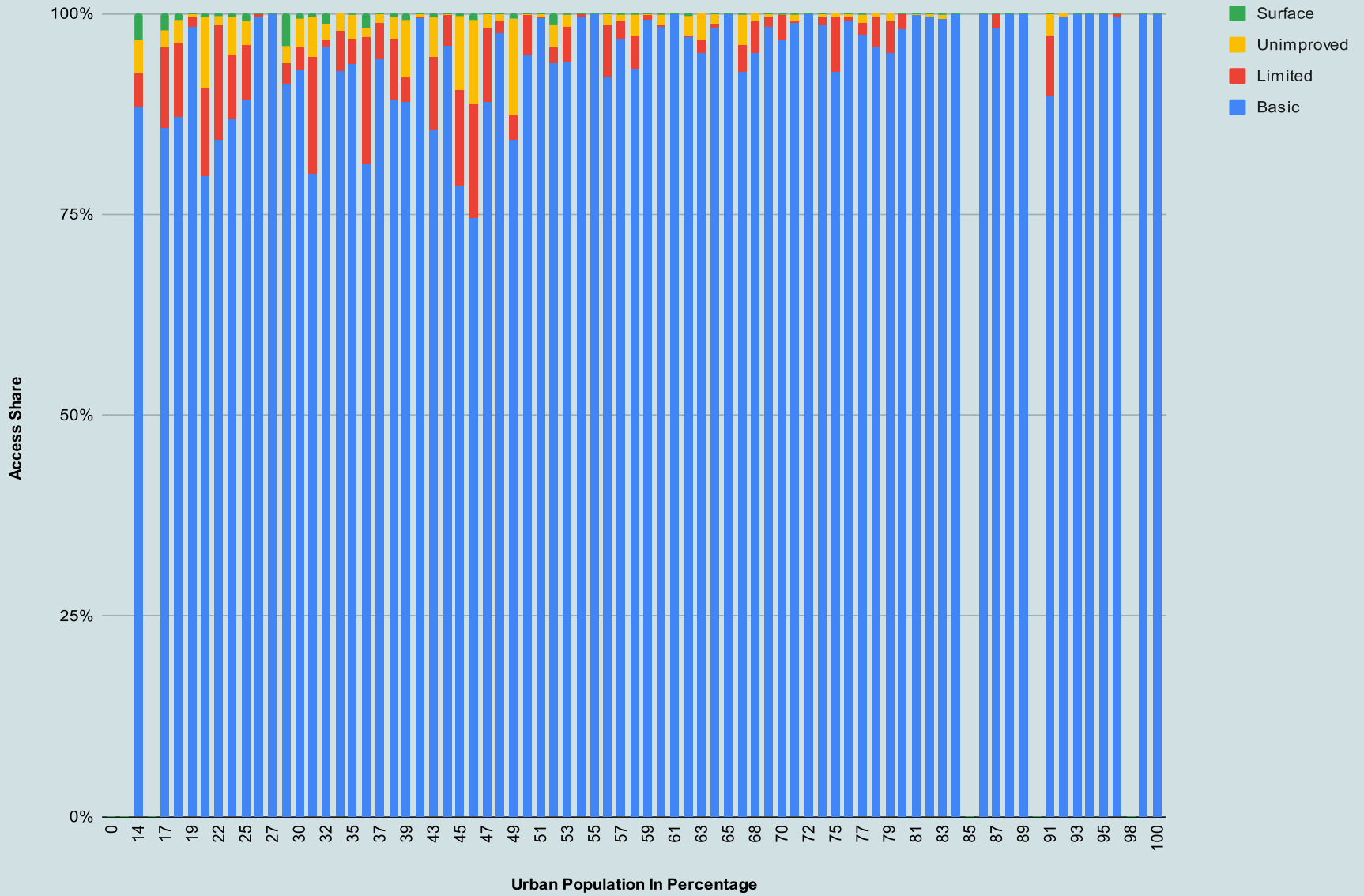
Access To Water By Area In 2020



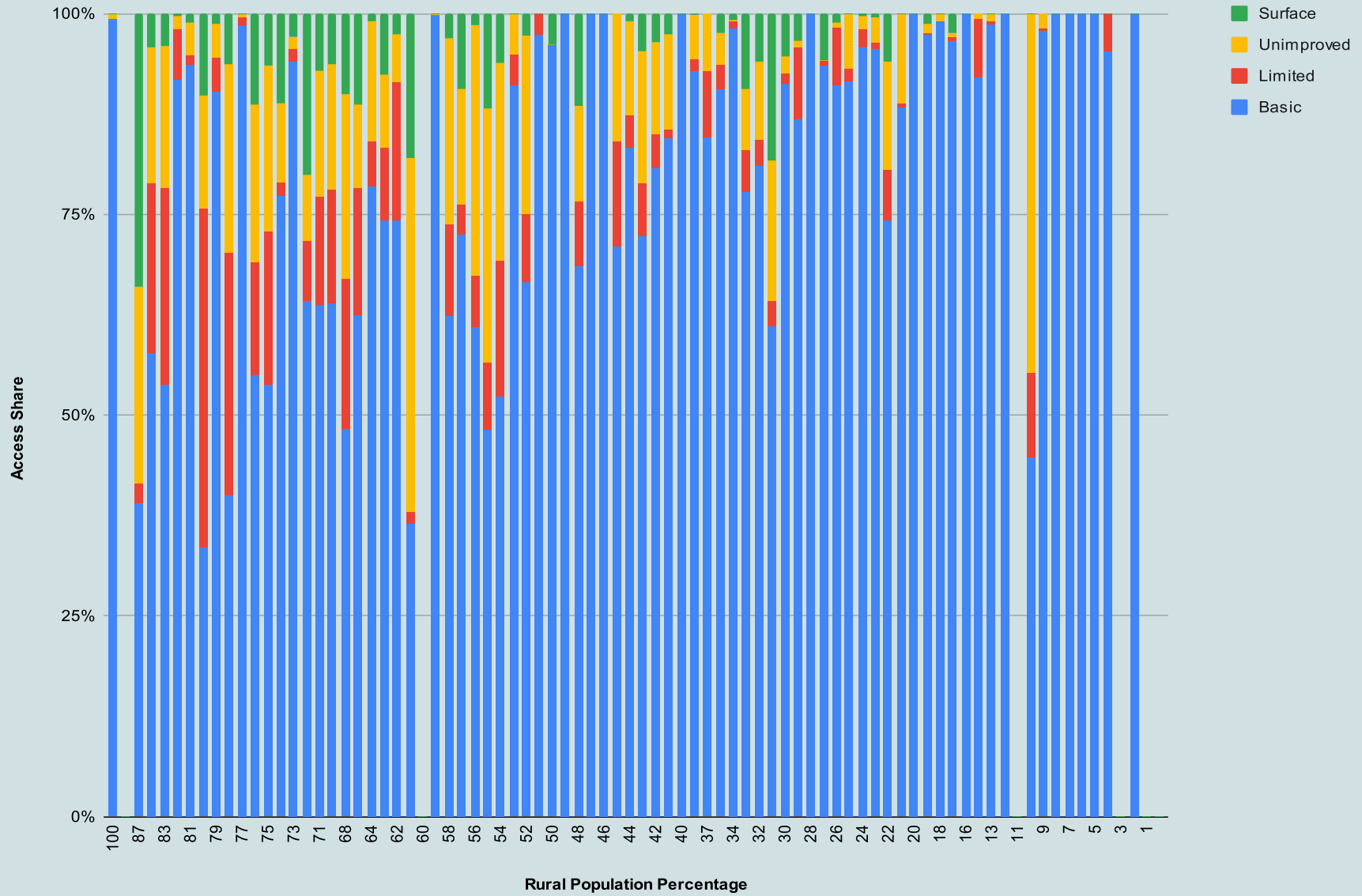
National Distribution Of Access To Water Per Service Level In 2020



Urban Distribution Of Access To Water Per Service Level In 2020



Rural Distribution Of Access To Water Per Service Level In 2020



income_group	a	SUM of pop_n	AVERAGE of pop	AVERAGE of wa	AVERAGE of wa	AVERAGE of wa	AVERAGE of wa
0		37,264.34	61.46	97.18	0.15	2.39	0.32
1		590,425.16	36.04	62.82	16.55	15.21	5.42
2		3,399,310.23	48.79	82.21	5.69	7.90	4.29
3		2,547,619.31	64.69	96.43	1.56	1.48	0.57
4		1,212,076.07	79.36	99.56	0.18	0.24	0.02
Grand Total		7,786,695.11	61.89	89.86	3.87	4.42	1.92

WHERE 0= NAN

1= Low Income

2= Lower Middle Income

3= Upper Middle Income

4= High Income

