

blinkit

India's Last Minute App

Brajendra Singh

Total Sales

No of Items

Avg Sales

Avg Rating

FILTER PANEL

Outlet Location Type

All

Outlet Size

All

Item Type

All

1.20M

TOTAL SALES

3.92

Avg Rating

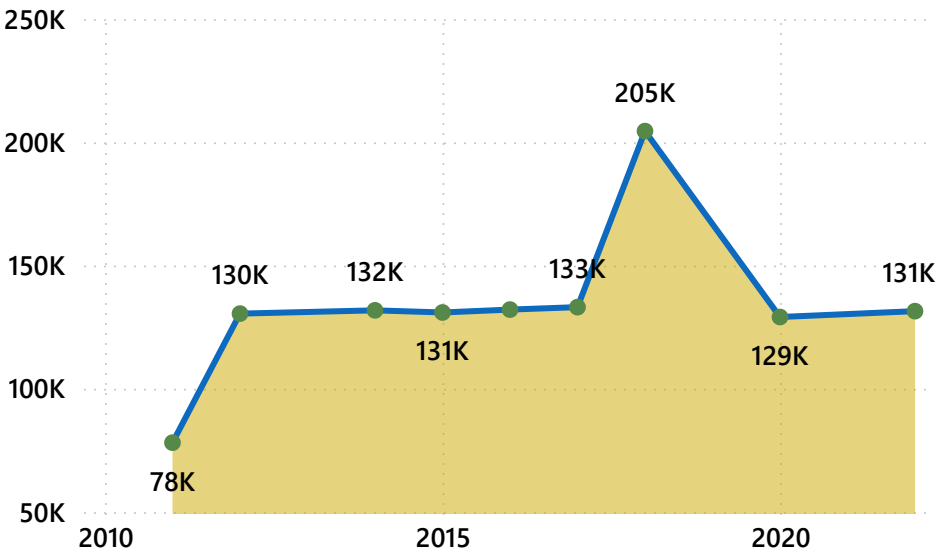
140.99

Avg Sales

8523

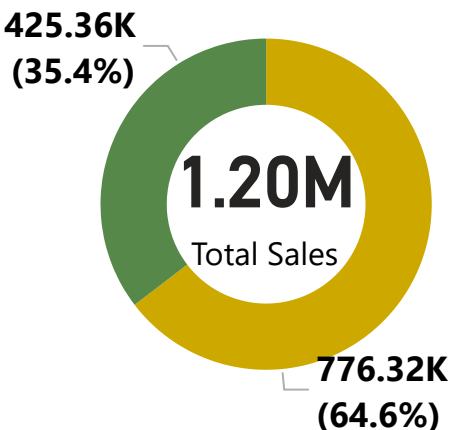
No of Items

Outlet Establishment



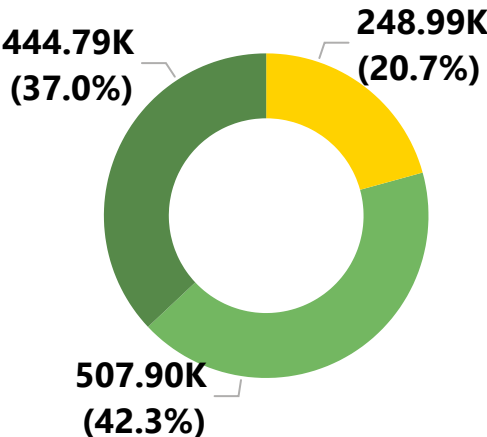
Fat Content

Low Fat Regular



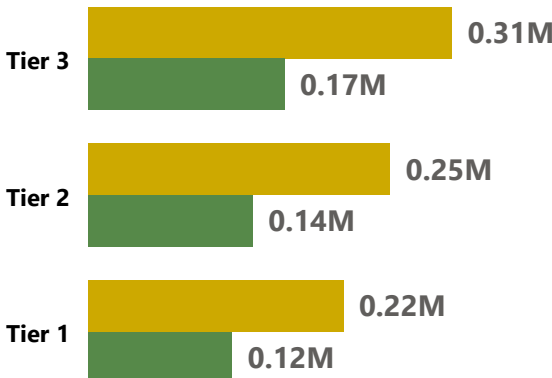
Outlet Size

High Medium Small



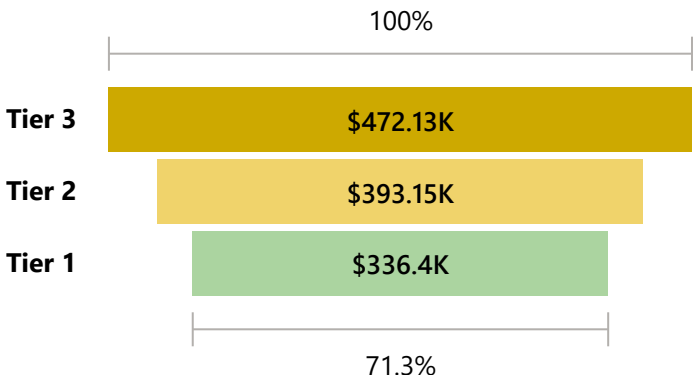
Fat By Outlet

Low Fat Regular



| Outlet Type | Total Sales | No of Items | Avg Sales | Avg Rating | Item Visibility |
|-------------------|-------------|-------------|-----------|------------|-----------------|
| Supermarket Type1 | 787.55K | 5577 | 141.21 | 3.92 | 338.65 |
| Grocery Store | 151.94K | 1083 | 140.29 | 3.93 | 113.57 |
| Supermarket Type2 | 131.48K | 928 | 141.68 | 3.93 | 56.62 |
| Supermarket Type3 | 130.71K | 935 | 139.80 | 3.91 | 54.80 |
| Total | 1,201.68K | 8523 | 140.99 | 3.92 | 563.64 |

Outlet Location



Item Type

