

Employee Presence Insights

91.83%

Presence %

10.00%

WFH %

1.10%

SL %

Name	Presence %	WFH %	SL %
Gregory Carr	52.38%	100.00%	0.00%
Ayanna Atkins	58.93%	9.09%	10.71%
Kaylah Schultz	69.64%	25.64%	0.00%
Roman Colon	71.43%	20.00%	0.00%
Trystan Ortega	72.22%	0.00%	1.85%
Madelynn Gray	75.00%	11.11%	5.21%
Ana Little	76.36%	0.00%	1.82%
Zaiden Wheeler	80.00%	100.00%	0.00%
Finnegan Gilbert	81.40%	8.57%	0.00%
Emma Freeman	82.14%	8.70%	6.25%
Miya Hampton	83.04%	3.23%	1.79%

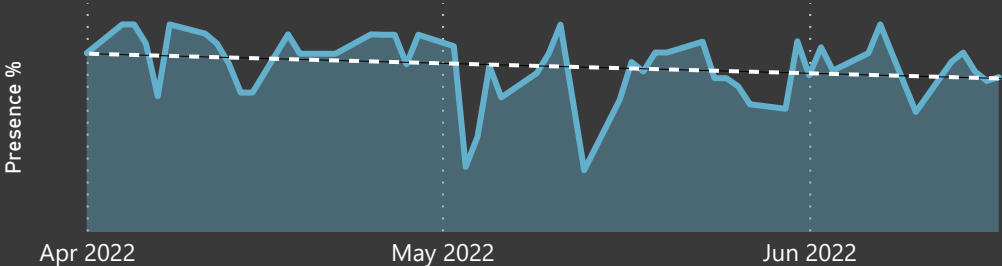
Name	April 1, 2022	April 4, 2022	April 5, 2022
Aditya Walls			
Adriel Pace	P	P	P
Adyson Moyer	P	P	P
Alexander Davenport			
Alyson Huber			
Ana Little	P	P	HPL
Andrew Cummings	P	P	P
April Ayers	P	P	P
Athena Rios			
Ayanna Atkins	WFH	P	P
Bo Cordova	P	P	P

Apr

May

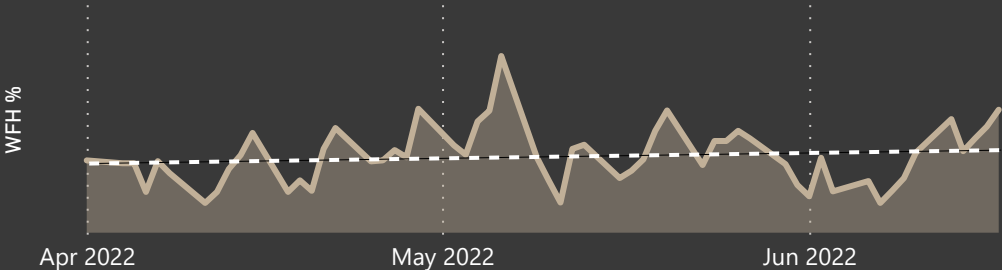
Jun

Presence % by Date



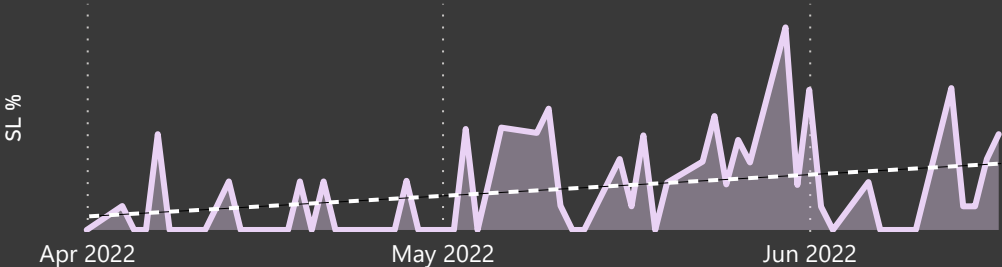
Day of Week	Presence %
Mon	93.21%
Tue	93.03%
Wed	92.11%
Thu	90.72%
Fri	90.19%

WFH % by Date



Day of Week	WFH %
Fri	13.01%
Thu	11.51%
Mon	8.77%
Wed	8.43%
Tue	8.11%

SL % by Date



Day of Week	SL %
Mon	1.62%
Tue	1.22%
Thu	1.05%
Wed	0.93%
Fri	0.70%