

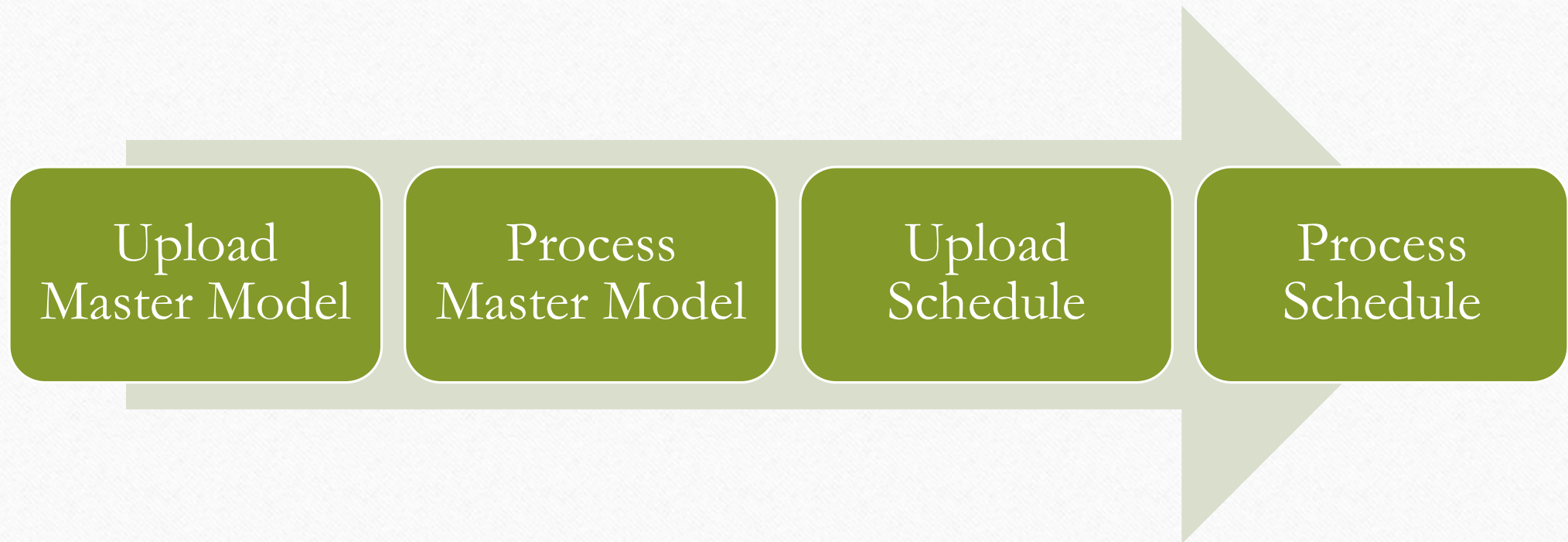
# Manual Book Big System

---

Board ID Generator System

# Global work flow

---





## Model Master

+ ADD **↑ UPLOAD** ▶ PROCESS

1

		Model Name	PWBNO	PWB Name	Process	cavity	Side	Code
		Search	Search	Search	Search	Search	Search	Search
1	✖	ⓘ	NMZK-W68...	J7J-0391-00	OPERATIO...	DM1	1	00055
2	✖	ⓘ	DNX9180SMN	J7J-0336-10	OPERATIO...	DM1	1	00054
3	✖	ⓘ	DNX9180DA...	J7J-0336-10	OPERATIO...	DM1	1	00053
4	✖	ⓘ	DDX9018DA...	J7J-0336-10	OPERATIO...	DM1		
5	✖	ⓘ	DDX918WS...	J7J-0290-00	OPERATIO...	DM1		
6	✖	ⓘ	DDX918WS...	J7J-0290-00	OPERATIO...	DM1		
7	✖	ⓘ	DNX995SKN	J7J-0336-10	OPERATIO...	DM1		
8	✖	ⓘ	DNX9180DA...	J7J-0336-10	OPERATIO...	DM1		
9	✖	ⓘ	DNX875SKN	J7J-0336-10	OPERATIO...	DM1		
10	✖	ⓘ	DMX905SKN	J7J-0336-10	OPERATIO...	DM1		
11	✖	ⓘ	DDX9905SKN	J7J-0336-10	OPERATIO...	DM1		
12	✖	ⓘ	KXME502W...	J7K-0263-10	VIDEO UNIT	DM2		
13	✖	ⓘ	A9K5-V6-65...	J7K-0263-10	VIDEO UNIT	DM2		
14	✖	ⓘ	DDX6018BT...	J7K-0260-00	MOTOR	DM2		
15	✖	ⓘ	DPX5000BT...	J7K-0239-10	SWITCH	DM2		
16	✖	ⓘ	KD-R491M...	J7K-0320-00	SWITCH	DM1		
17	✖	ⓘ	DDX6018BT...	J7K-0260-00	MOTOR	DM2		

Page 1 of 5 | Displaying 1 - 25 of 114

Klik tombol upload pada module master

Pilih file master untuk di upload. Lalu klik upload.

2

+ ADD **↑ UPLOAD** ▶ PROCESS

		Model Name	PWBNO	PWB Name	Process	cavity	Side	Code
		Search	Search	Search	Search	Search	Search	Search
1	✖	ⓘ	NMZK-W68...	J7J-0391-00	OPERATIO...	DM1	1	00055
2	✖	ⓘ	DNX9180SMN	J7J-0336-10	OPERATIO...	DM1	1	00054
3	✖	ⓘ	DNX9180DA...	J7J-0336-10	OPERATIO...	DM1	1	00053
4	✖	ⓘ	DDX9018DA...	J7J-0336-10	OPERATIO...	DM1		00052
5	✖	ⓘ	DDX918WS...	J7J-0290-00	OPERATIO...	DM1		00051
6	✖	ⓘ	DDX918WS...	J7J-0290-00	OPERATIO...	DM1		00050
7	✖	ⓘ	DNX995SKN	J7J-0336-10	OPERATIO...	DM1		0004f
8	✖	ⓘ	DNX9180DA...	J7J-0336-10	OPERATIO...	DM1		0004e
9	✖	ⓘ	DNX875SKN	J7J-0336-10	OPERATIO...	DM1		0004d
10	✖	ⓘ	DMX905SKN	J7J-0336-10	OPERATIO...	DM1		0004c
11	✖	ⓘ	DDX9905SKN	J7J-0336-10	OPERATIO...	DM1		0004b
12	✖	ⓘ	KXME502W...	J7K-0263-10	VIDEO UNIT	DM2		00042
13	✖	ⓘ	A9K5-V6-65...	J7K-0263-10	VIDEO UNIT	DM2		00041
14	✖	ⓘ	DDX6018BT...	J7K-0260-00	MOTOR	DM2	1	00040
15	✖	ⓘ	DPX5000BT...	J7K-0239-10	SWITCH	DM2	1	0003f
16	✖	ⓘ	KD-R491M...	J7K-0320-00	SWITCH	DM1	1	0004a
17	✖	ⓘ	DDX6018BT...	J7K-0260-00	MOTOR	DM2	1	00040

Page 1 of 5 | Displaying 1 - 25 of 114

Model Upload Form

Model .csv:  **Select Model (.csv file)...**

**upload**

# Data Format To Upload

	A	B	C	D	E	F
1	name	pwbname	process	pwbno	cavity	side
2	A9K2-V6-650	DTV	DM2	LVB11185-001A	1	B
3	A9K2-V6-650	FRONT	DM1	LVB11226-001A	1	A
4	A9K2-V6-650	FRONT	DM2	LVB11226-001A	1	B
5	A9K2-V6-650	GPS	DM1	LVB11051-002A	1	A
6	A9K2-V6-650	MAIN	DM1	LVB11224-001B	1	A
7	A9K2-V6-650	MAIN	DM2	LVB11224-001B	1	B
8	A9K2-V6-650	NAVI	DM1	LVB11183-001A	1	A
9	A9K2-V6-650	NAVI	DM2	LVB11183-001A	1	B
10	A9K2-V6-650	PANEL	DM1	LVB11184-001A	1	A
11	A9K2-V6-650	PANEL	DM2	LVB11184-001A	1	B
12						
13						
14						
15						

1. Data yang diupload berformat .txt atau .csv dengan comma delimited value
2. Kolom header yang diperlukan diantaranya : name, pwbname, process, pwbno, cavity, & side
3. Urutan header tidak masalah, tapi title nya harus sama persis penulisannya.

## PROCESS GENERATE CODE MASTER MODEL

### Generate Code Di Master Model

Klik pada tombol Process di tab Bar.

Model Master

[+ ADD](#) [↑ UPLOAD](#) **▶ PROCESS**

No		Model Name	PWBNO	PWB Name	Process	cavity	Side	Code
		Search	Search	Search	Search	Search	Search	Search
1	✖ ⓘ	NMZK-W68...	J7J-0391-00	OPERATIO...	DM1	1		00055
2	✖ ⓘ	DNX9180SMN	J7J-0336-10	OPERATIO...	DM1	1		00054
3	✖ ⓘ	DNX9180DA...	J7J-0336-10	OPERATIO...	DM1	1		00053
4	✖ ⓘ	DDX9018DA...	J7J-0336-10	OPERATIO...	DM1	1		00052
5	✖ ⓘ	DDX918WS...	J7J-0290-00	OPERATIO...	DM1	1		00051
6	✖ ⓘ	DDX918WS...	J7J-0290-00	OPERATIO...	DM1	1		00050
7	✖ ⓘ	DNX995SKN	J7J-0336-10	OPERATIO...	DM1	1		0004f
8	✖ ⓘ	DNX9180DA...	J7J-0336-10	OPERATIO...	DM1	1		0004e
9	✖ ⓘ	DNX875SKN	J7J-0336-10	OPERATIO...	DM1	1		0004d
10	✖ ⓘ	DMX905SKN	J7J-0336-10	OPERATIO...	DM1	1		0004c
11	✖ ⓘ	DDX9905SKN	J7J-0336-10	OPERATIO...	DM1	1		0004b
12	✖ ⓘ	KXME502W...	J7K-0263-10	VIDEO UNIT	DM2	1		00042
13	✖ ⓘ	A9K5-V6-65...	J7K-0263-10	VIDEO UNIT	DM2	1		00041
14	✖ ⓘ	DDX6018BT...	J7K-0260-00	MOTOR	DM2	1		00040
15	✖ ⓘ	DPX5000BT...	J7K-0239-10	SWITCH	DM2	1		0003f
16	✖ ⓘ	KD-R491M...	J7K-0320-00	SWITCH	DM1	1		0004a
17	✖ ⓘ	DDX6018BT...	J7K-0260-00	MOTOR	DM2	1		00040

« < | Page 1 of 5 | > » | 🔄 ⬇️ | Displaying 1 - 25 of 114



## PROCESS UPLOAD SCHEDULE

BIGS

Schedules

Models

History

Schedule Master

UPLOAD

PROCESS

Search By Code : Type Code Here ...

No	Model Name	PWBNO	PWB Name	Process	Side	Cavity	Qty	Prod No	Rev
	Search	Search	Search	Search	Search		Search	Search	Search
1	↓ NMZK-W68...	J7J-0391-00	OPERATIO...	DM1		1	234	096A	20
2	↓ DNX9180DA...	J7J-0336-10	OPERATIO...	DM1		1	5	013A	20
3	↓ DNX9180SMN	J7J-0336-10	OPERATIO...	DM1		1	11	013A	20
4	↓ DNX9180DA...	J7J-0336-10	OPERATIO...	DM1		1	13	012A	20
5	↓ DDX9018DA...	J7J-0336-10	OPERATIO...	DM1					
6	↓ DDX918WS...	J7J-0290-00	OPERATIO...	DM1					
7	↓ DDX918WS...	J7J-0290-00	OPERATIO...	DM1					
8	↓ DNX995SKN	J7J-0336-10	OPERATIO...	DM1					
9	↓ DNX9180DA...	J7J-0336-10	OPERATIO...	DM1					
10	↓ DNX875SKN	J7J-0336-10	OPERATIO...	DM1					
11	↓ DMX905SKN	J7J-0336-10	OPERATIO...	DM1					
12	↓ DDX9905SKN	J7J-0336-10	OPERATIO...	DM1					
13	↓ KXME502W...	J7K-0263-10	VIDEO UNIT	DM2					
14	↓ A9K5-V6-65...	J7K-0263-10	VIDEO UNIT	DM2					
15	↓ DDX6018BT...	J7K-0260-00	MOTOR	DM2					

Page 1 of 5 | Displaying 1 - 25 of 114

1. Klik tombol upload
2. Pilih file csv untuk di upload.
3. Klik upload

Upload Form

Schedule .csv:


Select Schedule (.csv file)...


upload


## PROCESS GENERATE CODE SCHEDULE

1. Klik process to generate schedule code

 BIGS

 Schedules

 Models

 History

Schedule Master
















 UPLOAD

 PROCESS

Search By  
Code :

Type Code Here ...



No		Model Name Searh	PWBNO Searh	PWB Name Searh	Process Searh	Side Searh	Cavity	Qty Searh	Prod No Searh	Rev I Searh
1		NMZK-W68...	J7J-0391-00	OPERATIO...	DM1		1	234	096A	20
2		DNX9180DA...	J7J-0336-10	OPERATIO...	DM1		1	5	013A	20
3		DNX9180SMN	J7J-0336-10	OPERATIO...	DM1		1	11	013A	20
4		DNX9180DA...	J7J-0336-10	OPERATIO...	DM1		1	13	012A	20
5		DDX9018DA...	J7J-0336-10	OPERATIO...	DM1		1	6	017A	20
6		DDX918WS...	J7J-0290-00	OPERATIO...	DM1		1	20	016A	20
7		DDX918WS...	J7J-0290-00	OPERATIO...	DM1		1	32	014A	20
8		DNX995SKN	J7J-0336-10	OPERATIO...	DM1		1	18	017A	20
9		DNX9180DA...	J7J-0336-10	OPERATIO...	DM1		1	10	014A	20
10		DNX875SKN	J7J-0336-10	OPERATIO...	DM1		1	11	014A	20
11		DMX905SKN	J7J-0336-10	OPERATIO...	DM1		1	30	018A	20
12		DDX9905SKN	J7J-0336-10	OPERATIO...	DM1		1	17	019A	20
13		KXME502W...	J7K-0263-10	VIDEO UNIT	DM2		1	75	021A	20
14		A9K5-V6-65...	J7K-0263-10	VIDEO UNIT	DM2		1	100	034A	20
15		DDX6018BT...	J7K-0260-00	MOTOR	DM2		1	30	014A	20

« < | Page 1 of 5 | > » |   Displaying 1 - 25 of 114