


Relatório de mercado 11/10/2022

1 - Ações e câmbio

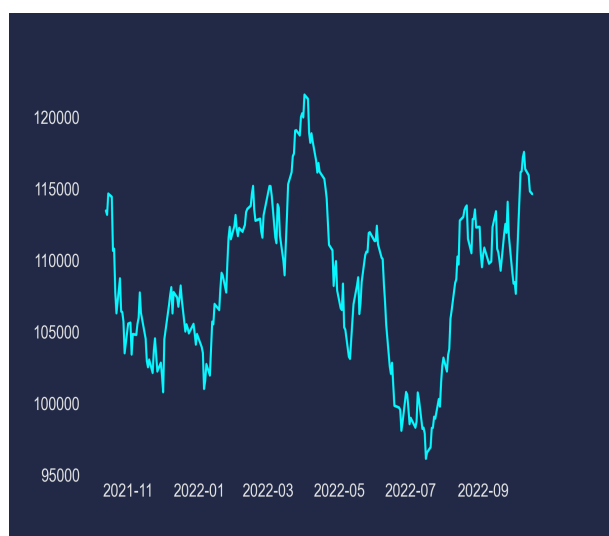
1.1 Fechamento do mercado

Ibovespa	-0.17%
S&P500	2.26%
Dólar	1.82%

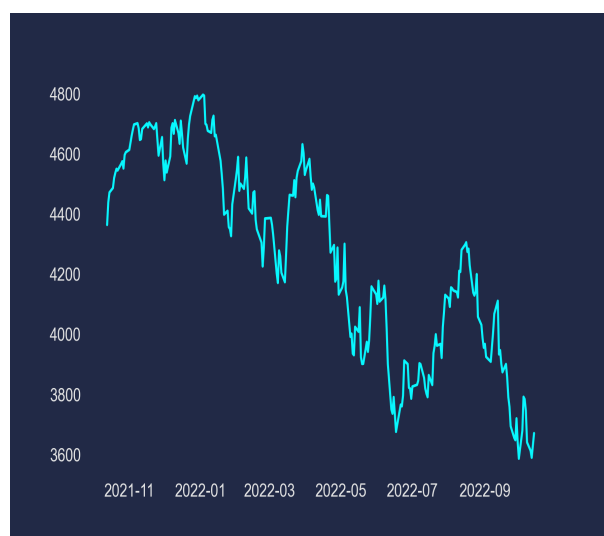


1.2 Gráficos Ibovespa, S&P500 e Dólar

Ibovespa

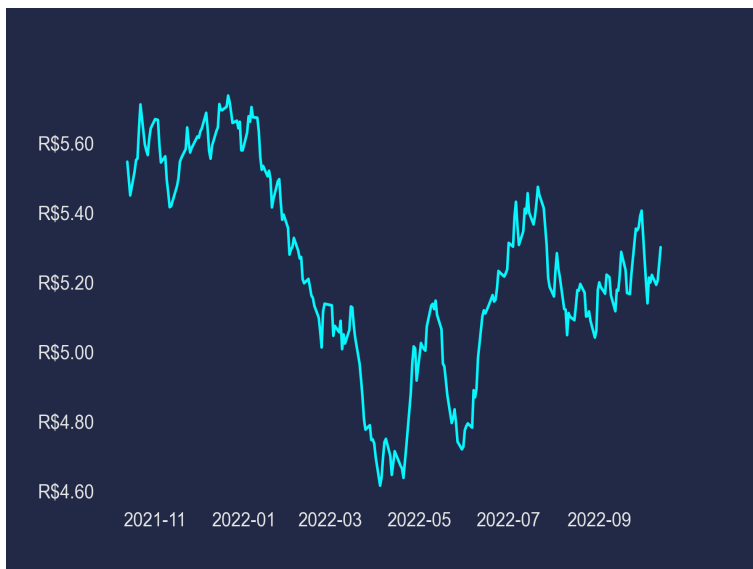


S&P500



Relatório de mercado 11/10/2022

Dólar



1.3 Rentabilidade mês a mês

	Dec	Jan	Feb	Mar	Apr	May	Jun	Jul	Aug	Sep	Oct
Ibov	2.85%	7.22%	0.67%	6.06%	-10.1%	3.22%	-11.5%	4.69%	6.16%	0.47%	4.18%
S&P500	4.64%	-5.51%	-2.9%	3.32%	-8.8%	0.01%	-8.39%	9.11%	-4.24%	-9.34%	2.35%
Dólar	-0.7%	-4.0%	-4.07%	-7.81%	3.83%	-3.87%	10.77%	-0.95%	-0.18%	4.39%	-1.94%


1.4 Rentabilidade no ano

Ibovespa	9.36%
S&P500	-23.2%
Dólar	-5.0%

Relatório de mercado 11/10/2022

1.5 Volatilidade 12M

Ibovespa	20.42%
S&P500	22.89%
Dólar	14.95%



2 - Dados econômicos

2.1 Curva de juros



Relatório de mercado 11/10/2022

2.2 Inflação



2.3 Selic

