


Not so stupid shell tricks

tips & tricks to simplify shell navigation




Let's start with a clean slate


CTRL-I

K Thx Bye

```
bmille2@brett-mbp shell-demo % imgcat -u https://media.giphy.com/media/3oKIPnAiaMCws8nOsE/giphy.gif
```



```
bmille2@brett-mbp shell-demo % imgcat ~/Downloads/team_engineering_red_team.png
```



```
bmille2@brett-mbp shell-demo % # This terminal is cluttered, 🙌 Watkins
```

Use the past to simplify the future

(history)

CTRL-p / CTRL-n - Go back in history list/go forward in history list

CTRL-r - Reverse search history.

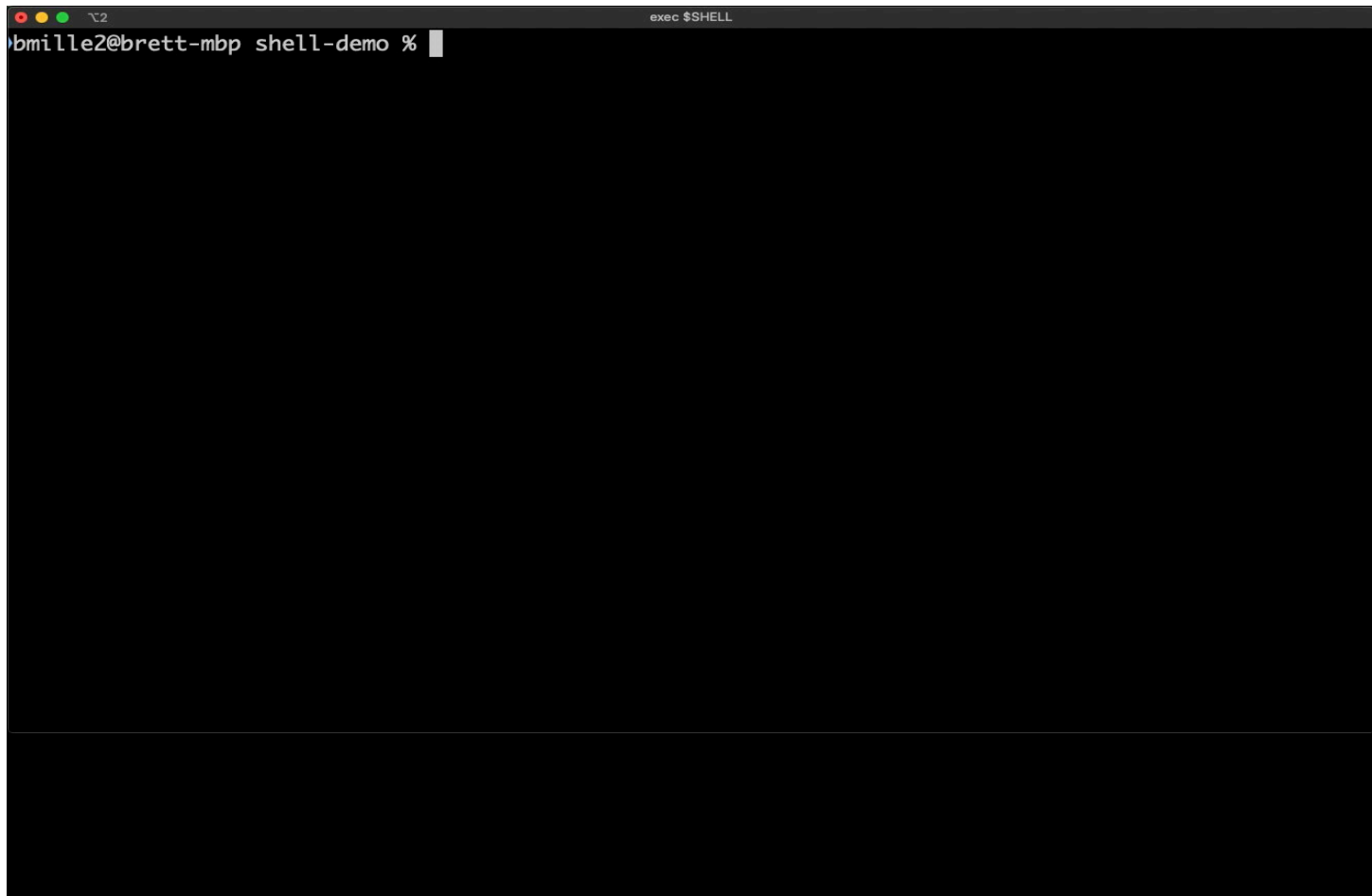
^foo^bar - Replace 'foo' with 'bar' in first matching string of previous command

!!:gs/foo/bar/ - Replace 'foo' with 'bar' globally (for all matches of 'foo') in previous command (!!:s/foo/bar/ is the same as ^foo^bar)

!! - Refer to previous command (in full)

ESC . / ALT-. - Insert last argument to previous command
(tap ESC then .)

Let do the time warp



It's just a jump to the left

(cursor movement and deleting)

- | | |
|-----------------------|---|
| CTRL-a / CTRL-e | - go to beginning/end of line |
| CTRL-f / CTRL-b | - move forward/backward one character |
| ALT-f / ALT-b | - move forward/backwards one word |
| CTRL-d / CTRL-h | - delete forward/backward from cursor one character |
| ALT-d / ALT-backspace | - delete forward/backward from cursor one word |
| CTRL-w | - alternate of ALT-backspace |

And then a slide to the right

[illegible]