

Proportion drawings recognized

3

4

5

6

7

8

9

10

Low

High

Low

High

Low

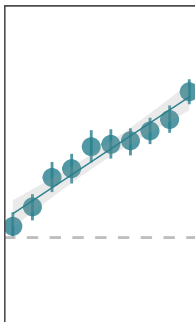
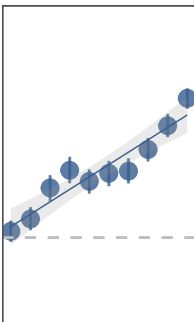
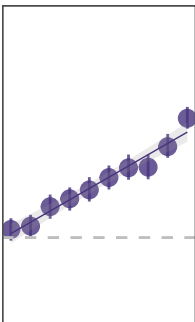
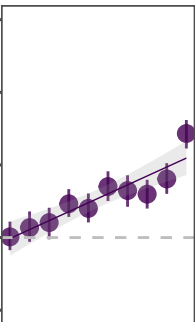
High

Low

High

Classifier evidence

1.00
0.75
0.50
0.25
0.00



1.00
0.75
0.50
0.25
0.00

