







Yahtzee^{Super}

NAME _____

UPPER SECTION	HOW TO SCORE	GAME #1	GAME #2	GAME #3	GAME #4	GAME #5	GAME #6
Aces  = 1	Count and Add Only Aces						
Twos  = 2	Count and Add Only Twos						
Threes  = 3	Count and Add Only Threes						
Fours  = 4	Count and Add Only Fours						
Fives  = 5	Count and Add Only Fives						
Sixes  = 6	Count and Add Only Sixes						
TOTAL SCORE	—————→						
BONUS If total score is 84 or over	SCORE 45						
TOTAL Of Upper Section	—————→						

LOWER SECTION

4 of a kind	Add Total Of All 6 Dice								
5 of a kind	Add Total Of All 6 Dice								
Full House 4×2 or 3×3	SCORE 25								
3 Pair 2×2×2	SCORE 35								
Sm. Straight Sequence of 4	SCORE 30								
Lg. Straight Sequence of 5	SCORE 40								
Ex. Lg. Straight Sequence of 6	SCORE 50								
YAHTZEE 6 of a kind	SCORE 75								
Chance	Score Total Of All 6 Dice								
YAHTZEE BONUS	✓ FOR EACH BONUS								
	SCORE 100 PER ✓								
TOTAL Of Lower Section	—————→								
TOTAL Of Upper Section	—————→								
GRAND TOTAL	—————→								