

# Sales by regions

Record Count  
337  
↑ 17.0%

Total Sales  
103.74K  
↑ 9.6%

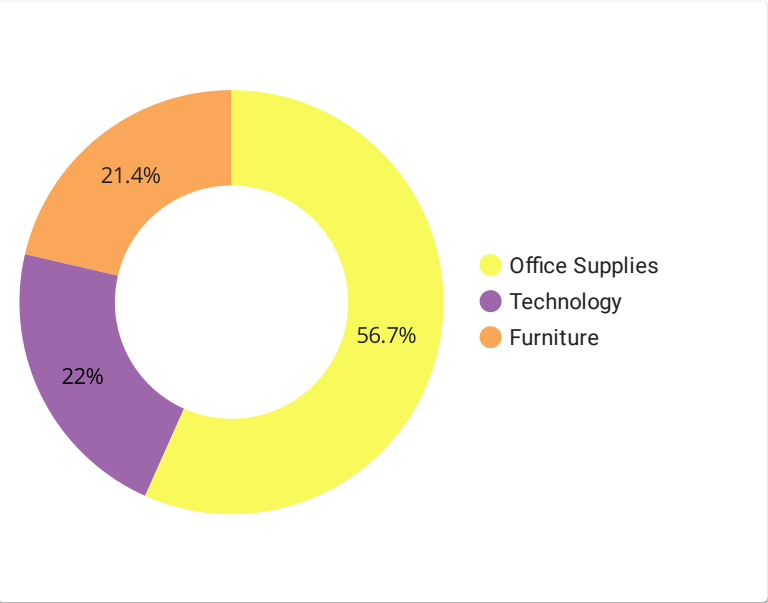
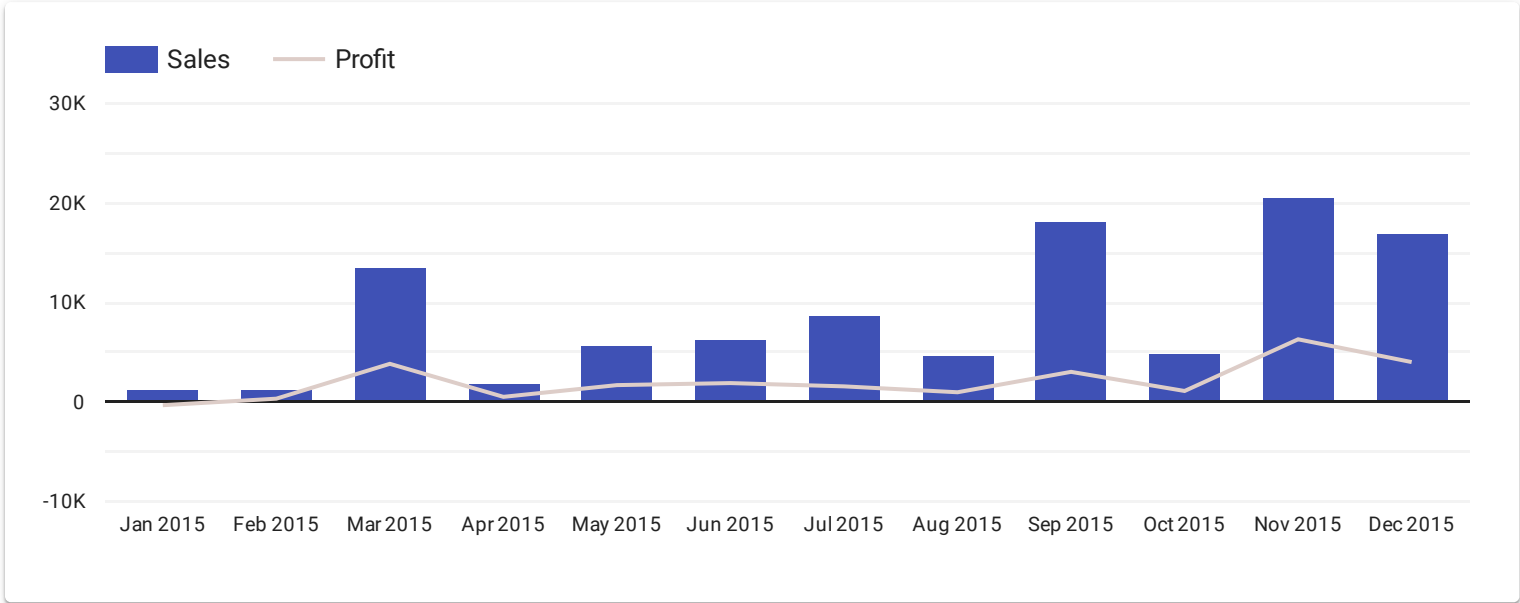
Total Profit  
24.6K  
↑ 20.9%

% Profit over Sales  
23.72%  
↑ 10.3%

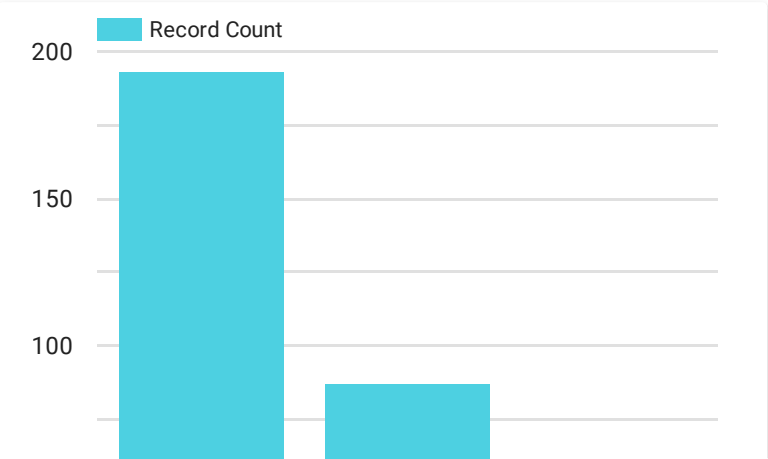
Total Quantity  
1,241  
↑ 13.1%

Jan 1, 2015 - Dec 31, 2015

State: Washington, New York (2)



	Order Date	Customer Name	Postal Code	State	City	Record Count	Avg Sales	Avg Profit
1.	Dec 29, 2015	Roy Französisch	10035	New York	New York City	1	6.36	0.06
2.	Dec 26, 2015	David Flashing	10009	New York	New York City	1	212.64	99.94
3.	Dec 25, 2015	Jim Karlsson	10024	New York	New York City	2	646.73	213.76
4.	Dec 25, 2015	Jim Kriz	10011	New York	New York City	1	414.96	124.49
5.	Dec 24, 2015	David Bremer	14609	New York	Rochester	3	55.77	26.77
6.	Dec 21, 2015	John Stevenson	98103	Washington	Seattle	2	858.98	196.45
7.	Dec 20, 2015	Maya Herman	11757	New York	Lindenhurst	1	55.48	26.63



# Sales by regions

