

Locust Test Report

[Download the Report](#)

During: 14/10/2025, 14:37:11 - 14/10/2025, 14:37:37 (26 seconds)
Target Host: http://localhost:9000
Script: foro_locustfile.py

Request Statistics



Type	Name	# Requests	# Fails	Average (ms)	Min (ms)	Max (ms)	Average size (bytes)	RPS	Failures/s
GET	/api/preguntas/	79	0	4366.77	390	9514	107400.51	3.05	0
POST	/api/preguntas/	30	0	286.57	18	2194	205	1.16	0
GET	/api/preguntas/1/	2	0	1084.19	64	2105	28227	0.08	0
GET	/api/preguntas/2/	3	0	805.54	81	2176	1884	0.12	0
GET	/api/preguntas/3/	4	0	91.98	38	138	717	0.15	0
GET	/api/preguntas/4/	3	0	107.82	59	165	974	0.12	0
GET	/api/preguntas/5/	2	0	161.6	141	182	1363	0.08	0
GET	/api/preguntas/6/	2	0	71.89	49	95	847	0.08	0

Type	Name	# Requests	# Fails	Average (ms)	Min (ms)	Max (ms)	Average size (bytes)	RPS	Failures/s
GET	/api/preguntas/7/	1	0	20.58	21	21	1621	0.04	0
GET	/api/preguntas/8/	2	0	124.72	89	160	460	0.08	0
GET	/api/preguntas/9/	4	0	72.05	19	135	847	0.15	0
GET	/api/respuestas/	45	0	1272.87	22	4403	36671.33	1.74	0
POST	/api/respuestas/	23	0	327.56	12	2226	129	0.89	0
Aggregated		200	0	2123.43	12	9514	51111.06	7.72	0

Response Time Statistics


Method	Name	50%ile (ms)	60%ile (ms)	70%ile (ms)	80%ile (ms)	90%ile (ms)	95%ile (ms)	99%ile (ms)	100%ile (ms)
GET	/api/preguntas/	4400	4500	4800	7300	8500	8600	9500	9500
POST	/api/preguntas/	97	120	130	140	2100	2200	2200	2200
GET	/api/preguntas/1/	2100	2100	2100	2100	2100	2100	2100	2100
GET	/api/preguntas/2/	160	160	2200	2200	2200	2200	2200	2200
GET	/api/preguntas/3/	110	110	110	140	140	140	140	140

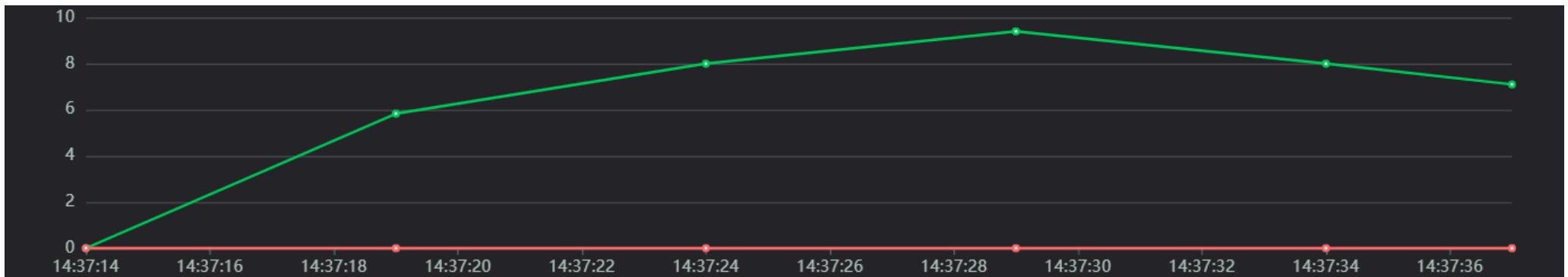
Method	Name	50%ile (ms)	60%ile (ms)	70%ile (ms)	80%ile (ms)	90%ile (ms)	95%ile (ms)	99%ile (ms)	100%ile (ms)
GET	/api/preguntas/4/	99	99	170	170	170	170	170	170
GET	/api/preguntas/5/	180	180	180	180	180	180	180	180
GET	/api/preguntas/6/	95	95	95	95	95	95	95	95
GET	/api/preguntas/7/	21	21	21	21	21	21	21	21
GET	/api/preguntas/8/	160	160	160	160	160	160	160	160
GET	/api/preguntas/9/	77	77	77	130	130	130	130	130
GET	/api/respuestas/	140	2200	2300	2700	3000	3200	4400	4400
POST	/api/respuestas/	44	54	120	130	2000	2100	2200	2200
Aggregated		1000	2200	2900	4400	6800	8400	8800	9500

Failures Statistics

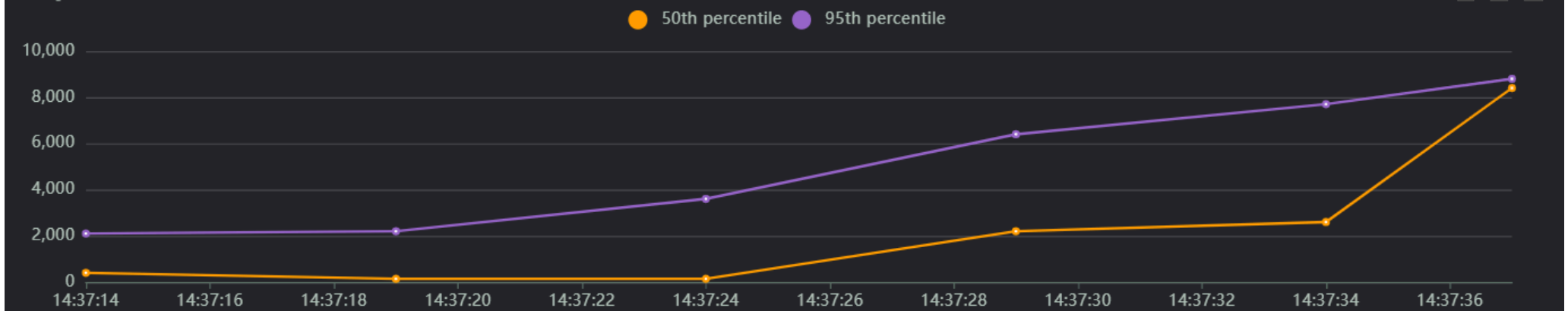
# Failures	Method	Name	Message
------------	--------	------	---------

Charts

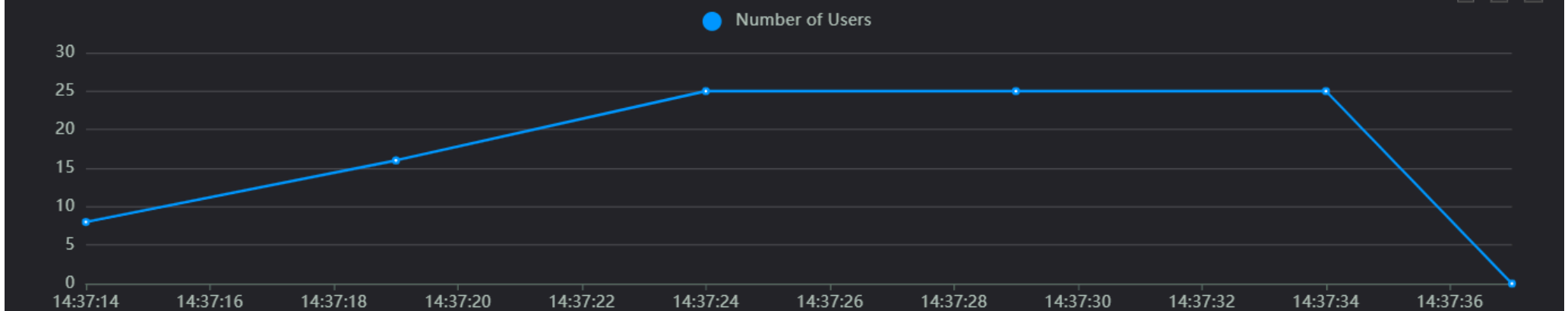




Response Times (ms)



Number of Users



Final ratio

Ratio Per Class

- 100.0% ForoUser
 - 12.5% crearPregunta
 - 12.5% crearRespuesta
 - 37.5% listarPreguntas
 - 25.0% listarRespuestas
 - 12.5% verPreguntaEspecifica

Total Ratio

- 100.0% ForoUser
 - 12.5% crearPregunta
 - 12.5% crearRespuesta
 - 37.5% listarPreguntas
 - 25.0% listarRespuestas
 - 12.5% verPreguntaEspecifica