

blinkit

India's Last Minute App

FILTER PANEL

Outlet Location Type

All

Outlet Size

All

Item Type

All

\$1.2M

TOTAL SALES

\$141

AVG SALES

3.9

AVG RATING

8523

NO OF ITEMS

\$1.2M

TOTAL SALES

\$141

AVG SALES

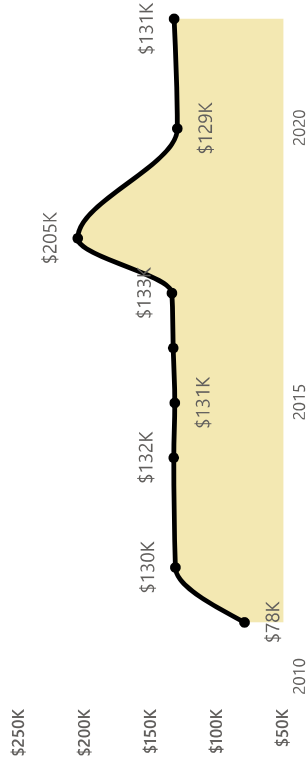
3.9

AVG RATING

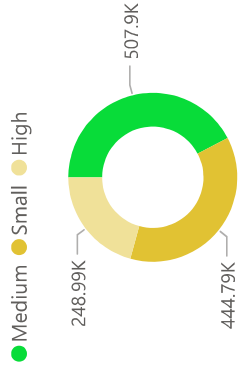
8523

NO OF ITEMS

OUTLET ESTABLISHMENT



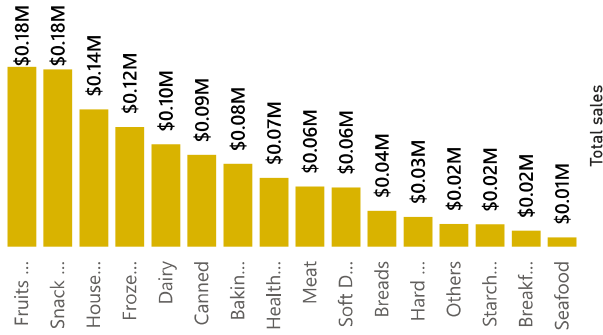
OUTLET SIZE



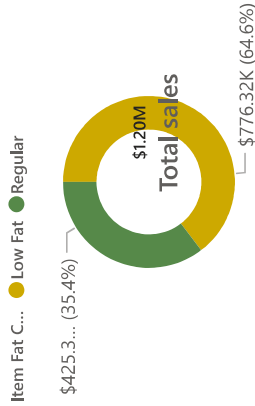
OUTLET LOCATION



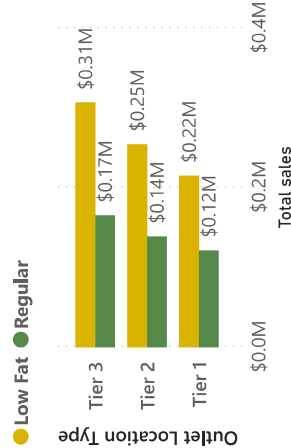
ITEM TYPE



FAT CONTENT



FAT BY OUTLET



Outlet Type	Total sales	No of Items	Avg Sales	Avg Rating	Item Visibility
Supermarket Type3	\$0.13M	935	\$140	4	54.80
Supermarket Type2	\$0.13M	928	\$142	4	56.62
Supermarket Type1	\$0.79M	5577	\$141	4	338.65
Grocery Store	\$0.15M	1083	\$140	4	113.57
Total	\$1.20M	8523	\$141	4	563.64