
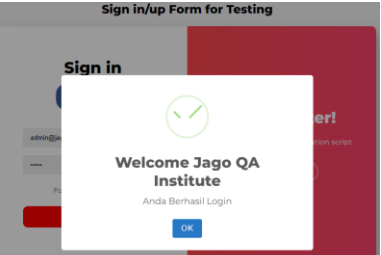
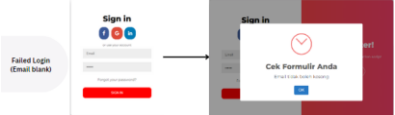
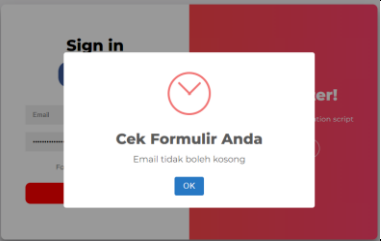

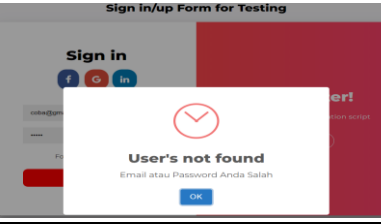

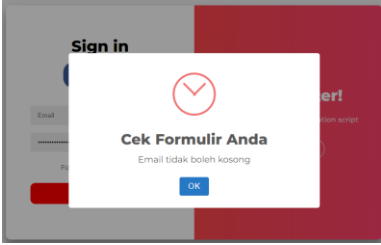
	TESTER NAME : BRIYAN PRIYO S	PROJECT / TEST SCENARIO : VERIFY FEATURE LOGIN	TEST CRITERIA : SERVER FOR STAGING AVAILABLE	DEVICE : CHROME, Windows 11		
	TEST DATE : 21	TEST PURPOSE : FUNCTIONAL	BUILD ID: -			
Test Id	Test Case	Expected Result (dokumentasi)	Actual Result	Pass/Fail	Test Step	Positive/Negative Case
Test Scenario : Verify Feature Login						
1	Verify Success Login with valid email and password			Pass	1. Mengisi email dengan data valid/terdaftar admin@jagoqa.com 2. Mengisi password dengan data valid sesuai email 3. Klik tombol Sign In	Positive
2	Verify Failed Login with empty email and filled password			Pass	1. Mengosongkan email 2. Mengisi password 3. Klik tombol Sign In	Negative
3	Verify Failed Login (user's not found)			Pass	1. Mengisi email dengan data tidak valid 2. Mengisi password dengan data tidak valid 3. Klik tombol Sign In	Negative
4	Verify Failed Login with empty email and empty password			Pass	1. Mengosongkan email 2. Mengosongkan password 3. Klik tombol Sign In	Negative

5	Verify Failed Login with email's not valid			Pass	1. Mengisi email dengan tidak valid (tanpa tanda @) 2. Mengisi password 3. Klik tombol Sign In	Negative
6	Verify Failed Login with max char for password			Failed	1. Mengisi email 2. Mengisi password dengan banyak karakter 3. Klik tombol Sign In	Negative
7	Verify Failed Login with filled email and empty password			Pass	1. Mengisi email dengan data yang valid 2. Mengosongkan password 3. Klik tombol Sign In	Negative
8	Verify Failed Login with max char for email			Failed	1. Mengisi email dengan banyak karakter 2. Mengisi password 3. Klik tombol Sign In	Negative