

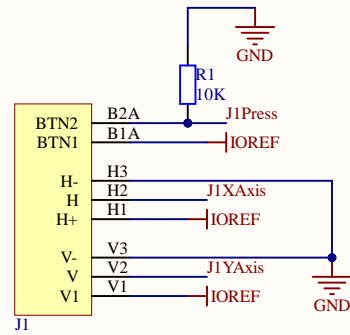
1

2

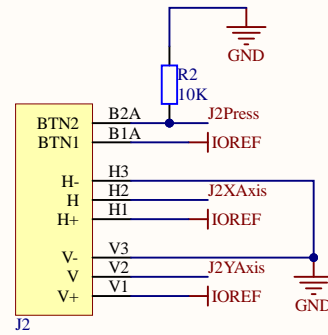
3

4

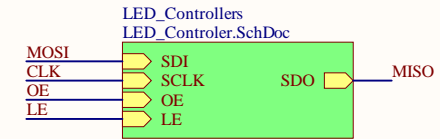
Left joystick



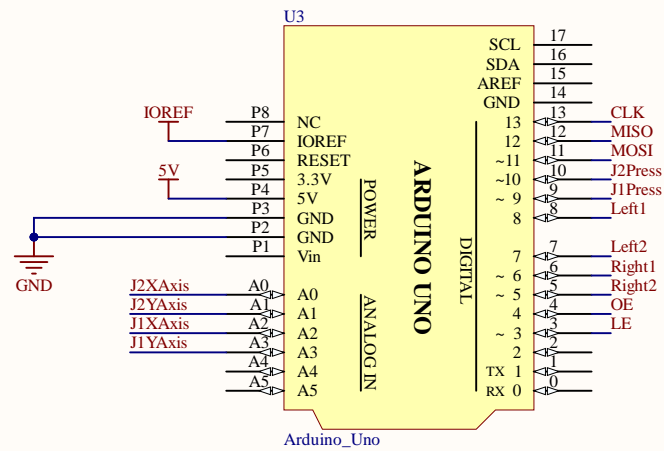
Right joystick



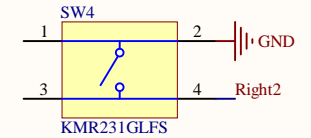
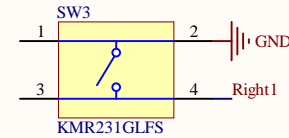
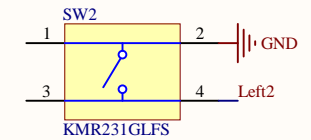
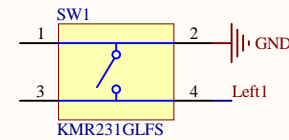
LEDs and controllers



Arduino shield pins



Buttons



Note: configure pull-up resistors in software

LED Shield - Main schematic

Sheet 1 of 2

Date: 29/09/2020 Time: 1:09:58 PM

File: Main_Shield.SchDoc

Drawn by:
Bronson Philippa

Revision: 1



1

2

3

4

