

₹ 3,187

Total Revenue (Crores)

Revenue Before 5G

₹ 1,598

Revenue After 5G

₹ 1,590

% Change

-0.50%

₹ 201

ARPU

ARPU Before 5G

₹ 190

ARPU After 5G

₹ 211

% Change

11.05%

1,617

Active_users (Lakhs)

Active Before 5G

844

Active After 5G

774

% Change

-8.28%

19.56

% Market Share

% MS Before 5G

20.24

% MS After 5G

18.88

% Change

-6.69%

Metrics by Cities

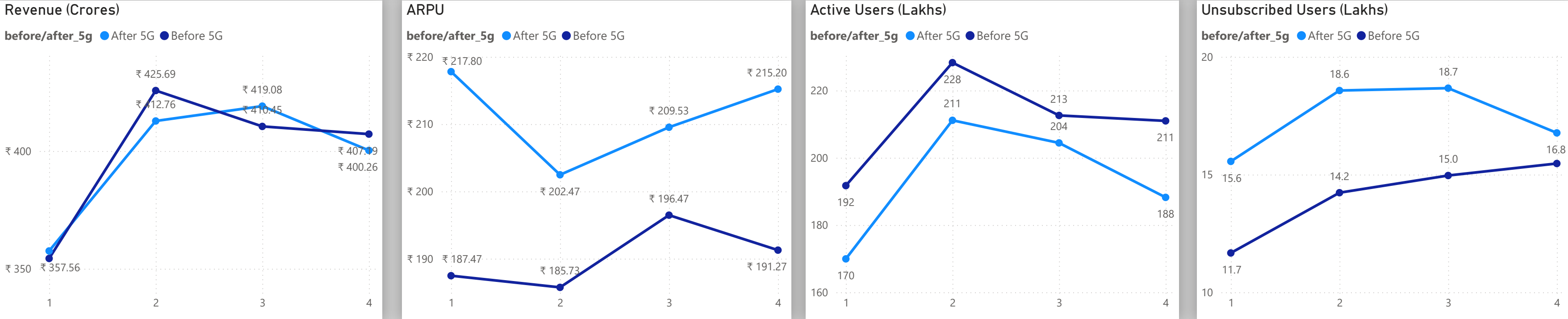
city_name	Rev_before_5g_cr	Rev_after_5g_cr	%_Chg_Rev
Delhi	₹ 196.38	₹ 190.82	-3% ↓
Chennai	₹ 150.13	₹ 146.24	-3% ↓
Ahmedabad	₹ 94.49	₹ 92.58	-2% ↓
Hyderabad	₹ 118.63	₹ 117.10	-1% ↓
Chandigarh	₹ 30.68	₹ 30.51	-1% ↓
Kolkata	₹ 192.55	₹ 191.84	-0% ↓
Coimbatore	₹ 45.67	₹ 45.72	0% ↑
Mumbai	₹ 244.40	₹ 245.15	0% ↑
Pune	₹ 129.64	₹ 130.12	0% ↑
Bangalore	₹ 168.67	₹ 169.94	1% ↑
Jaipur	₹ 70.09	₹ 70.78	1% ↑
Raipur	₹ 15.68	₹ 15.86	1% ↑
Patna	₹ 48.74	₹ 49.46	1% ↑
Gurgaon	₹ 27.12	₹ 27.53	2% ↑
Lucknow	₹ 64.83	₹ 66.01	2% ↑
Total	₹ 1,597.70	₹ 1,589.66	-1%

city_name	ARPU_before_5g	ARPU_After_5g	%_Chg_ARPU
Raipur	₹ 184	₹ 225.25	22% ↑
Ahmedabad	₹ 176	₹ 214.75	22% ↑
Patna	₹ 193	₹ 231.50	20% ↑
Bangalore	₹ 175	₹ 209.00	20% ↑
Delhi	₹ 182	₹ 214.50	18% ↑
Mumbai	₹ 197	₹ 231.00	17% ↑
Gurgaon	₹ 184	₹ 214.50	17% ↑
Hyderabad	₹ 197	₹ 217.25	11% ↑
Chandigarh	₹ 183	₹ 200.75	10% ↑
Coimbatore	₹ 200	₹ 216.50	8% ↑
Lucknow	₹ 203	₹ 219.50	8% ↑
Jaipur	₹ 195	₹ 209.25	7% ↑
Kolkata	₹ 184	₹ 193.00	5% ↑
Chennai	₹ 203	₹ 197.75	-3% ↓
Pune	₹ 200	₹ 174.25	-13% ↓
Total	₹ 190	₹ 211.25	11%

city_name	Active_before_5g	Active_After_5g	%_Chg
Ahmedabad	53.51	43.38	-19% ↓
Delhi	108.17	89.10	-18% ↓
Raipur	8.58	7.15	-17% ↓
Patna	25.45	21.35	-16% ↓
Mumbai	125.34	107.35	-14% ↓
Bangalore	96.54	83.08	-14% ↓
Gurgaon	14.74	12.81	-13% ↓
Coimbatore	23.17	21.02	-9% ↓
Hyderabad	60.60	56.07	-7% ↓
Jaipur	36.14	34.14	-6% ↓
Chandigarh	16.85	16.01	-5% ↓
Kolkata	104.31	99.36	-5% ↓
Chennai	73.91	74.17	0% ↑
Lucknow	31.71	32.55	3% ↑
Pune	64.51	76.16	18% ↑
Total	843.53	773.70	-8%

city_name	UnSub_Before_5g	UnSub_After_5g	%_Chg
Ahmedabad	3.32	3.86	16% ↑
Bangalore	5.71	6.89	21% ↑
Chandigarh	1.03	1.50	46% ↑
Chennai	5.17	7.08	37% ↑
Coimbatore	1.55	1.96	26% ↑
Delhi	7.70	8.98	17% ↑
Gurgaon	0.91	1.02	12% ↑
Hyderabad	3.86	5.33	38% ↑
Jaipur	2.23	3.40	52% ↑
Kolkata	6.93	8.86	28% ↑
Lucknow	1.72	3.06	78% ↑
Mumbai	9.58	8.37	-13% ↓
Patna	1.71	1.89	11% ↑
Pune	4.34	6.74	55% ↑
Raipur	0.57	0.63	11% ↑
Total	56.33	69.57	24%

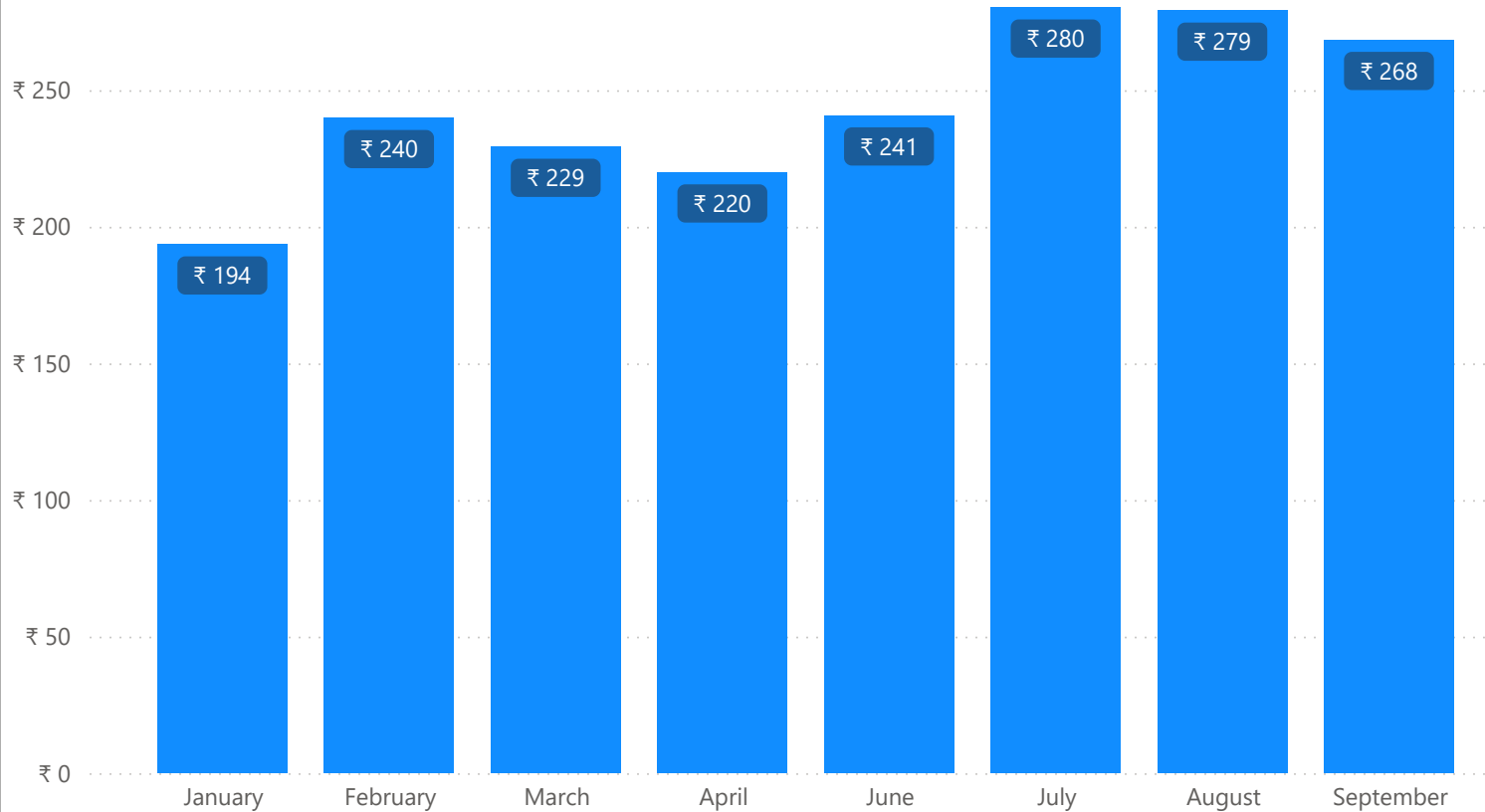
Metrics by Time Period



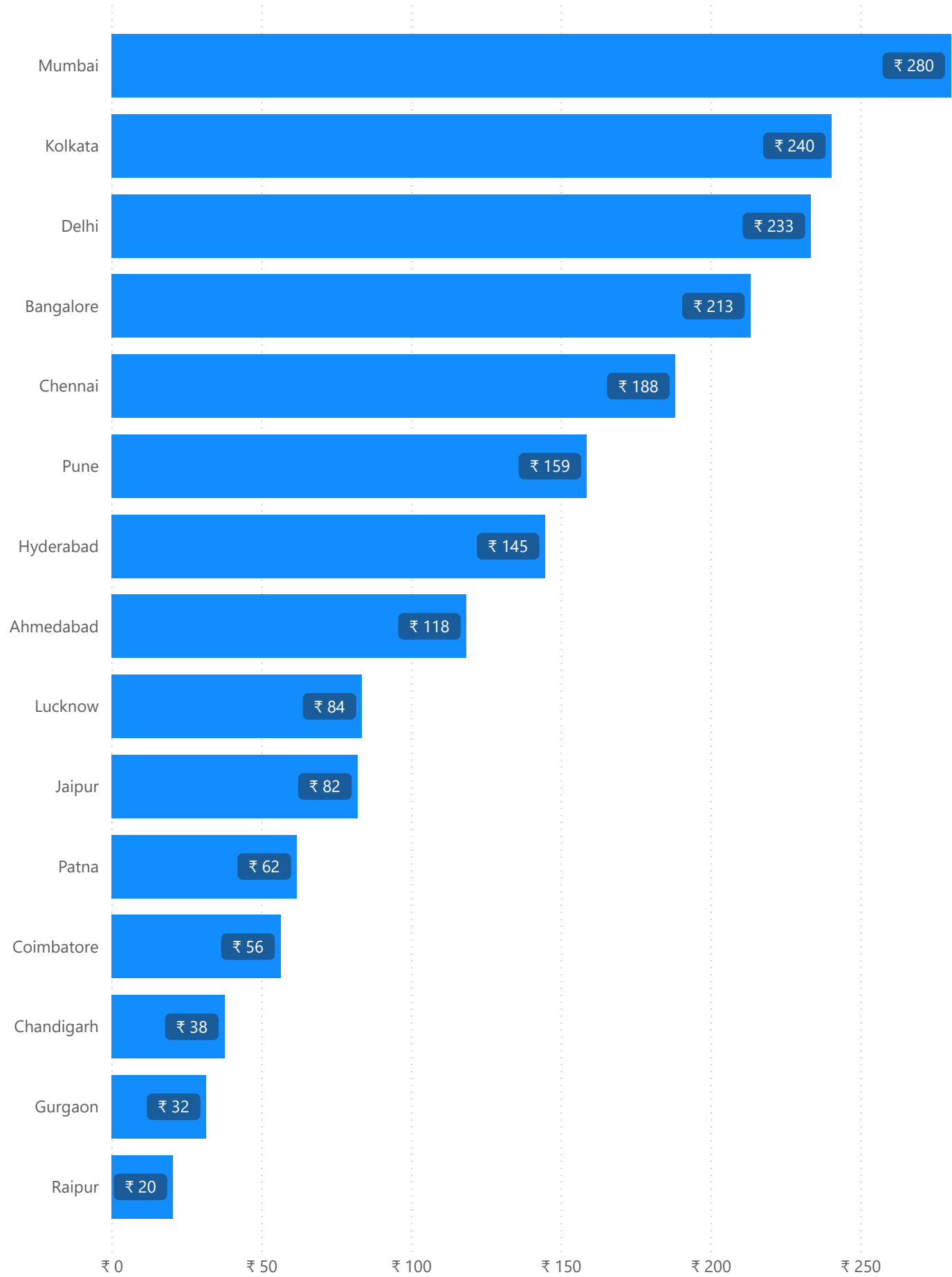
Plan Metrics

plan	plan_description	Sum of plan_revenue_crores
p1	Smart Recharge Pack (2 GB / Day Combo For 3 months)	₹ 420
p2	Super Saviour Pack (1.5 GB / Day Combo For 56 days)	₹ 298
p3	Elite saver Pack (1 GB/ Day) Valid: 28 Days	₹ 262
p4	Mini Data Saver Pack (500 MB/ Day) Valid: 20 Days	₹ 195
p11	Ultra Fast Mega Pack (3GB / Day Combo For 80 days)	₹ 186
p5	Rs. 99 Full Talktime Combo Pack	₹ 166
p6	Xstream Mobile Data Pack: 15GB Data 28 days	₹ 124
p12	Ultra Duo Data Pack (1.8GB / Day Combo For 55 days)	₹ 116
p7	25 GB Combo 3G / 4G Data Pack	₹ 74
p8	Daily Saviour (1 GB / Day) validity: 1 Day	₹ 43
p13	Mini Ultra Saver Pack (750 MB/Day for 28 Days)	₹ 31
p9	Combo TopUp: 14.95 Talktime and 300 MB data	₹ 23
p10	Big Combo Pack (6 GB / Day) validity: 3 Days	₹ 13
Total		₹ 1,951

Monthly Plan Revenue (Crores)



Plan Revenue (Crores) by City



before/after_5g

After 5G

Before 5G

Market Share Metrics

city_name ▼

Ahmedabad

Bangalore

Chandigarh

Chennai

Coimbatore

Delhi

Gurgaon

Hyderabad

Jaipur

Kolkata

Lucknow

Mumbai

Patna

Pune

Raipur

