



Formação Power BI Analyst

Projeto DIO

Sales Report

Selecione a data

01/09/2013

01/12/2014



118,73 Mi

Total de Vendas

1 Mi

Unidades Vendidas

9,21 Mi

Total de Descontos

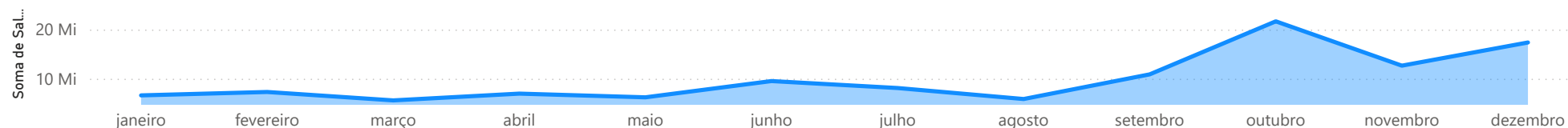
83 Mil

Total de Preço de Venda

101,83 Mi

Total de COGS

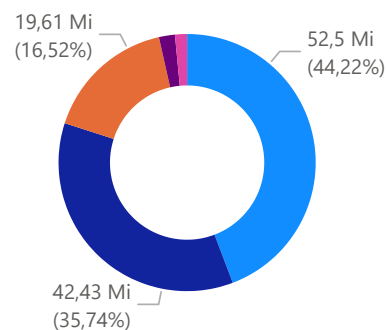
Soma de Sales por Mês



Venda x Segmento (Rosca)

Barra

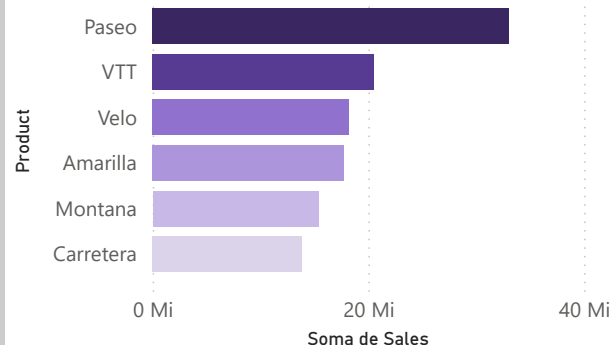
Rosca



Segment

- Government
- Small Business
- Enterprise
- Midmarket
- Channel Part...

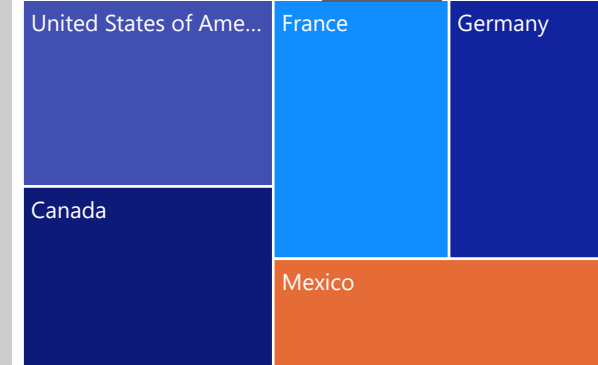
Vendas x Produtos



Vendas x País - tree

Treemap

Map





Report de Lucro Detalhado

2013

2014

Ano

2014

Country

Soma de Profit
16.893.702,26

2013

3.878.464,51

2014

13.015.237,75

Canada
2.725.557,11

France
2.969.688,61

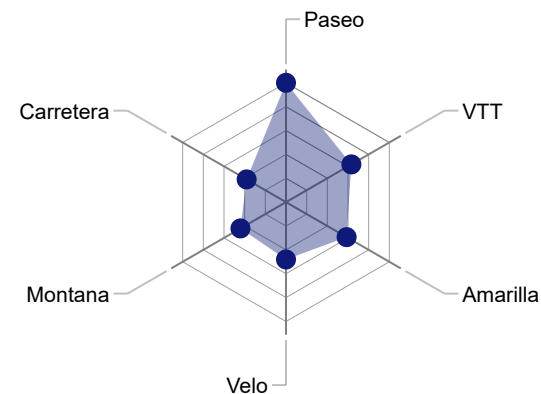
Germany
2.562.169,35

Mexico
2.314.852,85

United States of Ameri...
2.442.969,84

Soma de Lucro por Produto

Axis ● Soma de Profit



Soma de Lucro por Segmento

Government

Small Business

Channe... M...

Soma de Lucro por Trimestre

● Aumentar ● Diminuir ● Total

