

hotel country

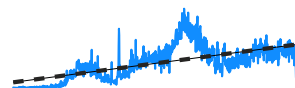
All All

\$10.23M

Revenue

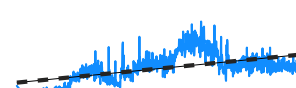
\$104.45

Average of adr



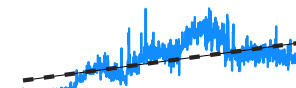
367.89K

Total Nights



25.80%

Average of Discount



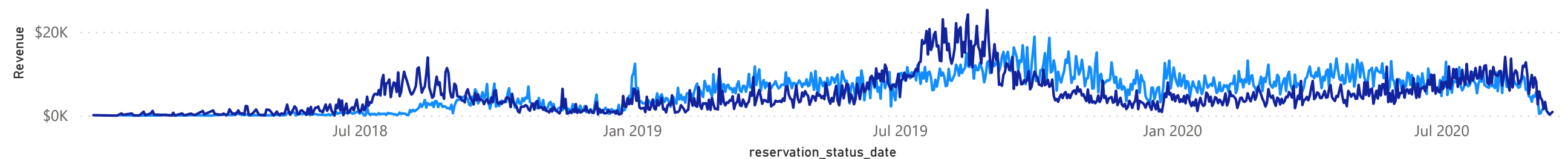
8.69K

Car Spaces



Revenue by reservation_status_date and hotel

hotel City Hotel Resort Hotel



Year	Revenue	Car Spaces	Parking Percentage
2018	\$1,228,662.3365000149	1,283.00	2.49%
City Hotel	\$425,842.4950000025	185.00	0.95%
Resort Hotel	\$802,819.8415000002	1,098.00	3.43%
2019	\$5,490,161.4555000206	5,161.00	2.50%
City Hotel	\$3,035,949.0134999836	1,384.00	1.29%
Resort Hotel	\$2,454,212.441999978	3,777.00	3.80%
2020	\$3,512,222.1254999116	2,248.00	2.05%
City Hotel	\$2,023,758.283499975	532.00	0.88%
Resort Hotel	\$1,488,463.8420000128	1,716.00	3.51%
Total	\$10,231,045.917499948	8,692.00	2.36%

Revenue by hotel

