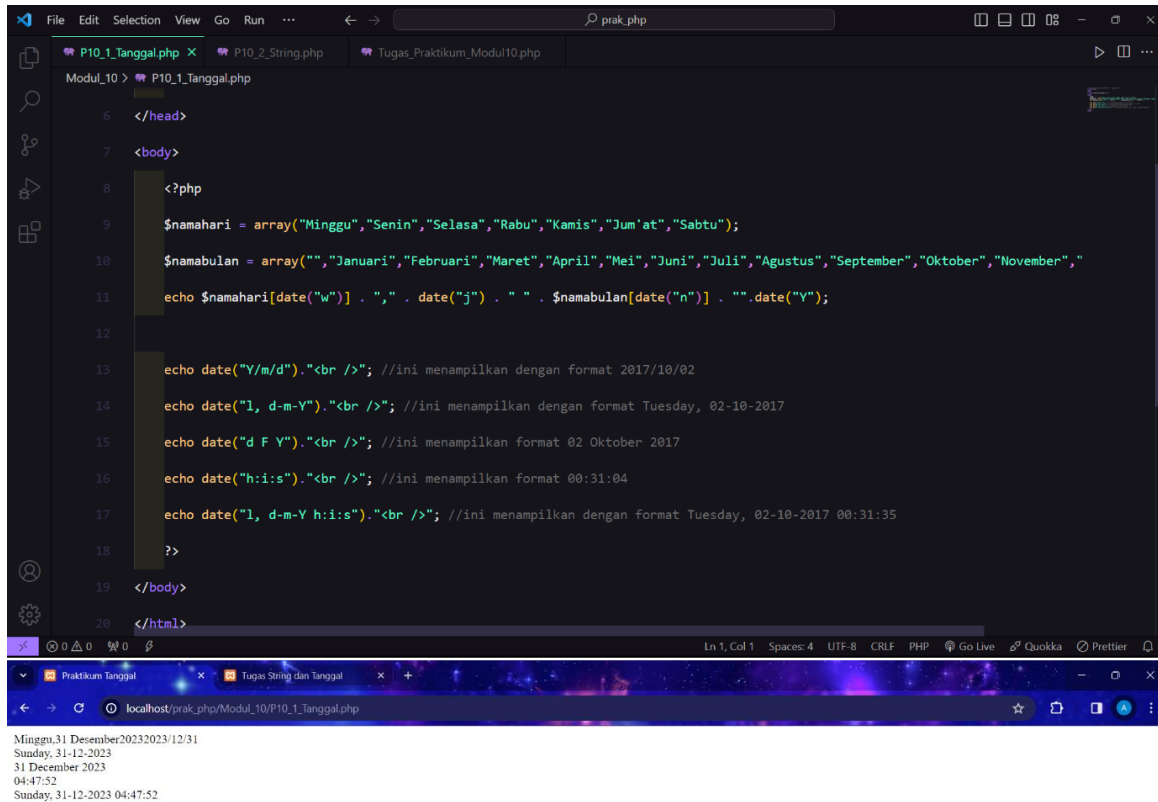


Modul : 10

Nama : Bryan Ricky C

NIM : 2105101012

Skrip Program Modul 7 / Tanggal.php



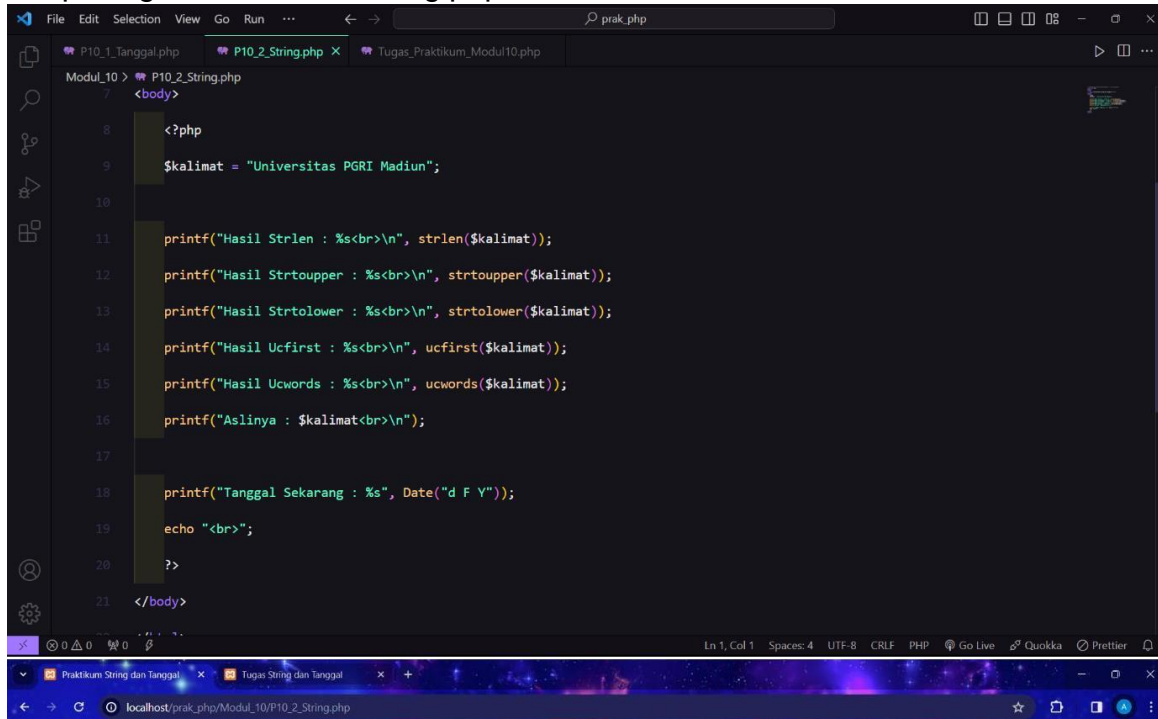
The image shows a code editor window with a dark theme. The editor has tabs for 'P10_1_Tanggal.php', 'P10_2_String.php', and 'Tugas_Praktikum_Modul10.php'. The active file is 'P10_1_Tanggal.php'. The code is as follows:

```
6 </head>
7 <body>
8     <?php
9         $namahari = array("Minggu","Senin","Selasa","Rabu","Kamis","Jum'at","Sabtu");
10        $namabulan = array("", "Januari","Februari","Maret","April","Mei","Juni","Juli","Agustus","September","Oktober","November","");
11        echo $namahari[date("w")] . " , " . date("j") . " " . $namabulan[date("n")] . " ".date("Y");
12
13        echo date("Y/m/d")."<br />"; //ini menampilkan dengan format 2017/10/02
14        echo date("l, d-m-Y")."<br />"; //ini menampilkan dengan format Tuesday, 02-10-2017
15        echo date("d F Y")."<br />"; //ini menampilkan format 02 Oktober 2017
16        echo date("h:i:s")."<br />"; //ini menampilkan format 00:31:04
17        echo date("l, d-m-Y h:i:s")."<br />"; //ini menampilkan dengan format Tuesday, 02-10-2017 00:31:35
18    ?>
19 </body>
20 </html>
```

Below the code editor is a browser window showing the output of the script. The address bar shows 'localhost/prak_php/Modul_10/P10_1_Tanggal.php'. The output is:

Minggu,31 Desember2023/12/31
Sunday, 31-12-2023
31 December 2023
04:47:52
Sunday, 31-12-2023 04:47:52

Skrip Program Modul 7 / String.php



The screenshot shows a code editor with a dark theme. The file explorer on the left shows a project named 'prak.php' with subfolders 'P10_1_Tanggal.php', 'P10_2_String.php', and 'Tugas_Praktikum_Modul10.php'. The main editor window displays the contents of 'P10_2_String.php'. The code is a PHP script that defines a string variable and uses various string functions to display its properties. The output is shown in a browser window at the bottom.

```
<?php
$kalimat = "Universitas PGRI Madiun";

printf("Hasil Strlen : %s<br>\n", strlen($kalimat));
printf("Hasil Strtoupper : %s<br>\n", strtoupper($kalimat));
printf("Hasil Strtolower : %s<br>\n", strtolower($kalimat));
printf("Hasil Ucfirst : %s<br>\n", ucfirst($kalimat));
printf("Hasil Ucwords : %s<br>\n", ucwords($kalimat));
printf("Aslinya : $kalimat<br>\n");

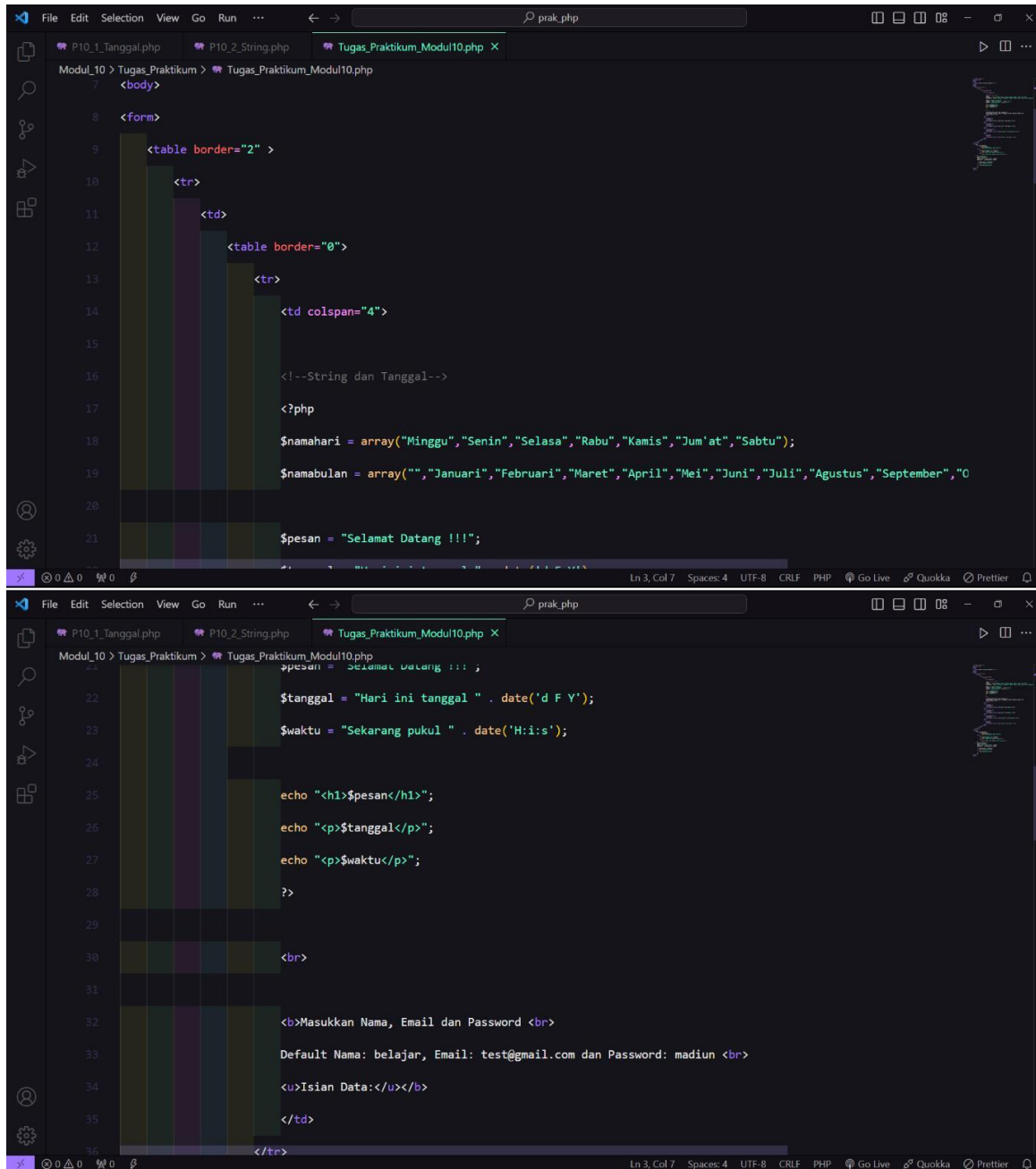
printf("Tanggal Sekarang : %s", Date("d F Y"));

echo "<br>";
?>
</body>
```

Hasil Strlen : 23
Hasil Strtoupper : UNIVERSITAS PGRI MADIUN
Hasil Strtolower : universitas pgri madiun
Hasil Ucfirst : Universitas PGRI Madiun
Hasil Ucwords : Universitas PGRI Madiun
Aslinya : Universitas PGRI Madiun
Tanggal Sekarang : 31 December 2023

Tugas

Buatlah halaman web php dengan menggunakan string dan tanggal



```
File Edit Selection View Go Run ... prak.php
P10_1_Tanggal.php P10_2_String.php Tugas_Praktikum_Modul10.php
Modul_10 > Tugas_Praktikum > Tugas_Praktikum_Modul10.php
7 <body>
8 <form>
9 <table border="2" >
10 <tr>
11 <td>
12 <table border="0">
13 <tr>
14 <td colspan="4">
15
16 <!--String dan Tanggal-->
17 <?php
18 $namahari = array("Minggu","Senin","Selasa","Rabu","Kamis","Jum'at","Sabtu");
19 $namabulan = array("", "Januari", "Februari", "Maret", "April", "Mei", "Juni", "Juli", "Agustus", "September", "O
20
21 $pesan = "Selamat Datang !!!";
22
23 $tanggal = "Hari ini tanggal " . date('d F Y');
24 $waktu = "Sekarang pukul " . date('H:i:s');
25
26 echo "<h1>$pesan</h1>";
27 echo "<p>$tanggal</p>";
28 echo "<p>$waktu</p>";
29
30 ?>
31
32 <br>
33
34 <b>Masukkan Nama, Email dan Password <br>
35 Default Nama: belajar, Email: test@gmail.com dan Password: madiun <br>
36 <u>Isian Data:</u></b>
37
38 </td>
39
40 </tr>
41
42 </table>
43
44 </td>
45
46 </tr>
47
48 </table>
49
50 </form>
51 </body>
```

```
File Edit Selection View Go Run ... ← → prak.php
P10_1_Tanggal.php P10_2_String.php Tugas_Praktikum_Modul10.php x
Modul_10 > Tugas_Praktikum > Tugas_Praktikum_Modul10.php
37 <tr>
38 <td>Nama</td>
39 <td>:</td>
40 <td colspan="2"><input type="text" name="nama" /></td>
41 </tr>
42 <tr>
43 <td>Email</td>
44 <td>:</td>
45 <td colspan="2"><input type="text" name="email" /></td>
46 </tr>
47 <tr>
48 <td>Password</td>
49 <td>:</td>
50 <td colspan="2"><input type="password" name="password" /></td>
51 </tr>
```

```
File Edit Selection View Go Run ... ← → prak.php
P10_1_Tanggal.php P10_2_String.php Tugas_Praktikum_Modul10.php x
Modul_10 > Tugas_Praktikum > Tugas_Praktikum_Modul10.php
52 </tr>
53 <td></td>
54 <td></td>
55 <td colspan="2"><input type="submit" value="CEK" /></td>
56 </tr>
57 </table>
58 </td>
59 </tr>
60 </table>
61 </form>
62 <?php
63     if (isset($email))
64     if (empty($email))
65         print("Harap mengisi email <br>\n");
66     else if
```

```
File Edit Selection View Go Run ... prak.php
P10_1_Tanggal.php P10_2_String.php Tugas_Praktikum_Modul10.php x
Modul_10 > Tugas_Praktikum > Tugas_Praktikum_Modul10.php
66         else {
67             //if (ereg("^.+@.+\..+$$", $email))
68             if (ereg("test@gmail.com", $email))
69                 print("Alamat email $email valid<br>\n");
70             else
71                 print("Alamat email $email tidak valid<br>\n");
72         }
73         if (isset($password)) {
74             $nama = "belajar";
75             $pass_valid = crypt("madiun", $nama);
76             $enkripsi = crypt($password, $nama);
77
78             if ($pass_valid == $enkripsi)
79                 print("Password valid");
80             else
81                 print("Password salah");
82         }
83     }
84 }
85 </html>
Ln 3, Col 7 Spaces: 4 UTF-8 CRLF PHP Go Live Quokka Prettier
```

Selamat Datang !!!

Hari ini tanggal 31 December 2023

Sekarang pukul 05:06:22

Masukkan Nama, Email dan Password
Default Nama: belajar, Email: test@gmail.com dan Password: madiun

Isian Data:

Nama :
Email :
Password :