

## office\_atom\_raw\_report

### SUMMARY OF ANALYSIS:

CONNECTION: edw\_stge\_redshift

RUN TIME: 2017-01-24 11:53:01 EST

CATALOG:

AN. AUTHOR: suresh.santhanam@karsun-llc.com

SCHEMA: fpds

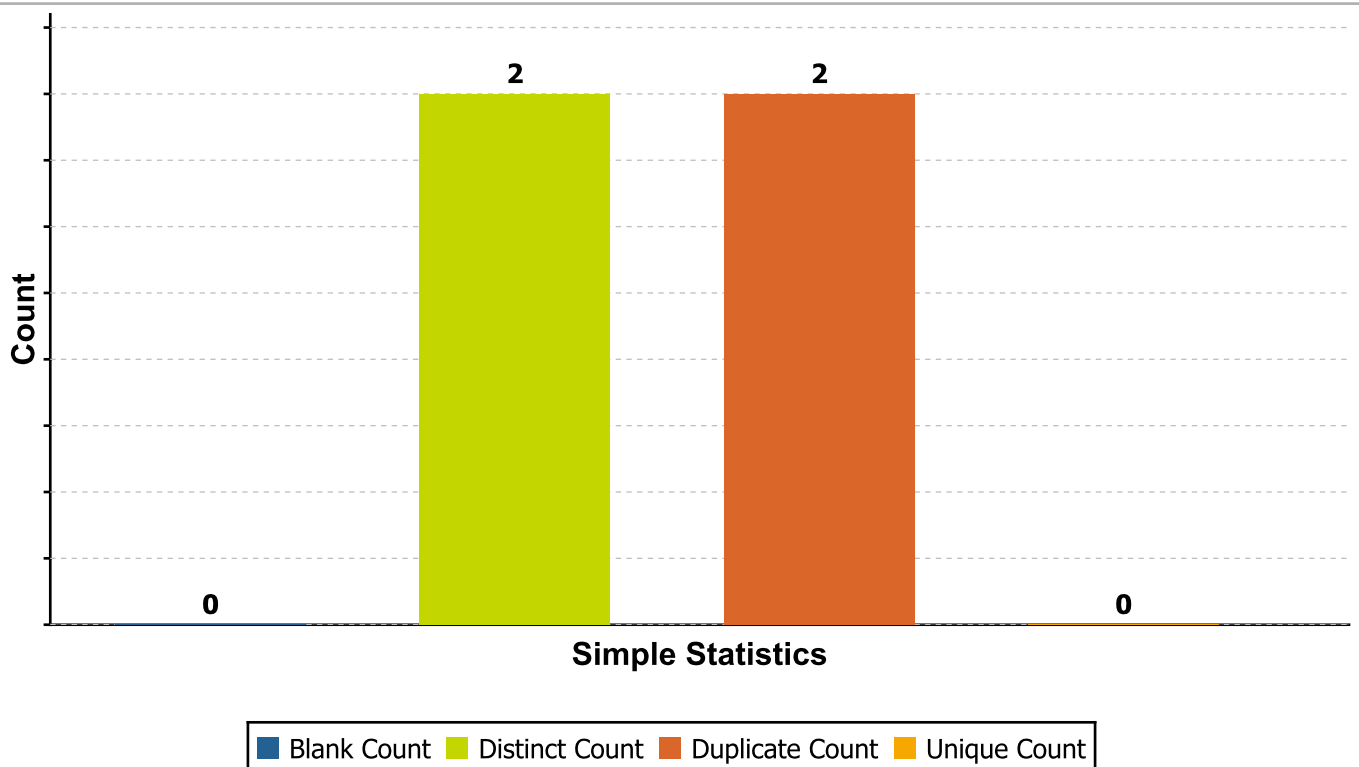
PROJECT NAME: DQTALENDPOC

ANALYSIS: office\_atom\_raw [Simple Statistics]

DURATION: 9.3820

TABLE.COLUMN: office\_atom\_raw.hier\_subcom1\_org\_cat\_id

INDICATOR	COUNT	PERCENTAGE(%)	INDICATOR OK	INDICATOR PERC OK
Blank Count	0	0.00	N/A	N/A
Distinct Count	2	0.00	N/A	N/A
Duplicate Count	2	0.00	N/A	N/A
Unique Count	0	0.00	N/A	N/A



**SUMMARY OF ANALYSIS:**

CONNECTION: edw\_stge\_redshift

RUN TIME: 2017-01-24 11:53:01 EST

CATALOG:

AN. AUTHOR: suresh.santhanam@karsun-llc.com

SCHEMA: fpds

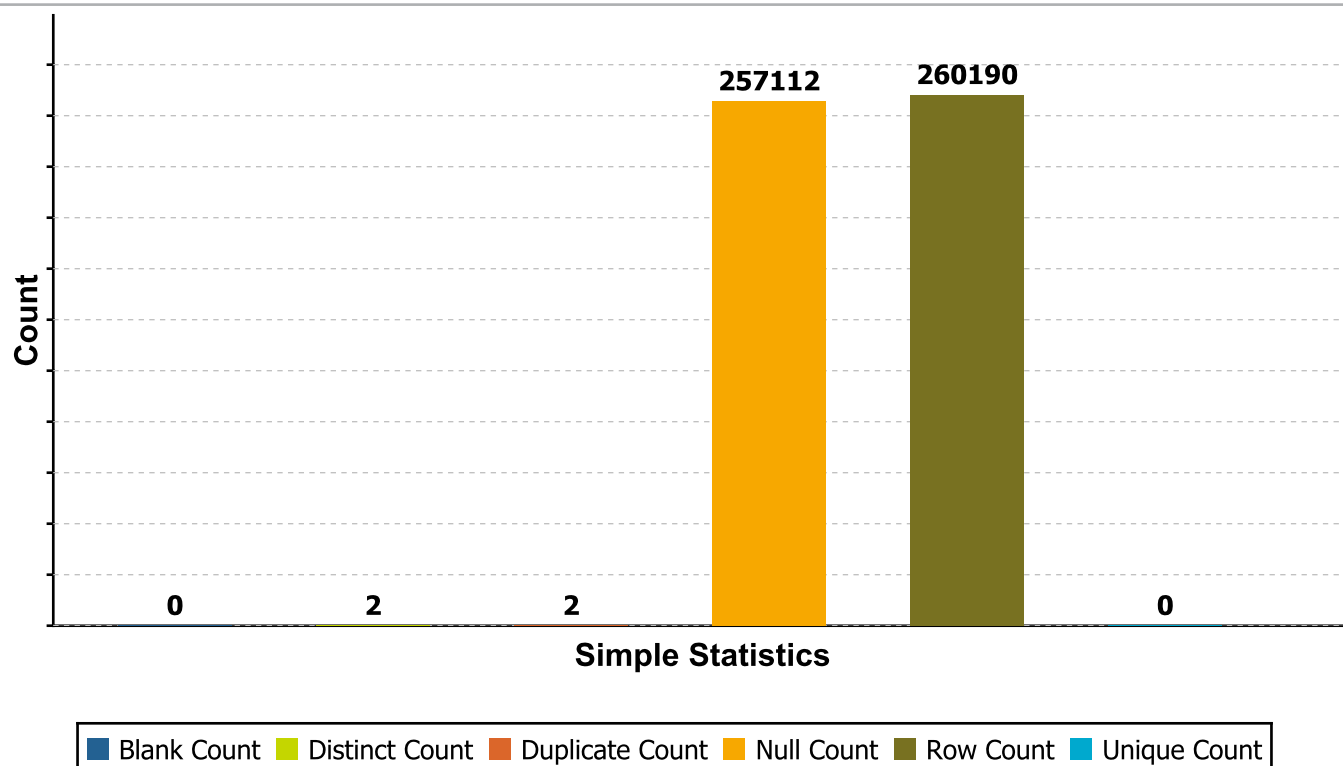
PROJECT NAME: DQTALENDPOC

ANALYSIS: office\_atom\_raw [Simple Statistics]

DURATION: 9.3820

TABLE.COLUMN: office\_atom\_raw.hier\_subcom1\_org\_cat\_desc

INDICATOR	COUNT	PERCENTAGE(%)	INDICATOR OK	INDICATOR PERC OK
Blank Count	0	0.00	N/A	N/A
Distinct Count	2	0.00	N/A	N/A
Duplicate Count	2	0.00	N/A	N/A
Null Count	257112	98.82	N/A	N/A
Row Count	260190	100.00	N/A	N/A
Unique Count	0	0.00	N/A	N/A



**SUMMARY OF ANALYSIS:**

CONNECTION: edw\_stge\_redshift

RUN TIME: 2017-01-24 11:53:01 EST

CATALOG:

AN. AUTHOR: suresh.santhanam@karsun-llc.com

SCHEMA: fpds

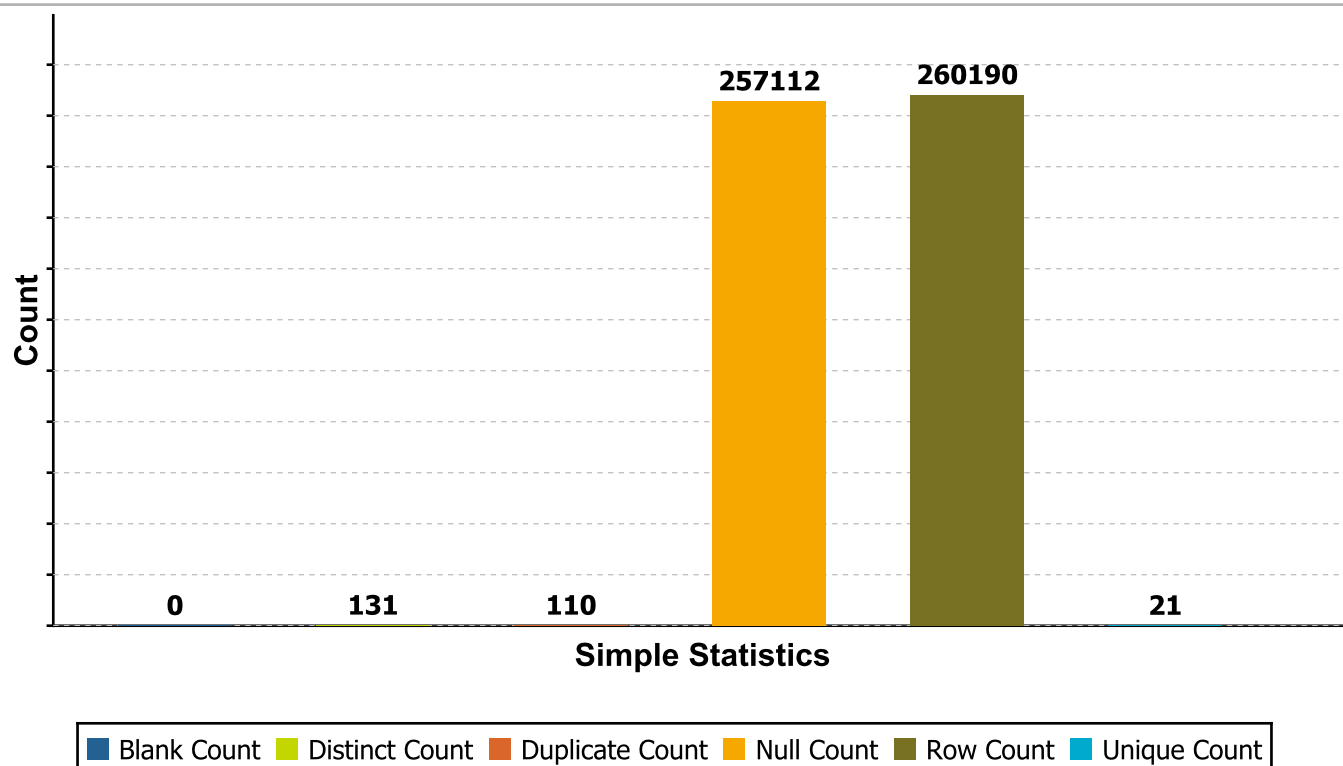
PROJECT NAME: DQTALENDPOC

ANALYSIS: office\_atom\_raw [Simple Statistics]

DURATION: 9.3820

TABLE.COLUMN: office\_atom\_raw.hier\_subcom1\_org\_desc

INDICATOR	COUNT	PERCENTAGE(%)	INDICATOR OK	INDICATOR PERC OK
Blank Count	0	0.00	N/A	N/A
Distinct Count	131	0.05	N/A	N/A
Duplicate Count	110	0.04	N/A	N/A
Null Count	257112	98.82	N/A	N/A
Row Count	260190	100.00	N/A	N/A
Unique Count	21	0.01	N/A	N/A



**SUMMARY OF ANALYSIS:**

CONNECTION: edw\_stge\_redshift

RUN TIME: 2017-01-24 11:53:01 EST

CATALOG:

AN. AUTHOR: suresh.santhanam@karsun-llc.com

SCHEMA: fpds

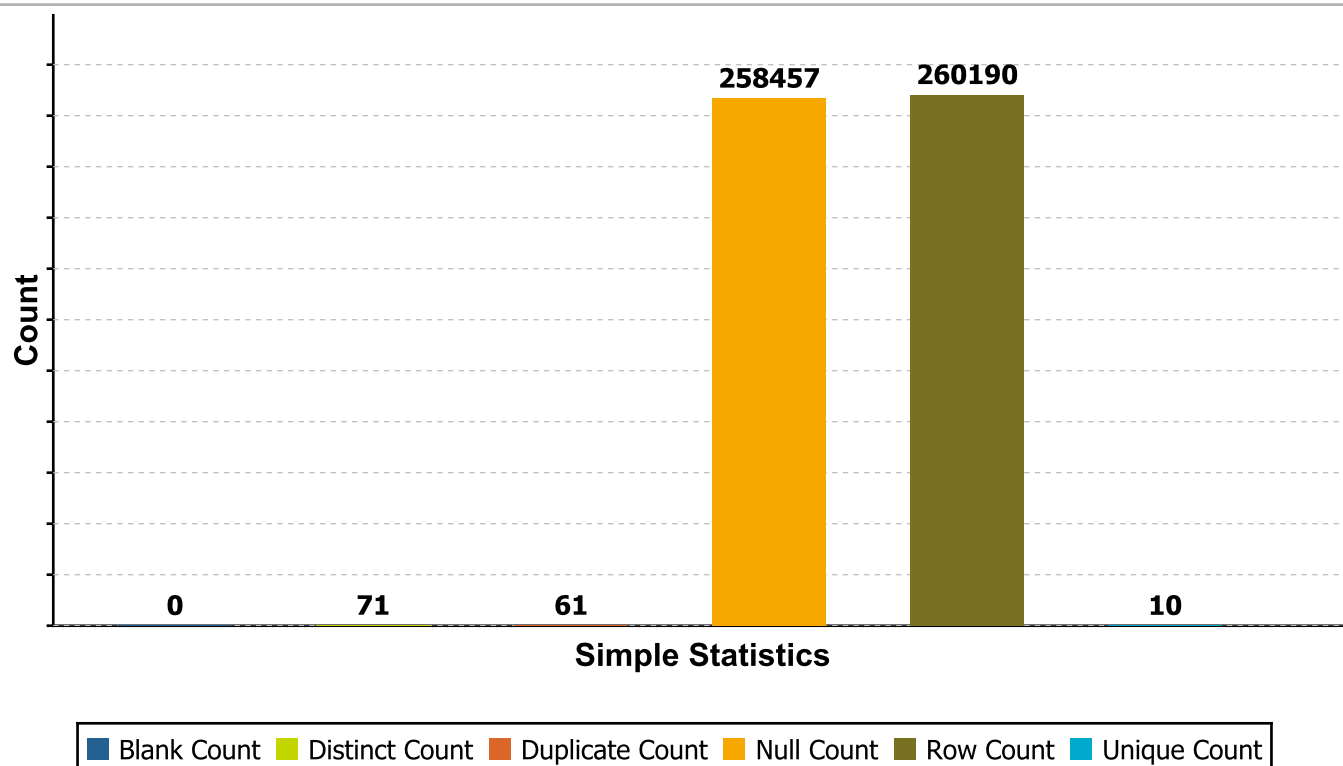
PROJECT NAME: DQTALENDPOC

ANALYSIS: office\_atom\_raw [Simple Statistics]

DURATION: 9.3820

TABLE.COLUMN: office\_atom\_raw.hier\_subcom2\_org

INDICATOR	COUNT	PERCENTAGE(%)	INDICATOR OK	INDICATOR PERC OK
Blank Count	0	0.00	N/A	N/A
Distinct Count	71	0.03	N/A	N/A
Duplicate Count	61	0.02	N/A	N/A
Null Count	258457	99.33	N/A	N/A
Row Count	260190	100.00	N/A	N/A
Unique Count	10	0.00	N/A	N/A



**SUMMARY OF ANALYSIS:**

CONNECTION: edw\_stge\_redshift

RUN TIME: 2017-01-24 11:53:01 EST

CATALOG:

AN. AUTHOR: suresh.santhanam@karsun-llc.com

SCHEMA: fpds

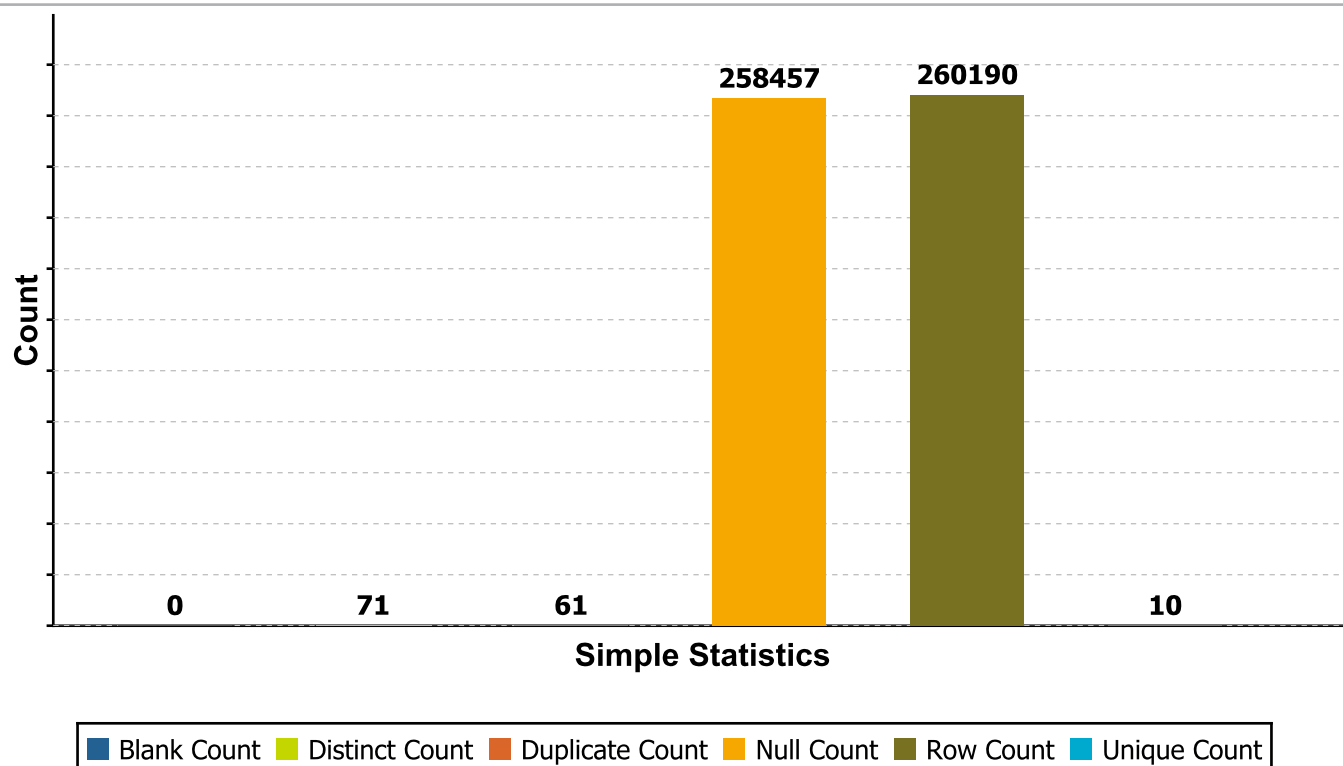
PROJECT NAME: DQTALENDPOC

ANALYSIS: office\_atom\_raw [Simple Statistics]

DURATION: 9.3820

TABLE.COLUMN: office\_atom\_raw.hier\_subcom2\_org\_id

INDICATOR	COUNT	PERCENTAGE(%)	INDICATOR OK	INDICATOR PERC OK
Blank Count	0	0.00	N/A	N/A
Distinct Count	71	0.03	N/A	N/A
Duplicate Count	61	0.02	N/A	N/A
Null Count	258457	99.33	N/A	N/A
Row Count	260190	100.00	N/A	N/A
Unique Count	10	0.00	N/A	N/A



**SUMMARY OF ANALYSIS:**

CONNECTION: edw\_stge\_redshift

RUN TIME: 2017-01-24 11:53:01 EST

CATALOG:

AN. AUTHOR: suresh.santhanam@karsun-llc.com

SCHEMA: fpds

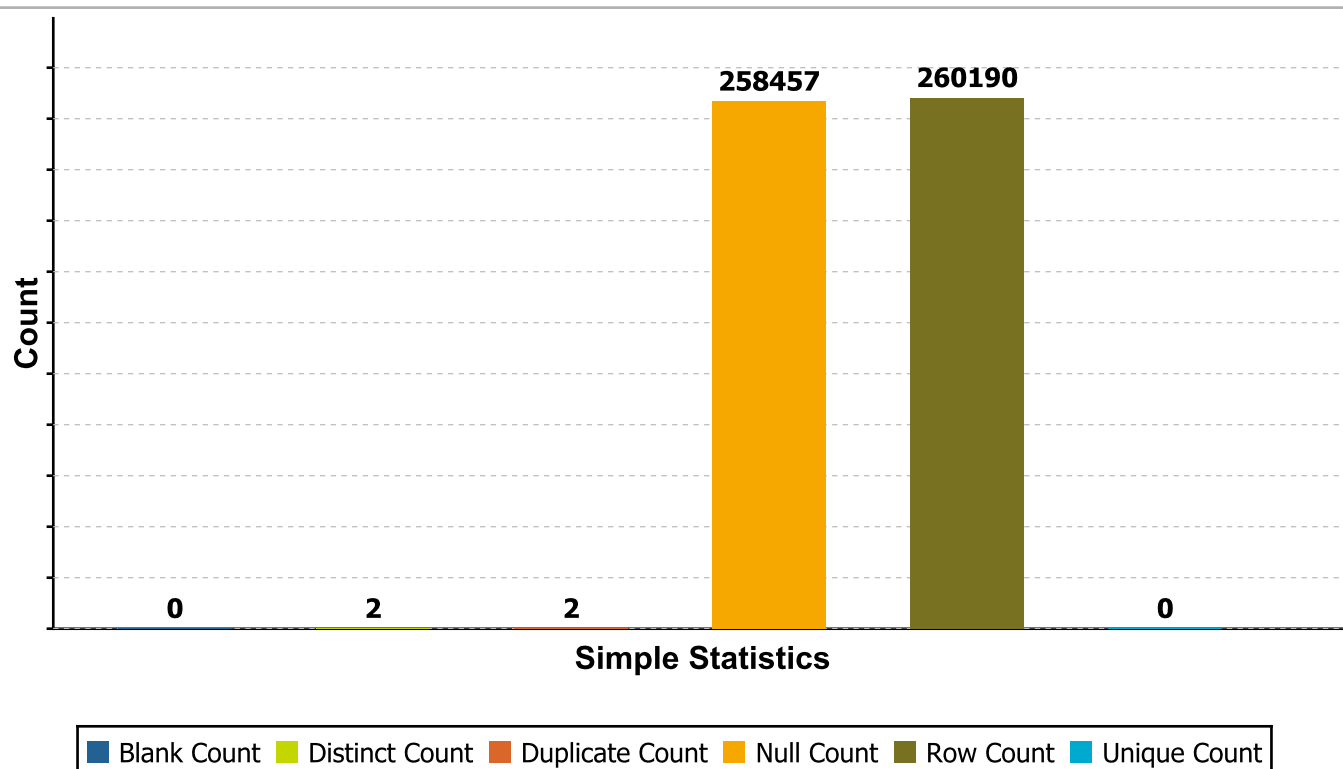
PROJECT NAME: DQTALENDPOC

ANALYSIS: office\_atom\_raw [Simple Statistics]

DURATION: 9.3820

TABLE.COLUMN: office\_atom\_raw.hier\_subcom2\_org\_cat\_id

INDICATOR	COUNT	PERCENTAGE(%)	INDICATOR OK	INDICATOR PERC OK
Blank Count	0	0.00	N/A	N/A
Distinct Count	2	0.00	N/A	N/A
Duplicate Count	2	0.00	N/A	N/A
Null Count	258457	99.33	N/A	N/A
Row Count	260190	100.00	N/A	N/A
Unique Count	0	0.00	N/A	N/A



**SUMMARY OF ANALYSIS:**

CONNECTION: edw\_stge\_redshift

RUN TIME: 2017-01-24 11:53:01 EST

CATALOG:

AN. AUTHOR: suresh.santhanam@karsun-llc.com

SCHEMA: fpds

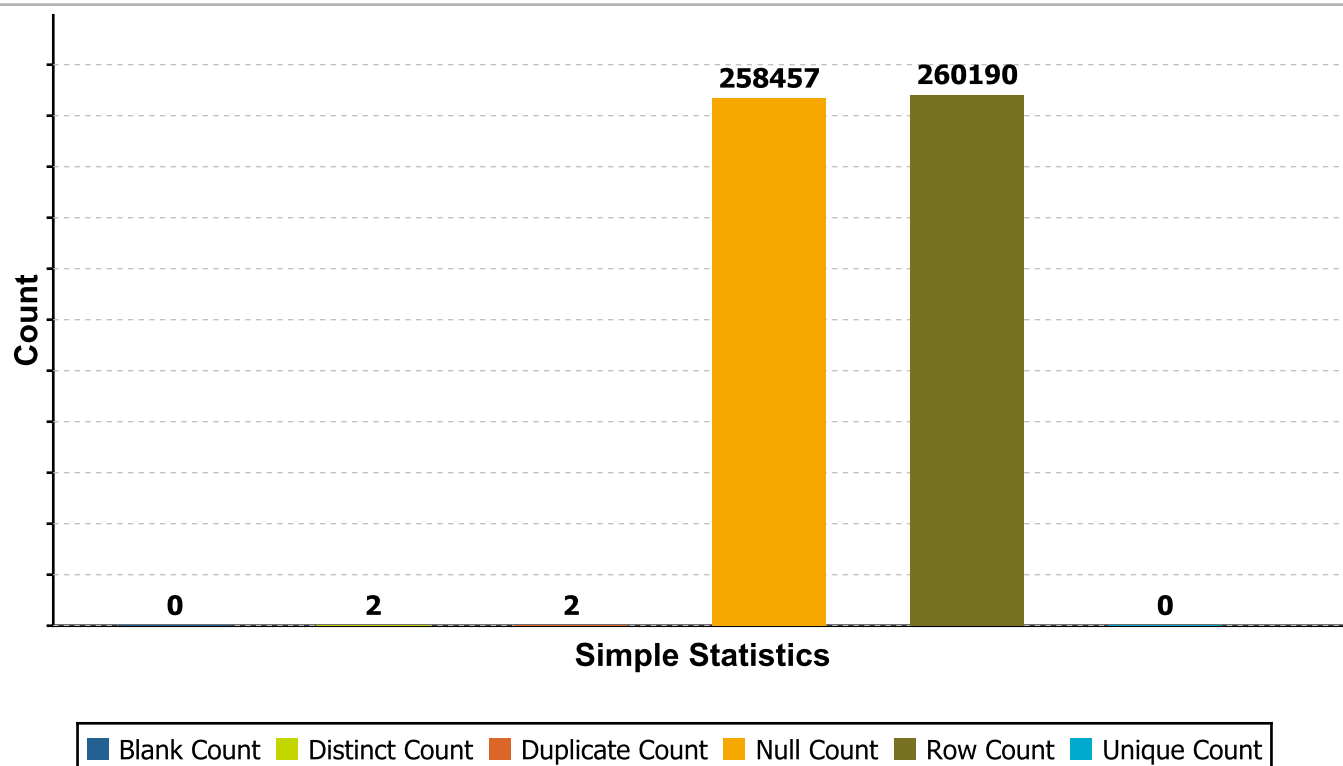
PROJECT NAME: DQTALENDPOC

ANALYSIS: office\_atom\_raw [Simple Statistics]

DURATION: 9.3820

TABLE.COLUMN: office\_atom\_raw.hier\_subcom2\_org\_cat\_desc

INDICATOR	COUNT	PERCENTAGE(%)	INDICATOR OK	INDICATOR PERC OK
Blank Count	0	0.00	N/A	N/A
Distinct Count	2	0.00	N/A	N/A
Duplicate Count	2	0.00	N/A	N/A
Null Count	258457	99.33	N/A	N/A
Row Count	260190	100.00	N/A	N/A
Unique Count	0	0.00	N/A	N/A



**SUMMARY OF ANALYSIS:**

CONNECTION: edw\_stge\_redshift

RUN TIME: 2017-01-24 11:53:01 EST

CATALOG:

AN. AUTHOR: suresh.santhanam@karsun-llc.com

SCHEMA: fpds

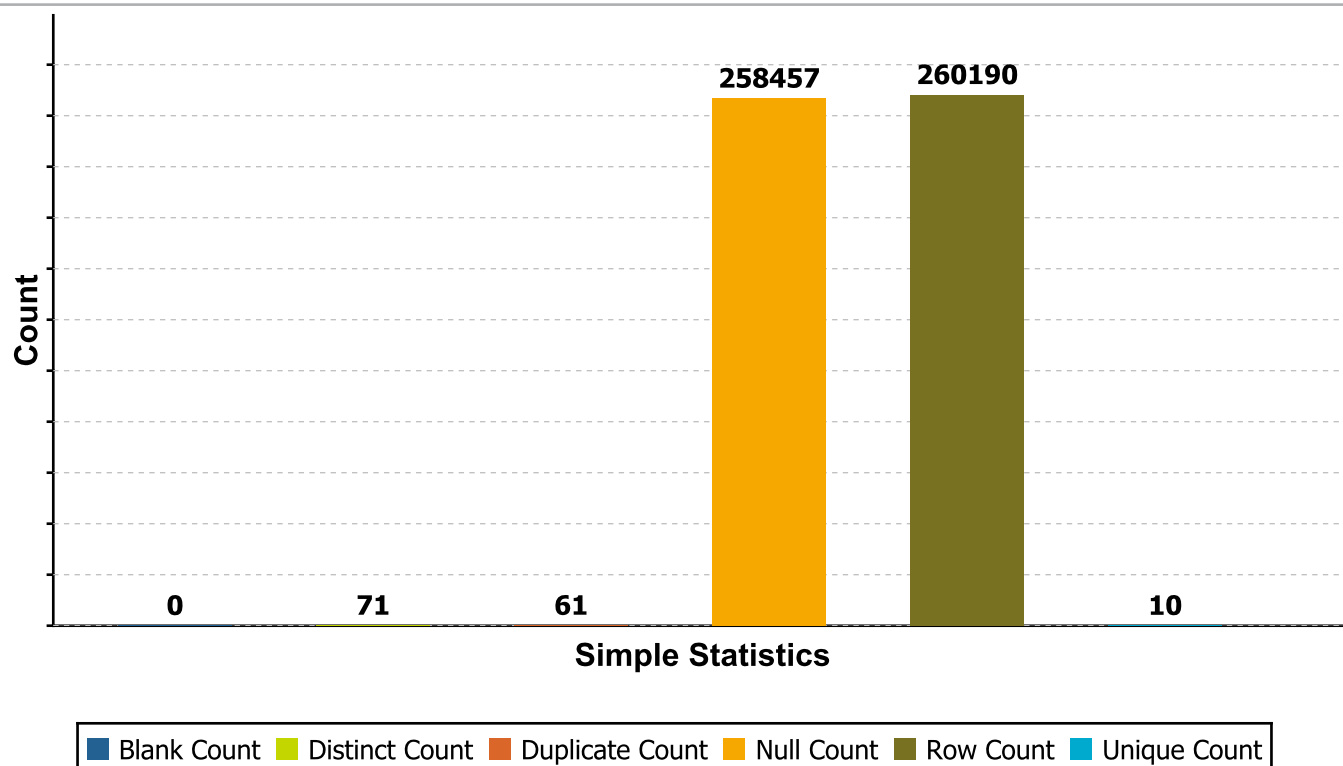
PROJECT NAME: DQTALENDPOC

ANALYSIS: office\_atom\_raw [Simple Statistics]

DURATION: 9.3820

TABLE.COLUMN: office\_atom\_raw.hier\_subcom2\_org\_desc

INDICATOR	COUNT	PERCENTAGE(%)	INDICATOR OK	INDICATOR PERC OK
Blank Count	0	0.00	N/A	N/A
Distinct Count	71	0.03	N/A	N/A
Duplicate Count	61	0.02	N/A	N/A
Null Count	258457	99.33	N/A	N/A
Row Count	260190	100.00	N/A	N/A
Unique Count	10	0.00	N/A	N/A





**SUMMARY OF ANALYSIS:**

CONNECTION: edw\_stge\_redshift

RUN TIME: 2017-01-24 11:53:01 EST

CATALOG:

AN. AUTHOR: suresh.santhanam@karsun-llc.com

SCHEMA: fpds

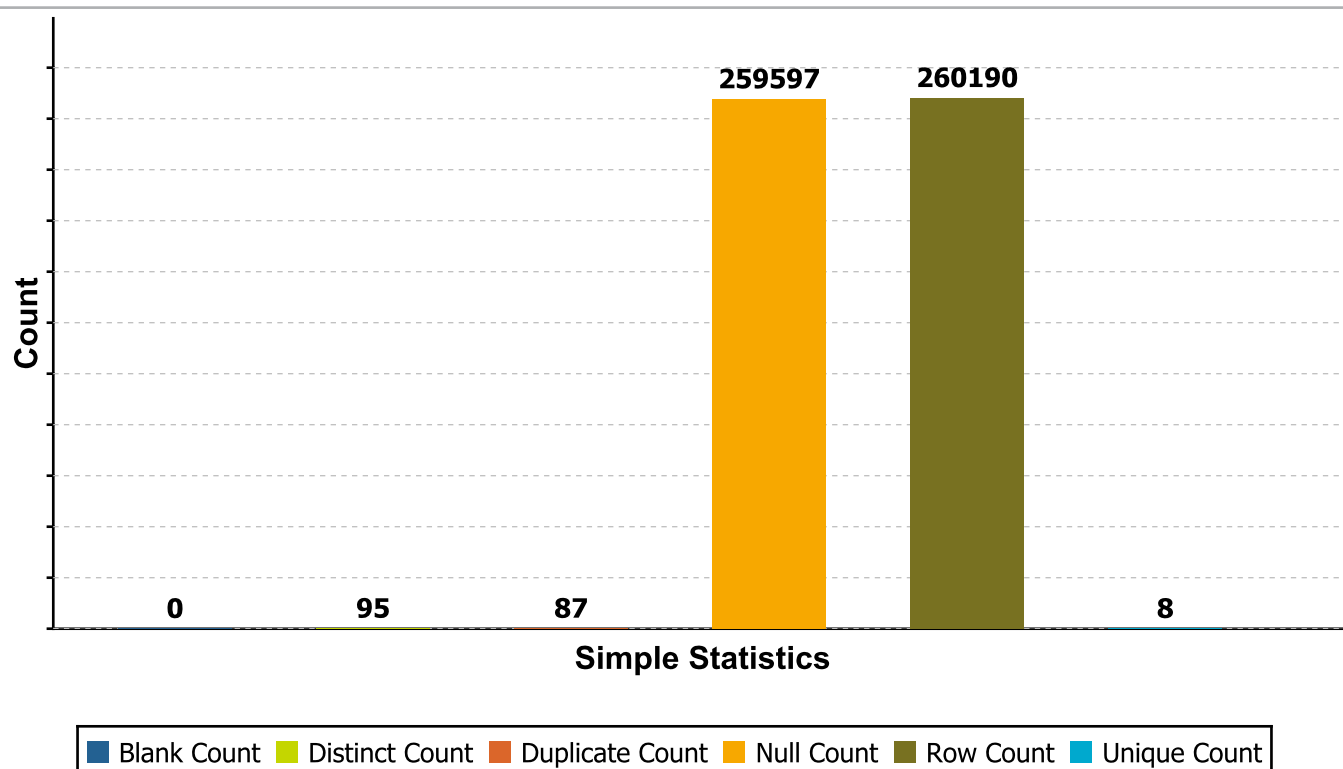
PROJECT NAME: DQTALENDPOC

ANALYSIS: office\_atom\_raw [Simple Statistics]

DURATION: 9.3820

TABLE.COLUMN: office\_atom\_raw.hier\_subcom3\_org

INDICATOR	COUNT	PERCENTAGE(%)	INDICATOR OK	INDICATOR PERC OK
Blank Count	0	0.00	N/A	N/A
Distinct Count	95	0.04	N/A	N/A
Duplicate Count	87	0.03	N/A	N/A
Null Count	259597	99.77	N/A	N/A
Row Count	260190	100.00	N/A	N/A
Unique Count	8	0.00	N/A	N/A



**SUMMARY OF ANALYSIS:**

CONNECTION: edw\_stge\_redshift

RUN TIME: 2017-01-24 11:53:01 EST

CATALOG:

AN. AUTHOR: suresh.santhanam@karsun-llc.com

SCHEMA: fpds

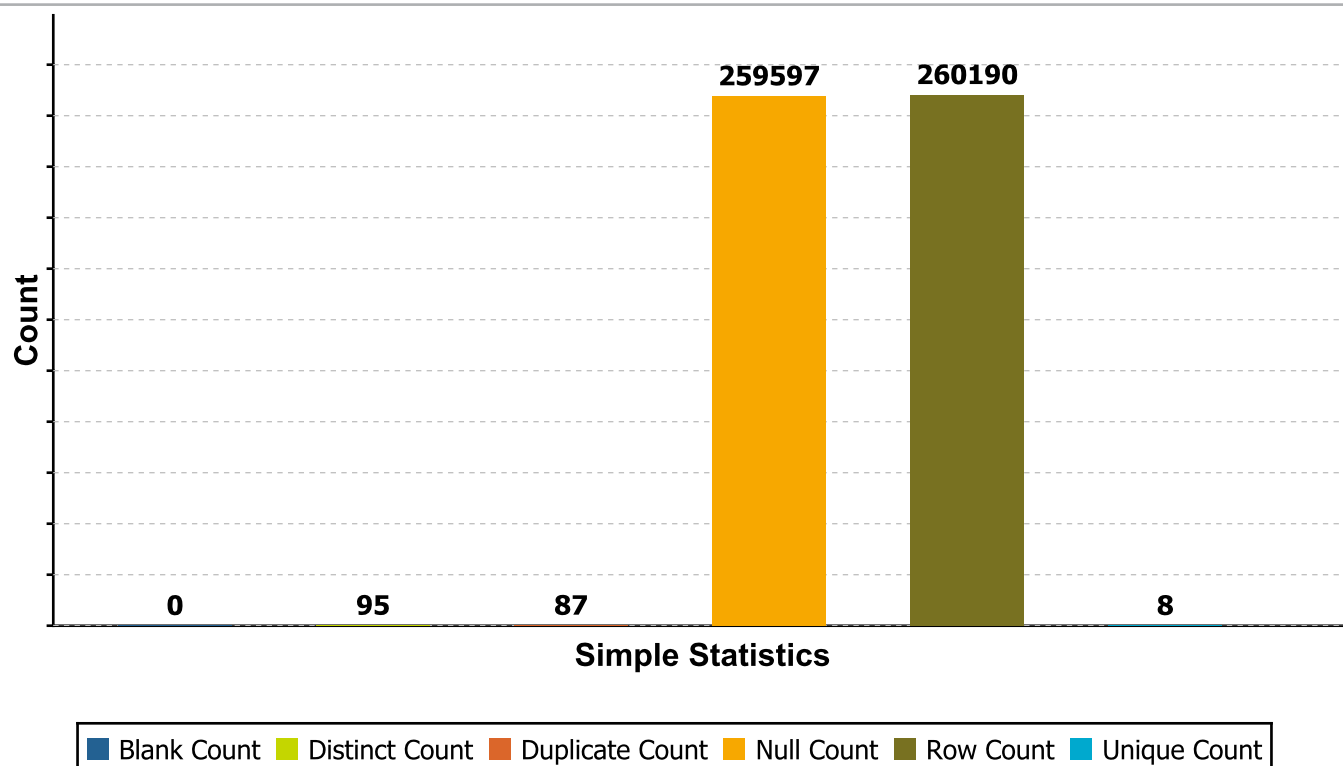
PROJECT NAME: DQTALENDPOC

ANALYSIS: office\_atom\_raw [Simple Statistics]

DURATION: 9.3820

TABLE.COLUMN: office\_atom\_raw.hier\_subcom3\_org\_id

INDICATOR	COUNT	PERCENTAGE(%)	INDICATOR OK	INDICATOR PERC OK
Blank Count	0	0.00	N/A	N/A
Distinct Count	95	0.04	N/A	N/A
Duplicate Count	87	0.03	N/A	N/A
Null Count	259597	99.77	N/A	N/A
Row Count	260190	100.00	N/A	N/A
Unique Count	8	0.00	N/A	N/A



**SUMMARY OF ANALYSIS:**

CONNECTION: edw\_stge\_redshift

RUN TIME: 2017-01-24 11:53:01 EST

CATALOG:

AN. AUTHOR: suresh.santhanam@karsun-llc.com

SCHEMA: fpds

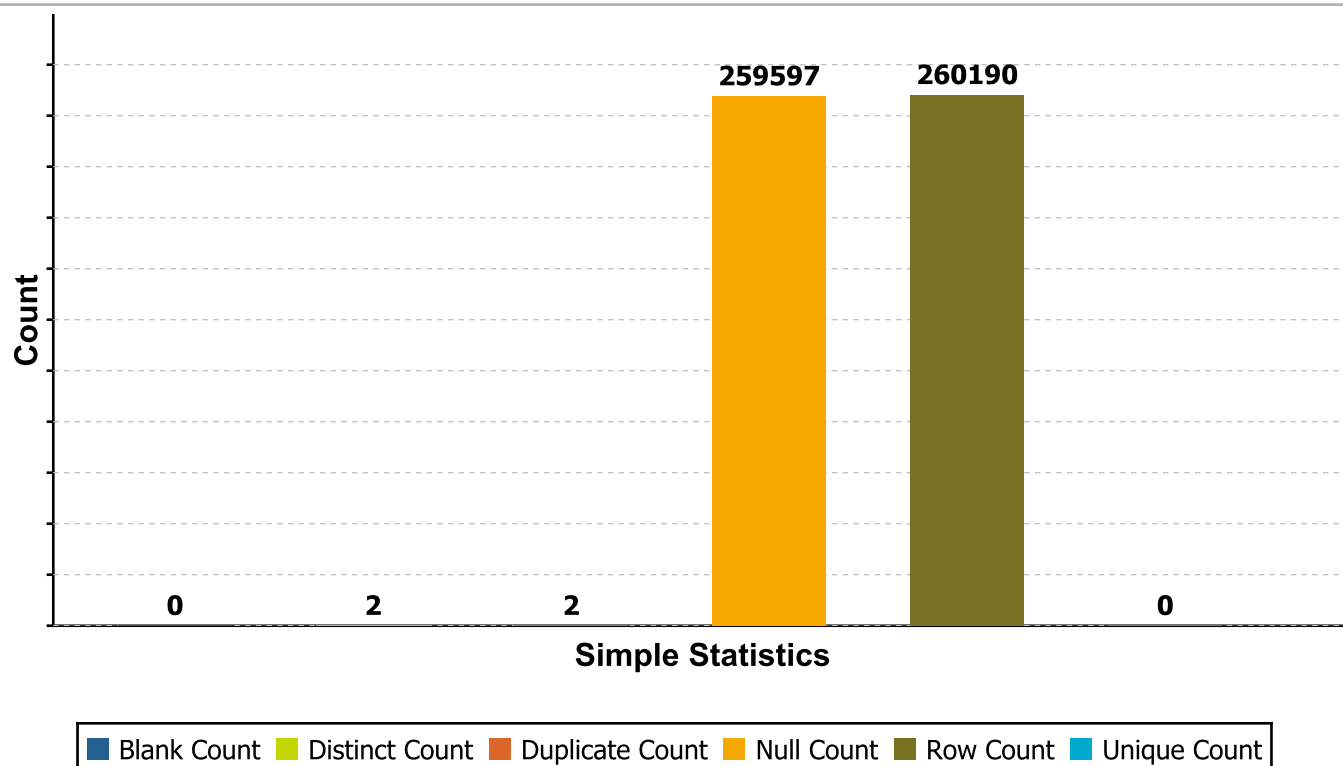
PROJECT NAME: DQTALENDPOC

ANALYSIS: office\_atom\_raw [Simple Statistics]

DURATION: 9.3820

TABLE.COLUMN: office\_atom\_raw.hier\_subcom3\_org\_cat\_id

INDICATOR	COUNT	PERCENTAGE(%)	INDICATOR OK	INDICATOR PERC OK
Blank Count	0	0.00	N/A	N/A
Distinct Count	2	0.00	N/A	N/A
Duplicate Count	2	0.00	N/A	N/A
Null Count	259597	99.77	N/A	N/A
Row Count	260190	100.00	N/A	N/A
Unique Count	0	0.00	N/A	N/A



**SUMMARY OF ANALYSIS:**

CONNECTION: edw\_stge\_redshift

RUN TIME: 2017-01-24 11:53:01 EST

CATALOG:

AN. AUTHOR: suresh.santhanam@karsun-llc.com

SCHEMA: fpds

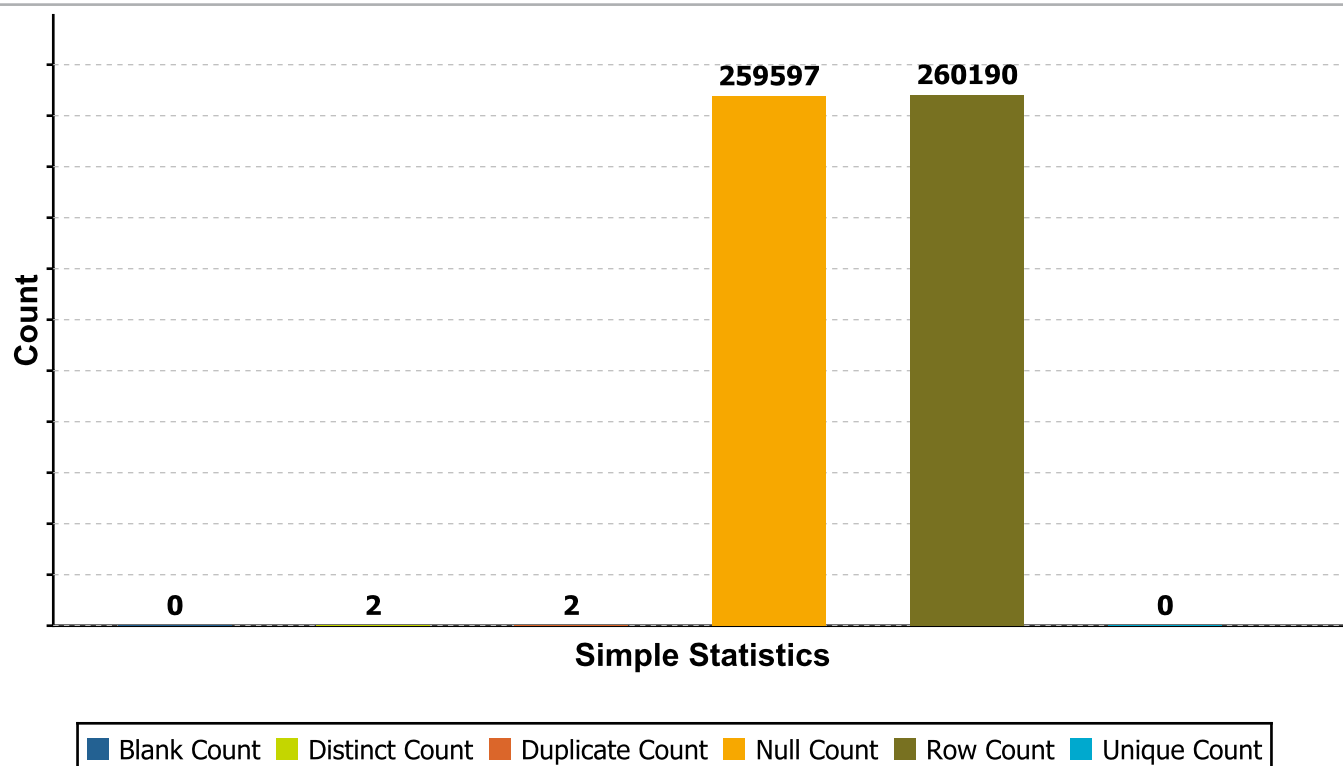
PROJECT NAME: DQTALENDPOC

ANALYSIS: office\_atom\_raw [Simple Statistics]

DURATION: 9.3820

TABLE.COLUMN: office\_atom\_raw.hier\_subcom3\_org\_cat\_desc

INDICATOR	COUNT	PERCENTAGE(%)	INDICATOR OK	INDICATOR PERC OK
Blank Count	0	0.00	N/A	N/A
Distinct Count	2	0.00	N/A	N/A
Duplicate Count	2	0.00	N/A	N/A
Null Count	259597	99.77	N/A	N/A
Row Count	260190	100.00	N/A	N/A
Unique Count	0	0.00	N/A	N/A



**SUMMARY OF ANALYSIS:**

CONNECTION: edw\_stge\_redshift

RUN TIME: 2017-01-24 11:53:01 EST

CATALOG:

AN. AUTHOR: suresh.santhanam@karsun-llc.com

SCHEMA: fpds

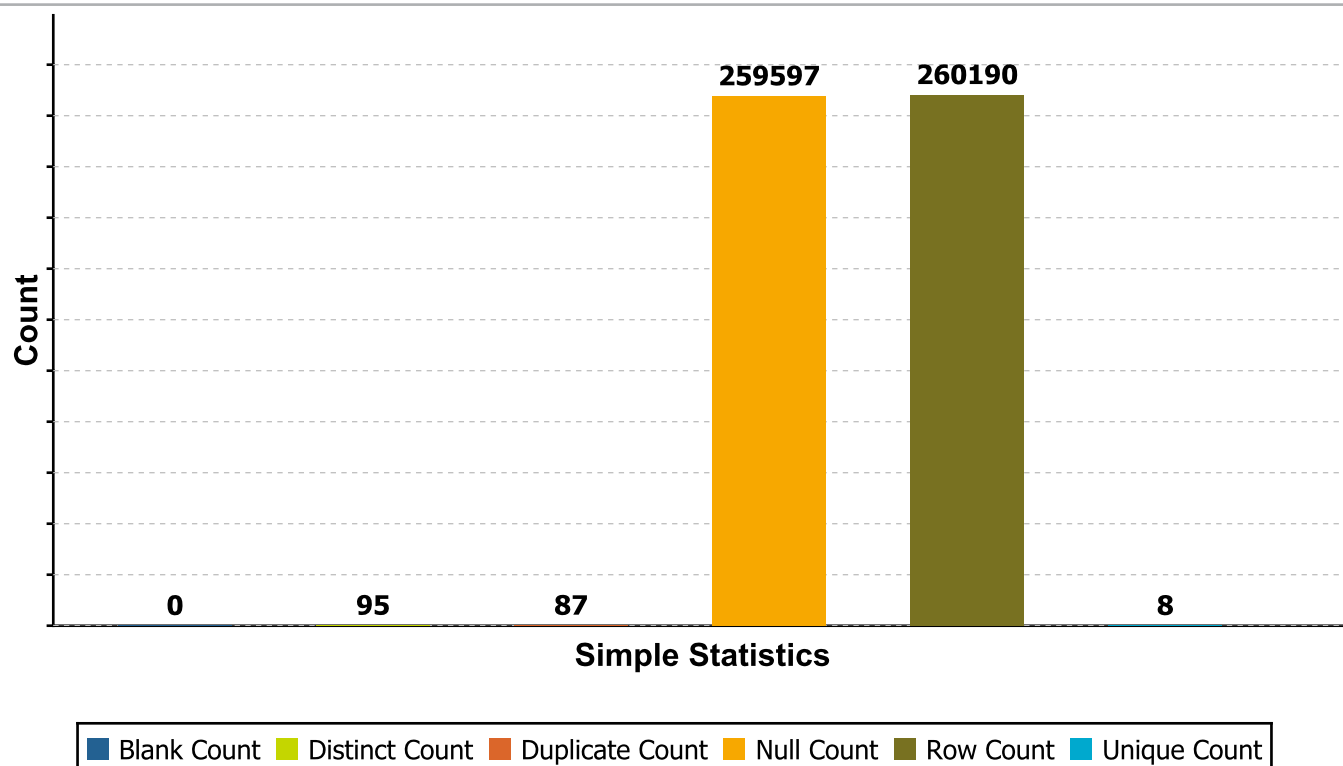
PROJECT NAME: DQTALENDPOC

ANALYSIS: office\_atom\_raw [Simple Statistics]

DURATION: 9.3820

TABLE.COLUMN: office\_atom\_raw.hier\_subcom3\_org\_desc

INDICATOR	COUNT	PERCENTAGE(%)	INDICATOR OK	INDICATOR PERC OK
Blank Count	0	0.00	N/A	N/A
Distinct Count	95	0.04	N/A	N/A
Duplicate Count	87	0.03	N/A	N/A
Null Count	259597	99.77	N/A	N/A
Row Count	260190	100.00	N/A	N/A
Unique Count	8	0.00	N/A	N/A



**SUMMARY OF ANALYSIS:**

CONNECTION: edw\_stge\_redshift

RUN TIME: 2017-01-24 11:53:01 EST

CATALOG:

AN. AUTHOR: suresh.santhanam@karsun-llc.com

SCHEMA: fpds

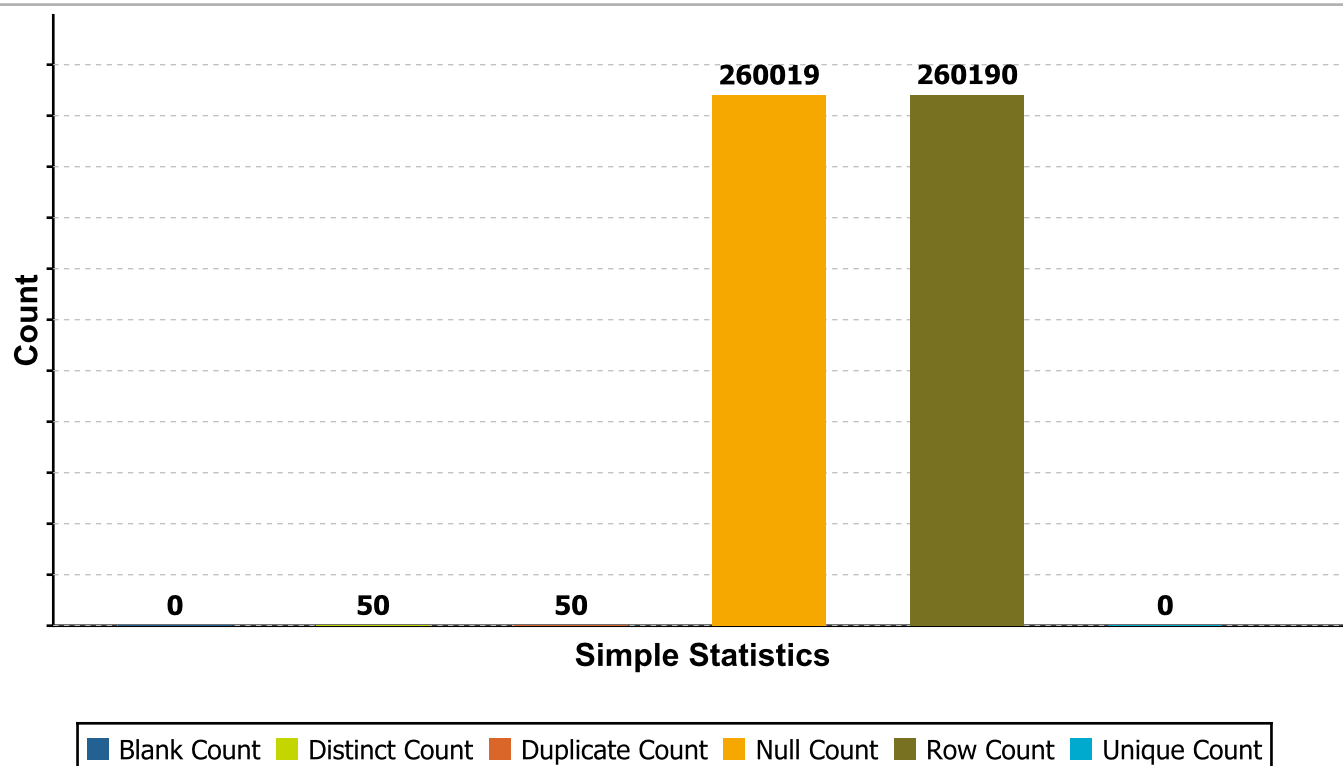
PROJECT NAME: DQTALENDPOC

ANALYSIS: office\_atom\_raw [Simple Statistics]

DURATION: 9.3820

TABLE.COLUMN: office\_atom\_raw.hier\_subcom4\_org

INDICATOR	COUNT	PERCENTAGE(%)	INDICATOR OK	INDICATOR PERC OK
Blank Count	0	0.00	N/A	N/A
Distinct Count	50	0.02	N/A	N/A
Duplicate Count	50	0.02	N/A	N/A
Null Count	260019	99.93	N/A	N/A
Row Count	260190	100.00	N/A	N/A
Unique Count	0	0.00	N/A	N/A



**SUMMARY OF ANALYSIS:**

CONNECTION: edw\_stge\_redshift

RUN TIME: 2017-01-24 11:53:01 EST

CATALOG:

AN. AUTHOR: suresh.santhanam@karsun-llc.com

SCHEMA: fpds

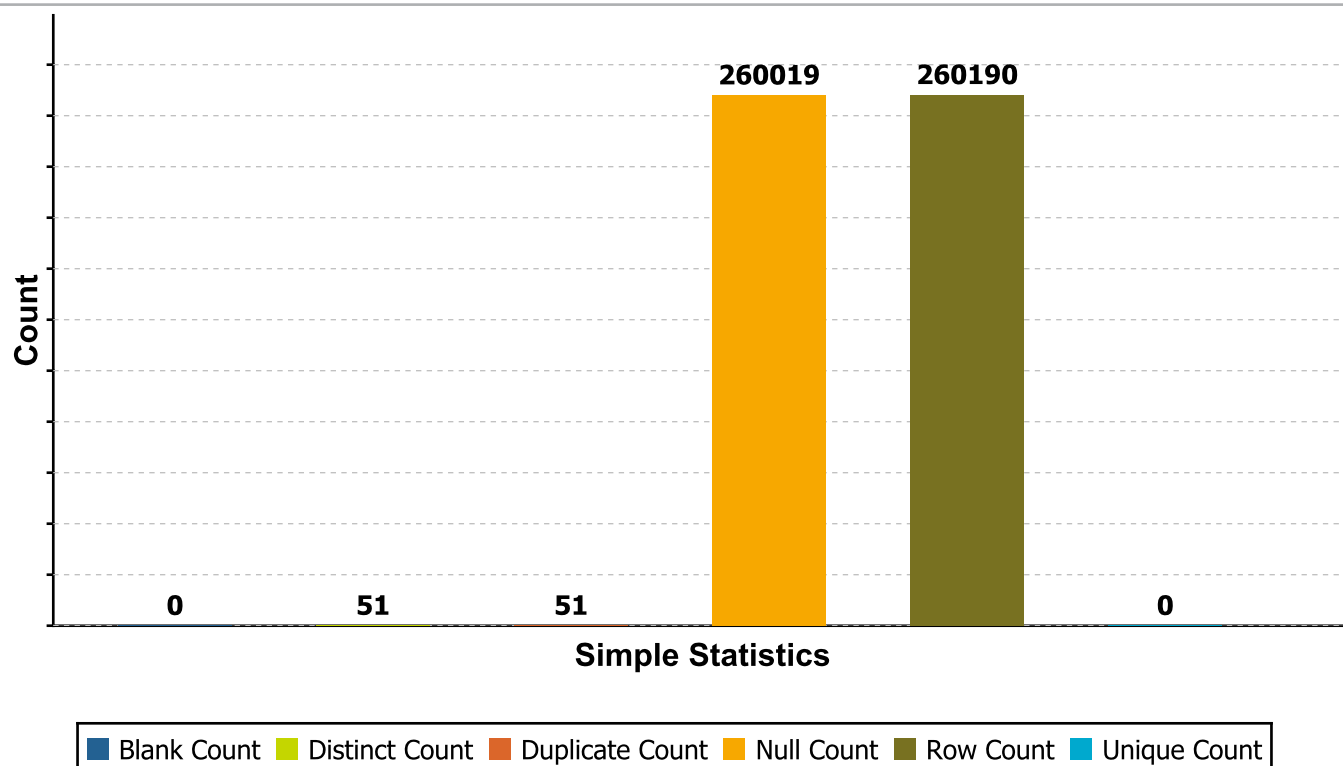
PROJECT NAME: DQTALENDPOC

ANALYSIS: office\_atom\_raw [Simple Statistics]

DURATION: 9.3820

TABLE.COLUMN: office\_atom\_raw.hier\_subcom4\_org\_id

INDICATOR	COUNT	PERCENTAGE(%)	INDICATOR OK	INDICATOR PERC OK
Blank Count	0	0.00	N/A	N/A
Distinct Count	51	0.02	N/A	N/A
Duplicate Count	51	0.02	N/A	N/A
Null Count	260019	99.93	N/A	N/A
Row Count	260190	100.00	N/A	N/A
Unique Count	0	0.00	N/A	N/A



**SUMMARY OF ANALYSIS:**

CONNECTION: edw\_stge\_redshift

RUN TIME: 2017-01-24 11:53:01 EST

CATALOG:

AN. AUTHOR: suresh.santhanam@karsun-llc.com

SCHEMA: fpds

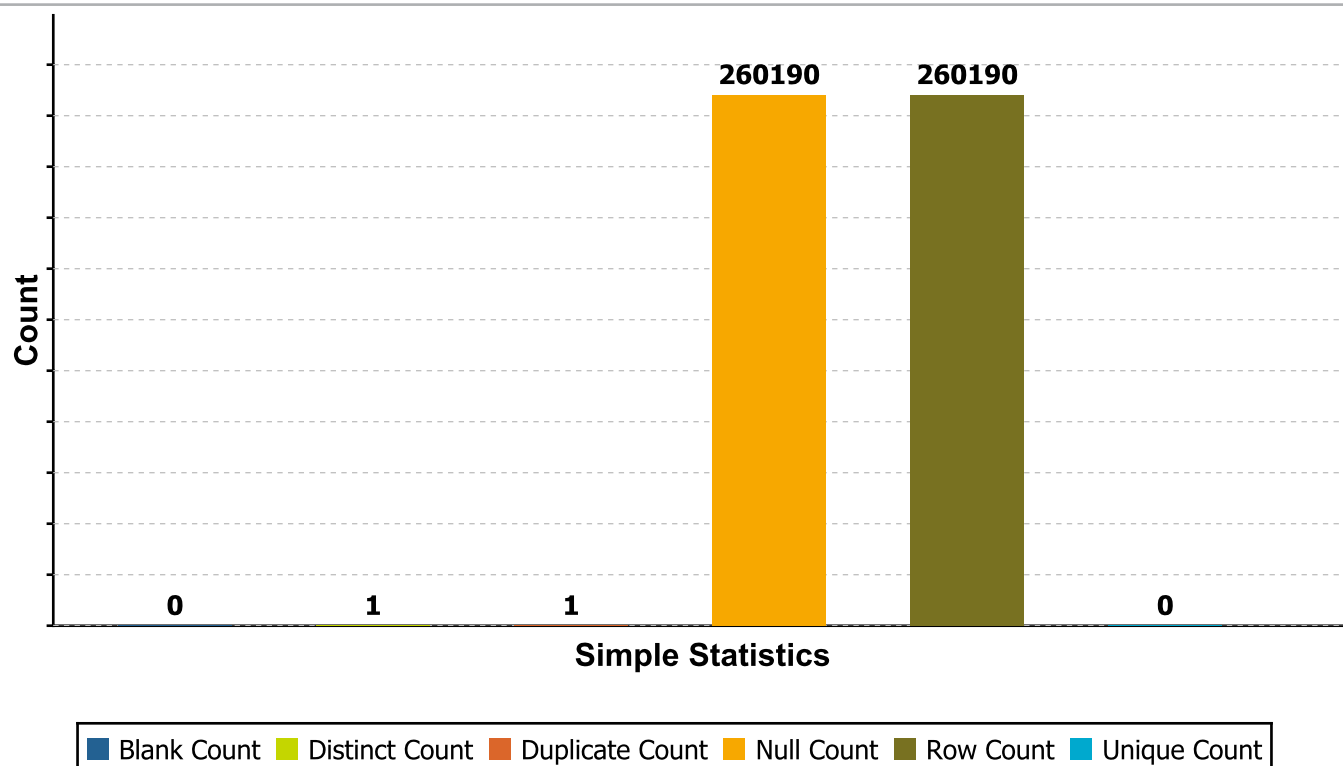
PROJECT NAME: DQTALENDPOC

ANALYSIS: office\_atom\_raw [Simple Statistics]

DURATION: 9.3820

TABLE.COLUMN: office\_atom\_raw.hier\_subcom4\_org\_cat\_id

INDICATOR	COUNT	PERCENTAGE(%)	INDICATOR OK	INDICATOR PERC OK
Blank Count	0	0.00	N/A	N/A
Distinct Count	1	0.00	N/A	N/A
Duplicate Count	1	0.00	N/A	N/A
Null Count	260190	100.00	N/A	N/A
Row Count	260190	100.00	N/A	N/A
Unique Count	0	0.00	N/A	N/A





**SUMMARY OF ANALYSIS:**

CONNECTION: edw\_stge\_redshift

RUN TIME: 2017-01-24 11:53:01 EST

CATALOG:

AN. AUTHOR: suresh.santhanam@karsun-llc.com

SCHEMA: fpds

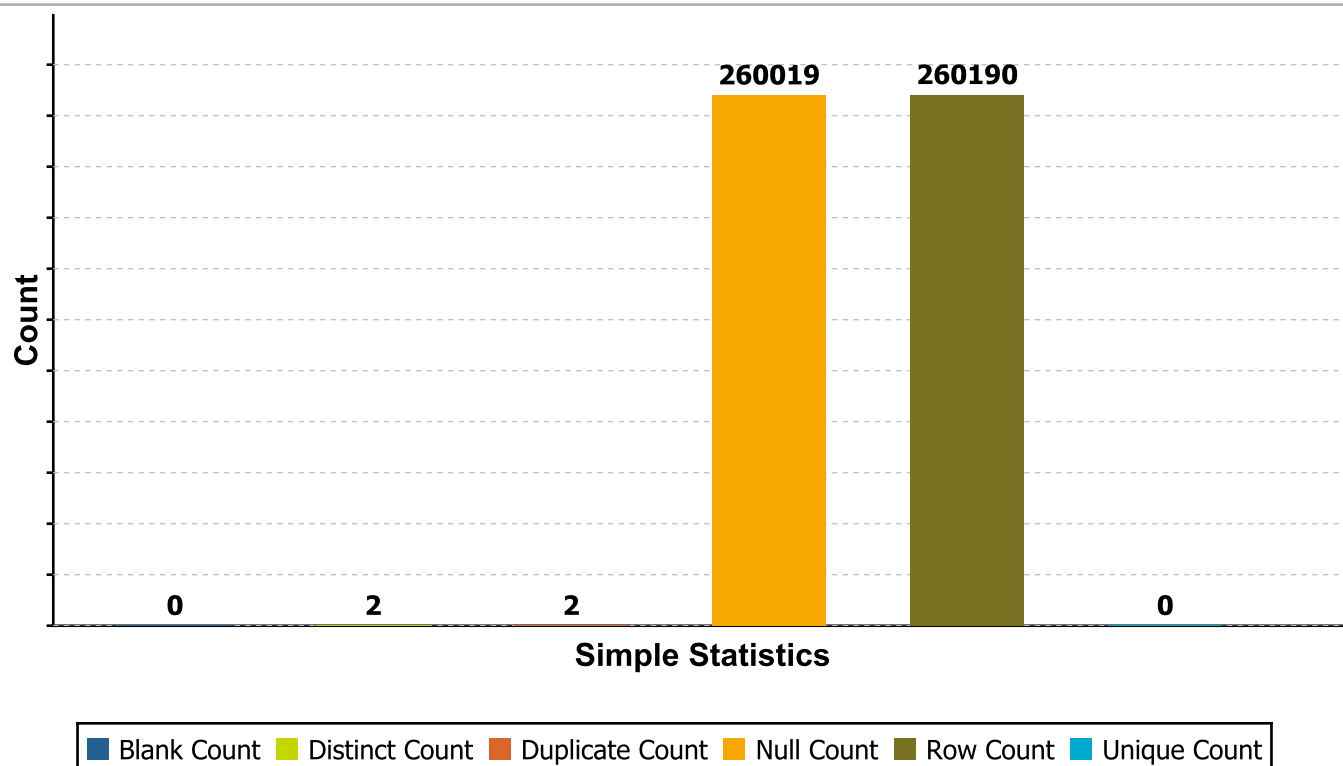
PROJECT NAME: DQTALENDPOC

ANALYSIS: office\_atom\_raw [Simple Statistics]

DURATION: 9.3820

TABLE.COLUMN: office\_atom\_raw.hier\_subcom4\_org\_cat\_desc

INDICATOR	COUNT	PERCENTAGE(%)	INDICATOR OK	INDICATOR PERC OK
Blank Count	0	0.00	N/A	N/A
Distinct Count	2	0.00	N/A	N/A
Duplicate Count	2	0.00	N/A	N/A
Null Count	260019	99.93	N/A	N/A
Row Count	260190	100.00	N/A	N/A
Unique Count	0	0.00	N/A	N/A



**SUMMARY OF ANALYSIS:**

CONNECTION: edw\_stge\_redshift

RUN TIME: 2017-01-24 11:53:01 EST

CATALOG:

AN. AUTHOR: suresh.santhanam@karsun-llc.com

SCHEMA: fpds

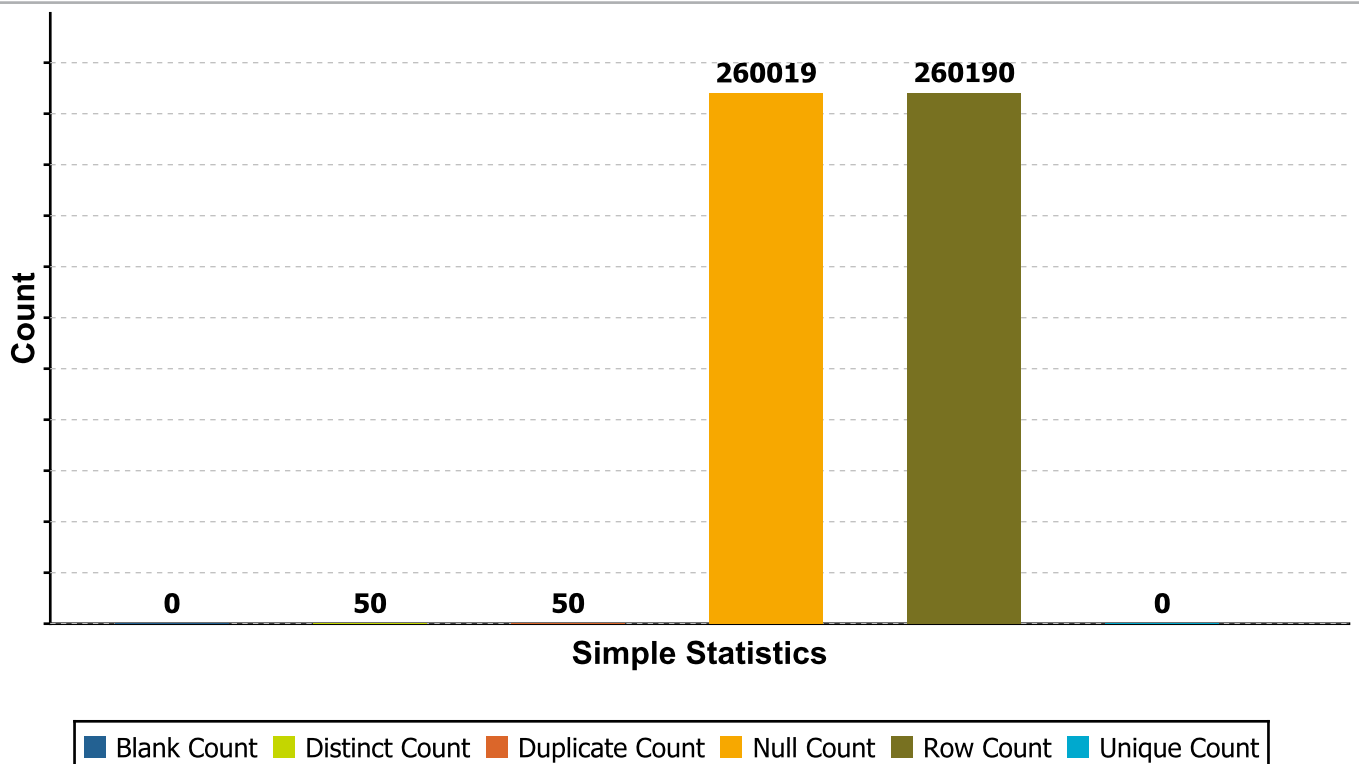
PROJECT NAME: DQTALENDPOC

ANALYSIS: office\_atom\_raw [Simple Statistics]

DURATION: 9.3820

TABLE.COLUMN: office\_atom\_raw.hier\_subcom4\_org\_desc

INDICATOR	COUNT	PERCENTAGE(%)	INDICATOR OK	INDICATOR PERC OK
Blank Count	0	0.00	N/A	N/A
Distinct Count	50	0.02	N/A	N/A
Duplicate Count	50	0.02	N/A	N/A
Null Count	260019	99.93	N/A	N/A
Row Count	260190	100.00	N/A	N/A
Unique Count	0	0.00	N/A	N/A



**SUMMARY OF ANALYSIS:**

CONNECTION: edw\_stge\_redshift

RUN TIME: 2017-01-24 11:53:01 EST

CATALOG:

AN. AUTHOR: suresh.santhanam@karsun-llc.com

SCHEMA: fpds

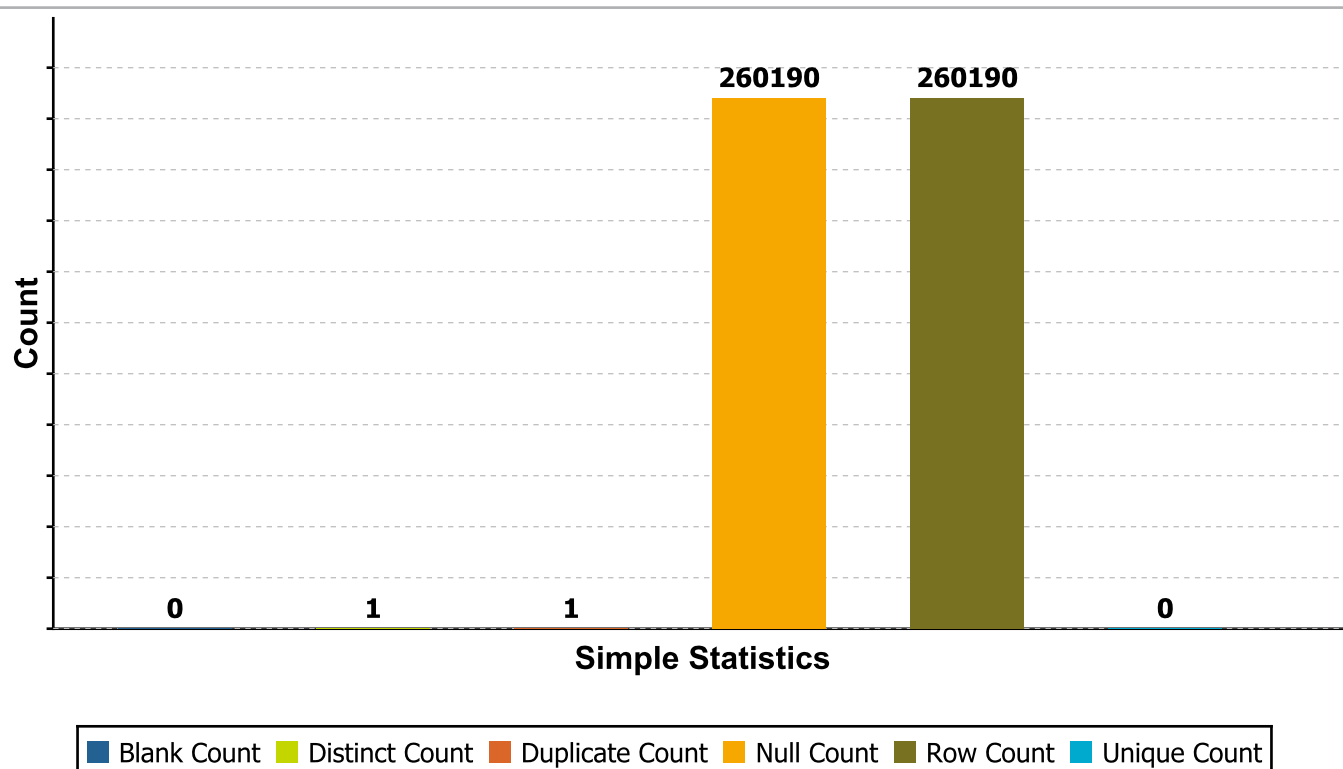
PROJECT NAME: DQTALENDPOC

ANALYSIS: office\_atom\_raw [Simple Statistics]

DURATION: 9.3820

TABLE.COLUMN: office\_atom\_raw.hier\_start\_date

INDICATOR	COUNT	PERCENTAGE(%)	INDICATOR OK	INDICATOR PERC OK
Blank Count	0	0.00	N/A	N/A
Distinct Count	1	0.00	N/A	N/A
Duplicate Count	1	0.00	N/A	N/A
Null Count	260190	100.00	N/A	N/A
Row Count	260190	100.00	N/A	N/A
Unique Count	0	0.00	N/A	N/A



**SUMMARY OF ANALYSIS:**

CONNECTION: edw\_stge\_redshift

RUN TIME: 2017-01-24 11:53:01 EST

CATALOG:

AN. AUTHOR: suresh.santhanam@karsun-llc.com

SCHEMA: fpds

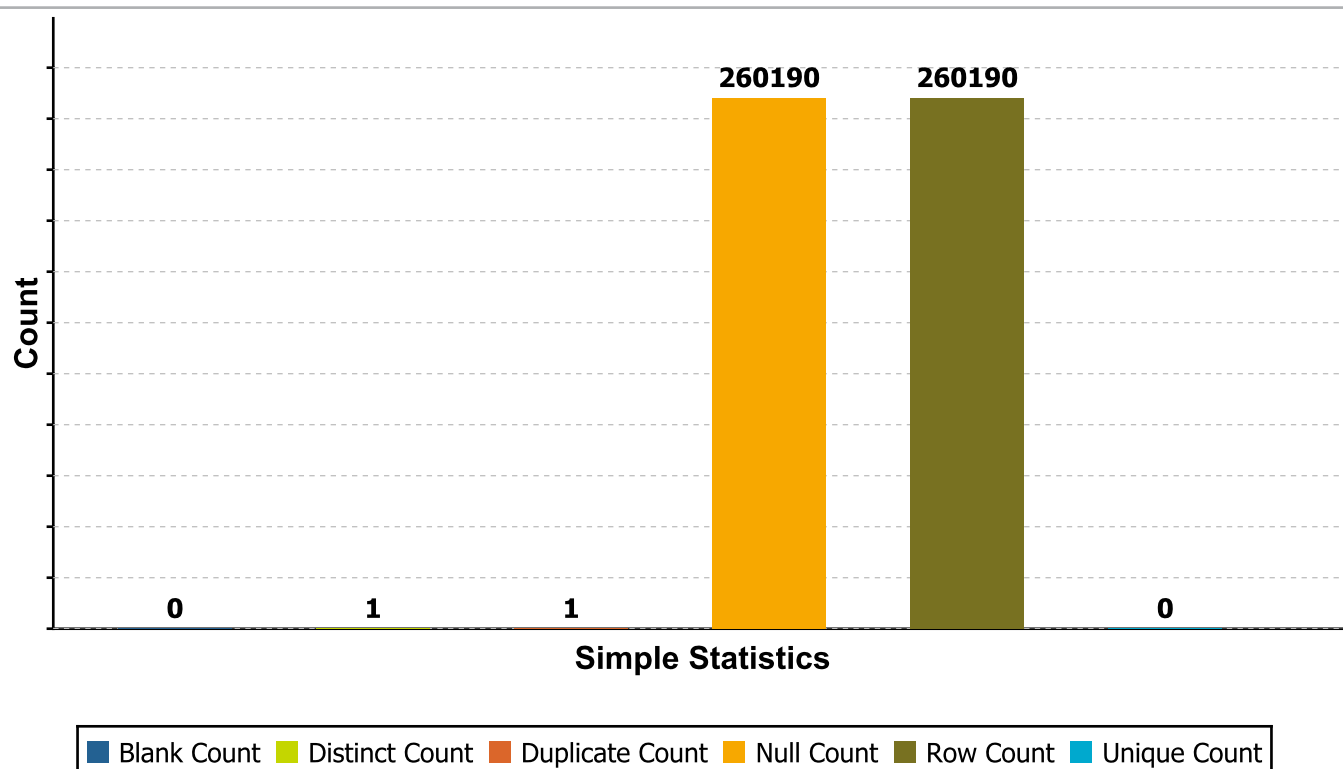
PROJECT NAME: DQTALENDPOC

ANALYSIS: office\_atom\_raw [Simple Statistics]

DURATION: 9.3820

TABLE.COLUMN: office\_atom\_raw.hier\_end\_date

INDICATOR	COUNT	PERCENTAGE(%)	INDICATOR OK	INDICATOR PERC OK
Blank Count	0	0.00	N/A	N/A
Distinct Count	1	0.00	N/A	N/A
Duplicate Count	1	0.00	N/A	N/A
Null Count	260190	100.00	N/A	N/A
Row Count	260190	100.00	N/A	N/A
Unique Count	0	0.00	N/A	N/A



**SUMMARY OF ANALYSIS:**

CONNECTION: edw\_stge\_redshift

RUN TIME: 2017-01-24 11:53:01 EST

CATALOG:

AN. AUTHOR: suresh.santhanam@karsun-llc.com

SCHEMA: fpds

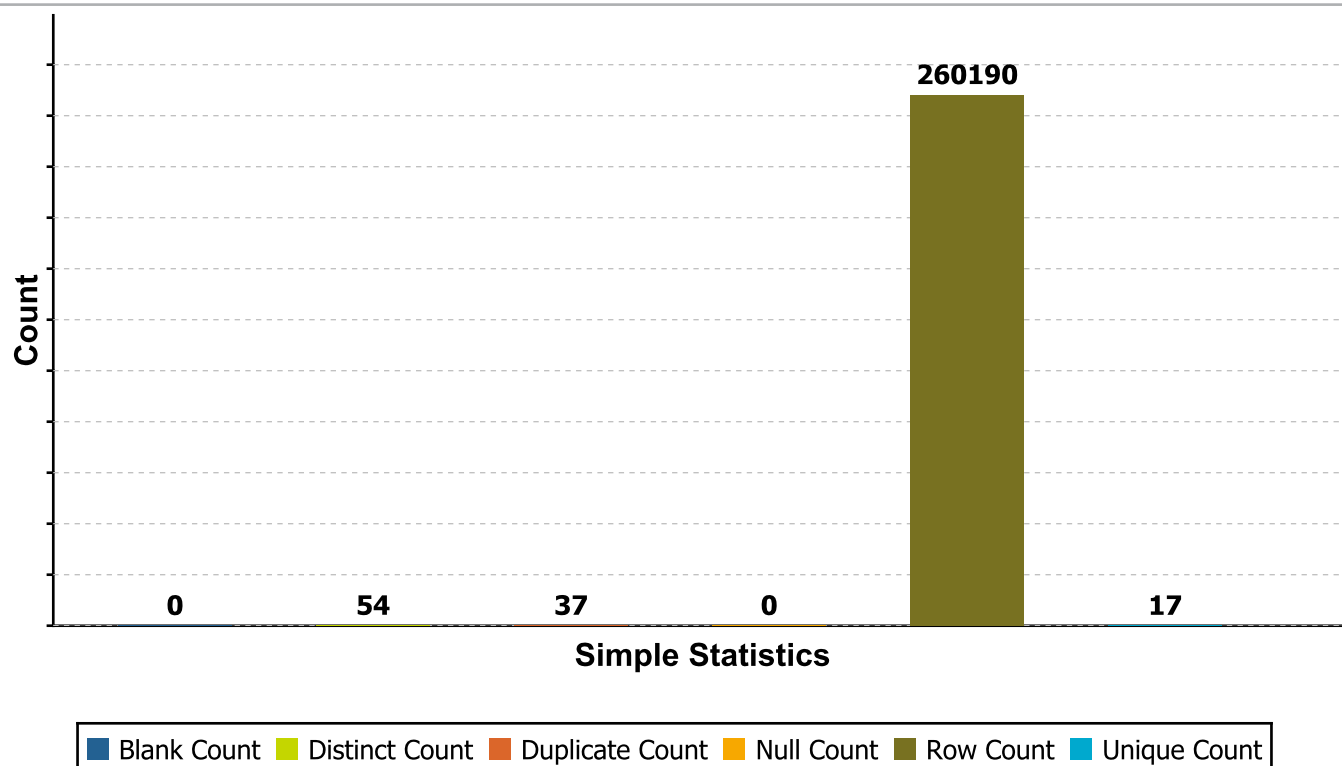
PROJECT NAME: DQTALENDPOC

ANALYSIS: office\_atom\_raw [Simple Statistics]

DURATION: 9.3820

TABLE.COLUMN: office\_atom\_raw.last\_modified\_by

INDICATOR	COUNT	PERCENTAGE(%)	INDICATOR OK	INDICATOR PERC OK
Blank Count	0	0.00	N/A	N/A
Distinct Count	54	0.02	N/A	N/A
Duplicate Count	37	0.01	N/A	N/A
Null Count	0	0.00	N/A	N/A
Row Count	260190	100.00	N/A	N/A
Unique Count	17	0.01	N/A	N/A



**SUMMARY OF ANALYSIS:**

CONNECTION: edw\_stge\_redshift

RUN TIME: 2017-01-24 11:53:01 EST

CATALOG:

AN. AUTHOR: suresh.santhanam@karsun-llc.com

SCHEMA: fpds

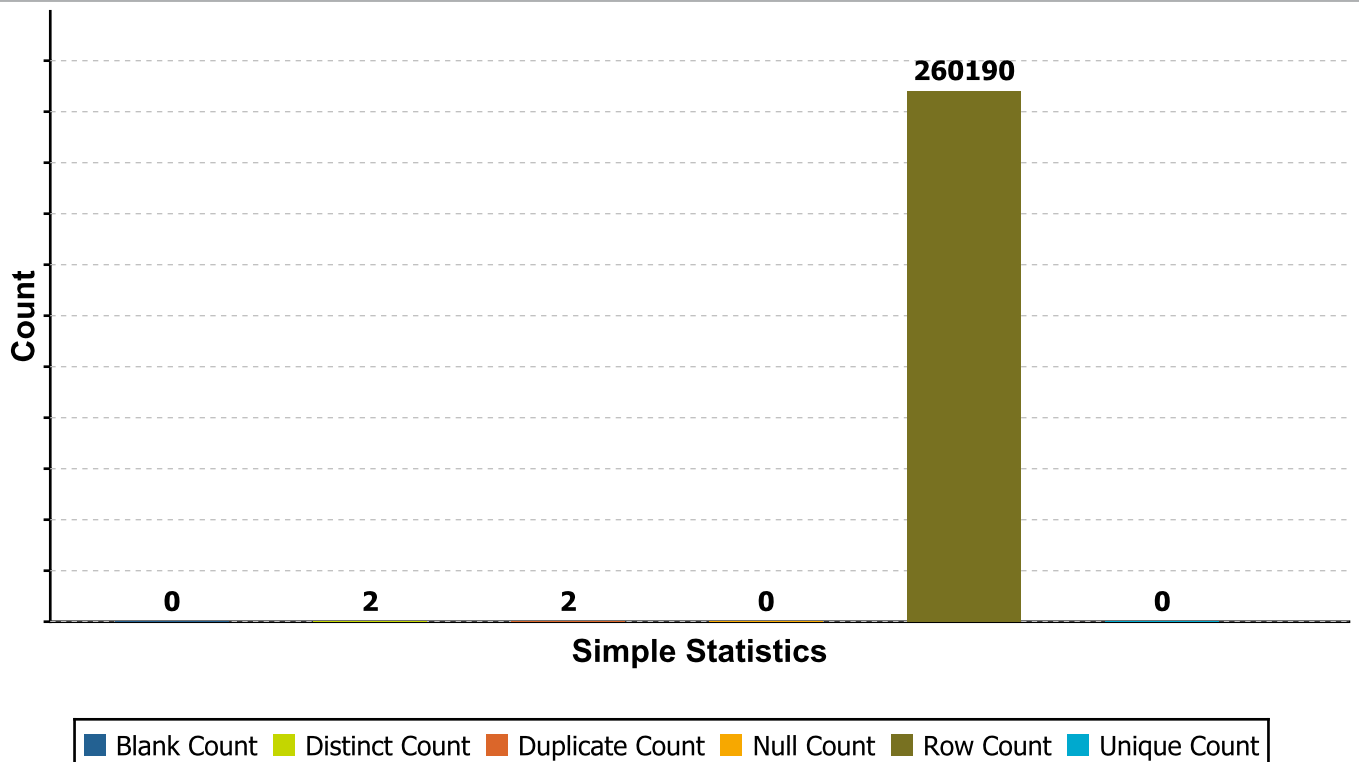
PROJECT NAME: DQTALENDPOC

ANALYSIS: office\_atom\_raw [Simple Statistics]

DURATION: 9.3820

TABLE.COLUMN: office\_atom\_raw.is\_contracting\_office

INDICATOR	COUNT	PERCENTAGE(%)	INDICATOR OK	INDICATOR PERC OK
Blank Count	0	0.00	N/A	N/A
Distinct Count	2	0.00	N/A	N/A
Duplicate Count	2	0.00	N/A	N/A
Null Count	0	0.00	N/A	N/A
Row Count	260190	100.00	N/A	N/A
Unique Count	0	0.00	N/A	N/A



**SUMMARY OF ANALYSIS:**

CONNECTION: edw\_stge\_redshift

RUN TIME: 2017-01-24 11:53:01 EST

CATALOG:

AN. AUTHOR: suresh.santhanam@karsun-llc.com

SCHEMA: fpds

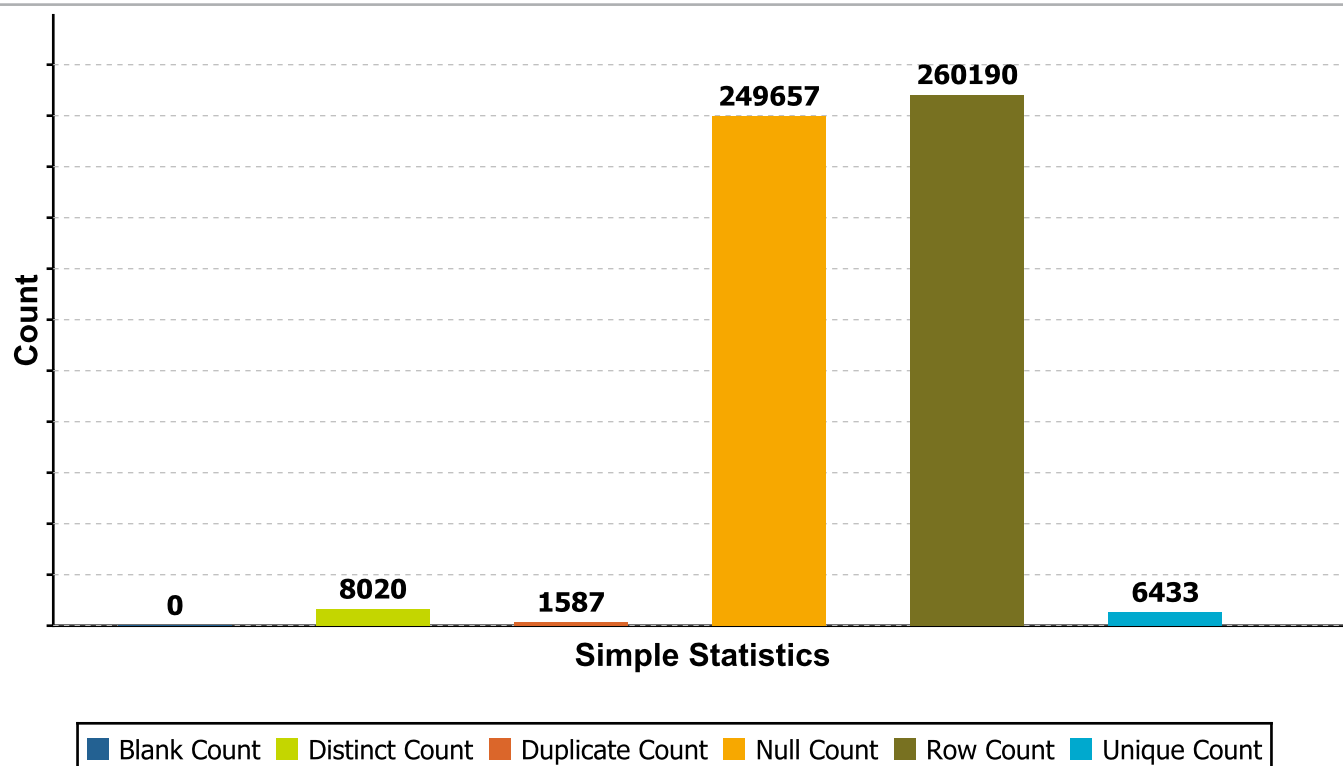
PROJECT NAME: DQTALENDPOC

ANALYSIS: office\_atom\_raw [Simple Statistics]

DURATION: 9.3820

TABLE.COLUMN: office\_atom\_raw.contracting\_office\_id

INDICATOR	COUNT	PERCENTAGE(%)	INDICATOR OK	INDICATOR PERC OK
Blank Count	0	0.00	N/A	N/A
Distinct Count	8020	3.08	N/A	N/A
Duplicate Count	1587	0.61	N/A	N/A
Null Count	249657	95.95	N/A	N/A
Row Count	260190	100.00	N/A	N/A
Unique Count	6433	2.47	N/A	N/A



**SUMMARY OF ANALYSIS:**

CONNECTION: edw\_stge\_redshift

RUN TIME: 2017-01-24 11:53:01 EST

CATALOG:

AN. AUTHOR: suresh.santhanam@karsun-llc.com

SCHEMA: fpds


PROJECT NAME: DQTALENDPOC

ANALYSIS: office\_atom\_raw [Simple Statistics]

DURATION: 9.3820

TABLE.COLUMN: office\_atom\_raw.contracting\_office\_id\_name

INDICATOR	COUNT	PERCENTAGE(%)	INDICATOR OK	INDICATOR PERC OK
Blank Count	0	0.00	N/A	N/A
Distinct Count	1	0.00	N/A	N/A
Duplicate Count	1	0.00	N/A	N/A
Null Count	260190	100.00	N/A	N/A
Row Count	260190	100.00	N/A	N/A
Unique Count	0	0.00	N/A	N/A





**SUMMARY OF ANALYSIS:**

CONNECTION: edw\_stge\_redshift

RUN TIME: 2017-01-24 11:53:01 EST

CATALOG:

AN. AUTHOR: suresh.santhanam@karsun-llc.com

SCHEMA: fpds

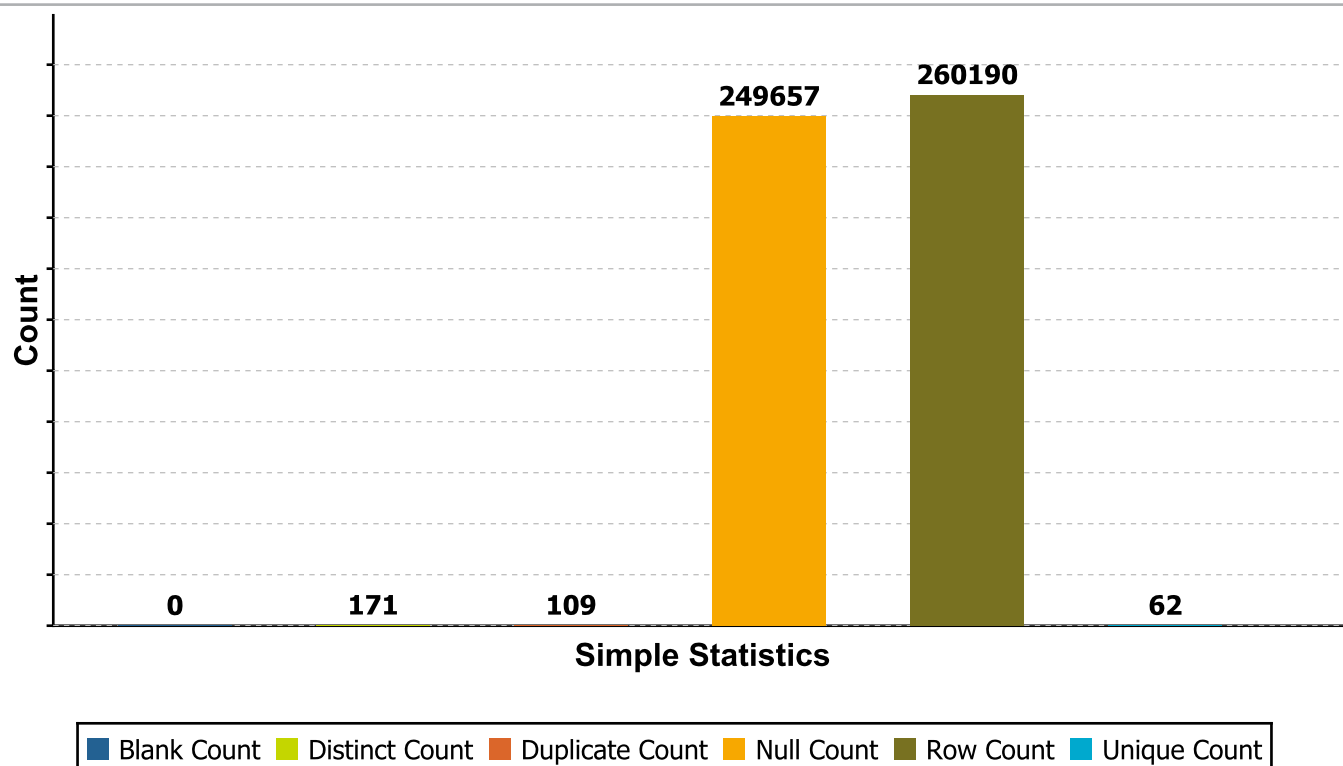
PROJECT NAME: DQTALENDPOC

ANALYSIS: office\_atom\_raw [Simple Statistics]

DURATION: 9.3820

TABLE.COLUMN: office\_atom\_raw.contracting\_office\_start\_date

INDICATOR	COUNT	PERCENTAGE(%)	INDICATOR OK	INDICATOR PERC OK
Blank Count	0	0.00	N/A	N/A
Distinct Count	171	0.07	N/A	N/A
Duplicate Count	109	0.04	N/A	N/A
Null Count	249657	95.95	N/A	N/A
Row Count	260190	100.00	N/A	N/A
Unique Count	62	0.02	N/A	N/A



**SUMMARY OF ANALYSIS:**

CONNECTION: edw\_stge\_redshift

RUN TIME: 2017-01-24 11:53:01 EST

CATALOG:

AN. AUTHOR: suresh.santhanam@karsun-llc.com

SCHEMA: fpds

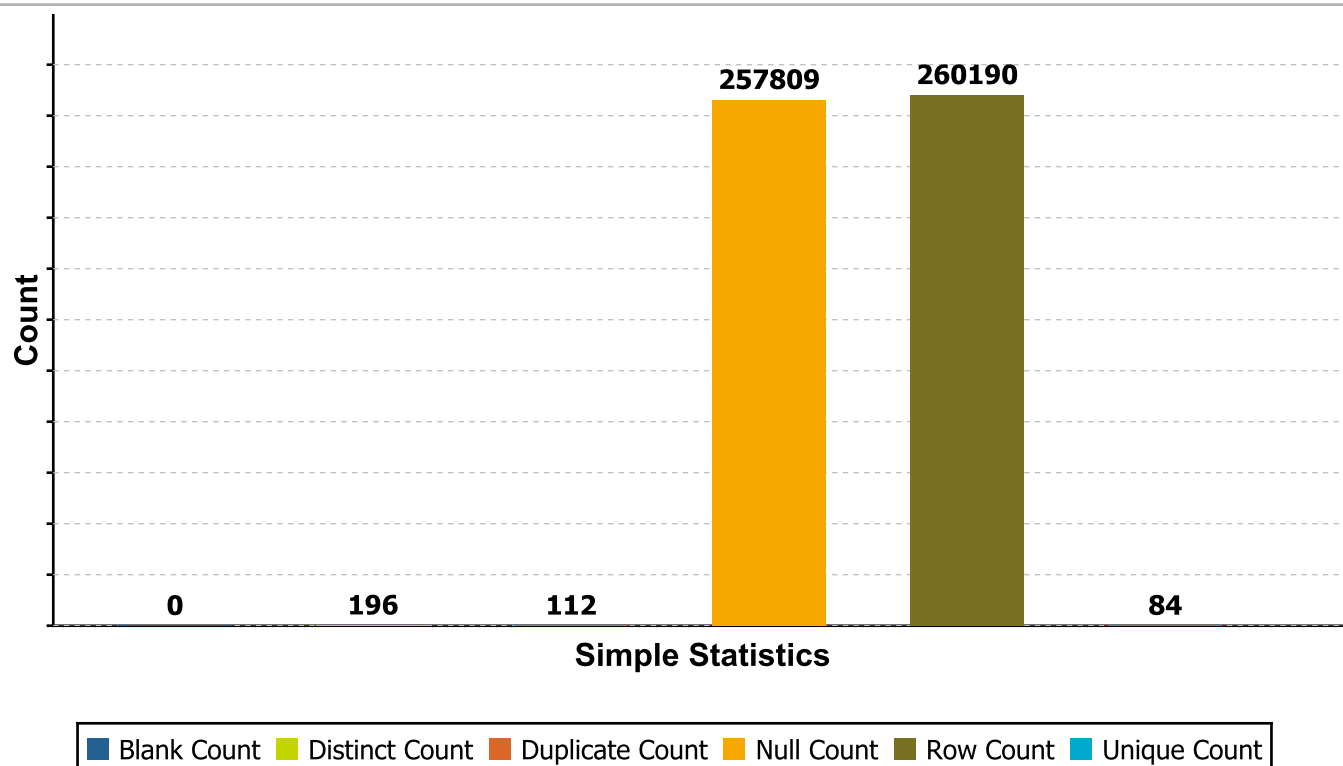
PROJECT NAME: DQTALENDPOC

ANALYSIS: office\_atom\_raw [Simple Statistics]

DURATION: 9.3820

TABLE.COLUMN: office\_atom\_raw.contracting\_office\_end\_date

INDICATOR	COUNT	PERCENTAGE(%)	INDICATOR OK	INDICATOR PERC OK
Blank Count	0	0.00	N/A	N/A
Distinct Count	196	0.08	N/A	N/A
Duplicate Count	112	0.04	N/A	N/A
Null Count	257809	99.08	N/A	N/A
Row Count	260190	100.00	N/A	N/A
Unique Count	84	0.03	N/A	N/A



**SUMMARY OF ANALYSIS:**

CONNECTION: edw\_stge\_redshift

RUN TIME: 2017-01-24 11:53:01 EST

CATALOG:

AN. AUTHOR: suresh.santhanam@karsun-llc.com

SCHEMA: fpds

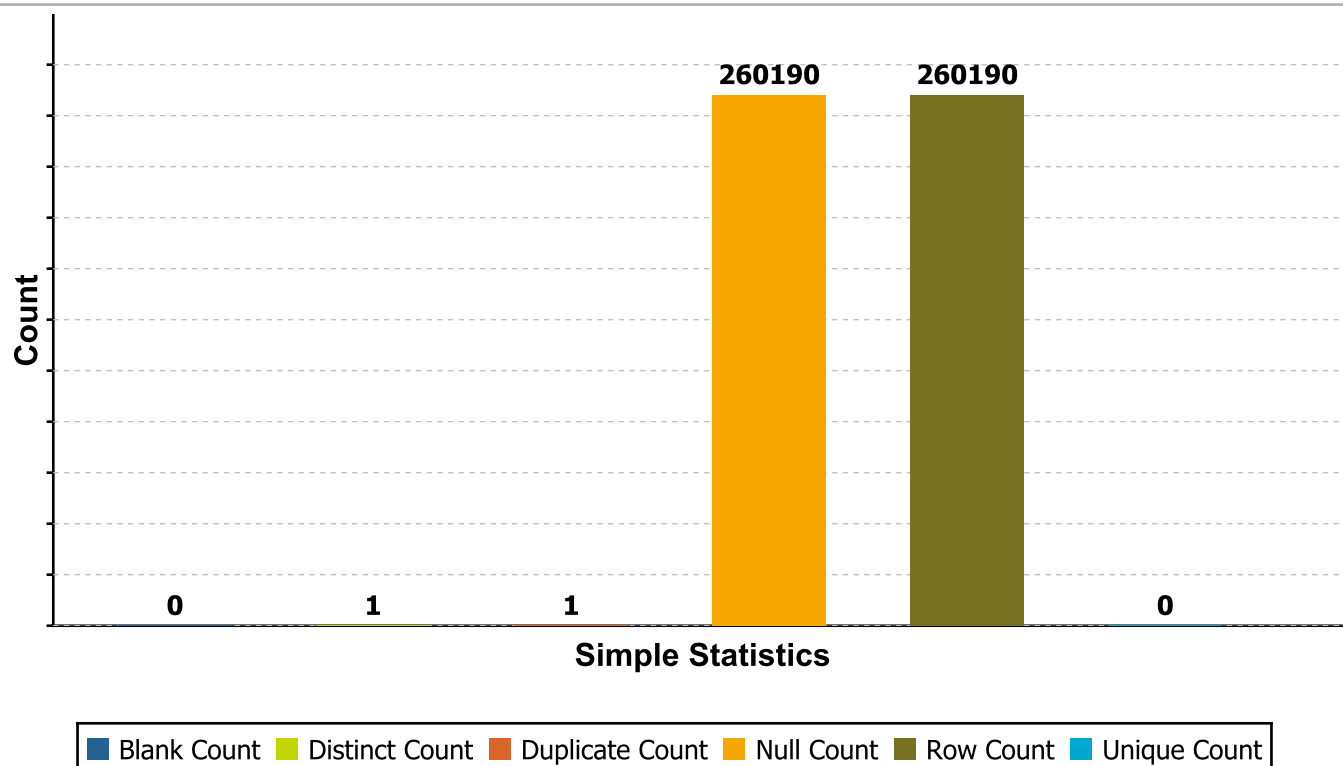
PROJECT NAME: DQTALENDPOC

ANALYSIS: office\_atom\_raw [Simple Statistics]

DURATION: 9.3820

TABLE.COLUMN: office\_atom\_raw.administrators

INDICATOR	COUNT	PERCENTAGE(%)	INDICATOR OK	INDICATOR PERC OK
Blank Count	0	0.00	N/A	N/A
Distinct Count	1	0.00	N/A	N/A
Duplicate Count	1	0.00	N/A	N/A
Null Count	260190	100.00	N/A	N/A
Row Count	260190	100.00	N/A	N/A
Unique Count	0	0.00	N/A	N/A



**SUMMARY OF ANALYSIS:**

CONNECTION: edw\_stge\_redshift

RUN TIME: 2017-01-24 11:53:01 EST

CATALOG:

AN. AUTHOR: suresh.santhanam@karsun-llc.com

SCHEMA: fpds

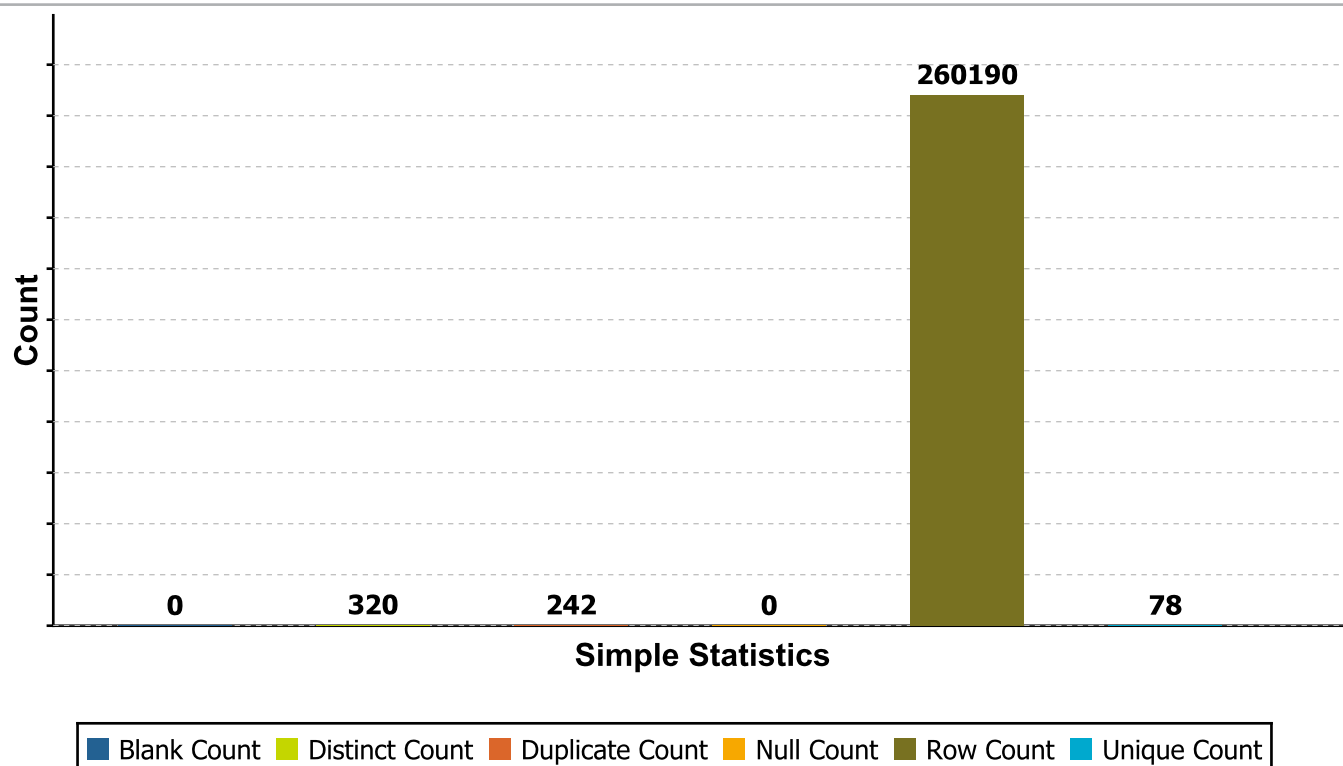
PROJECT NAME: DQTALENDPOC

ANALYSIS: office\_atom\_raw [Simple Statistics]

DURATION: 9.3820

TABLE.COLUMN: office\_atom\_raw.start\_date

INDICATOR	COUNT	PERCENTAGE(%)	INDICATOR OK	INDICATOR PERC OK
Blank Count	0	0.00	N/A	N/A
Distinct Count	320	0.12	N/A	N/A
Duplicate Count	242	0.09	N/A	N/A
Null Count	0	0.00	N/A	N/A
Row Count	260190	100.00	N/A	N/A
Unique Count	78	0.03	N/A	N/A



**SUMMARY OF ANALYSIS:**

CONNECTION: edw\_stge\_redshift

RUN TIME: 2017-01-24 11:53:01 EST

CATALOG:

AN. AUTHOR: suresh.santhanam@karsun-llc.com

SCHEMA: fpds

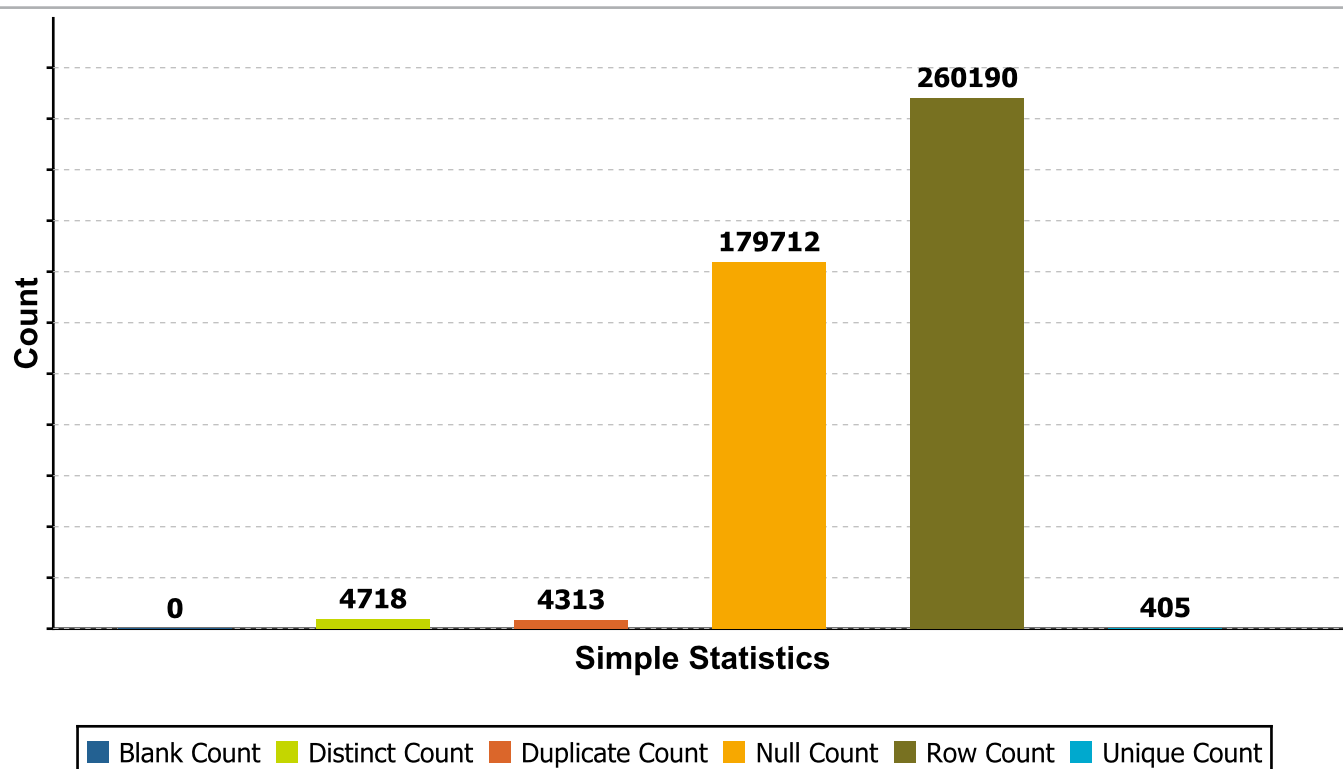
PROJECT NAME: DQTALENDPOC

ANALYSIS: office\_atom\_raw [Simple Statistics]

DURATION: 9.3820

TABLE.COLUMN: office\_atom\_raw.end\_date

INDICATOR	COUNT	PERCENTAGE(%)	INDICATOR OK	INDICATOR PERC OK
Blank Count	0	0.00	N/A	N/A
Distinct Count	4718	1.81	N/A	N/A
Duplicate Count	4313	1.66	N/A	N/A
Null Count	179712	69.07	N/A	N/A
Row Count	260190	100.00	N/A	N/A
Unique Count	405	0.16	N/A	N/A



**SUMMARY OF ANALYSIS:**

CONNECTION: edw\_stge\_redshift

RUN TIME: 2017-01-24 11:53:01 EST

CATALOG:

AN. AUTHOR: suresh.santhanam@karsun-llc.com

SCHEMA: fpds

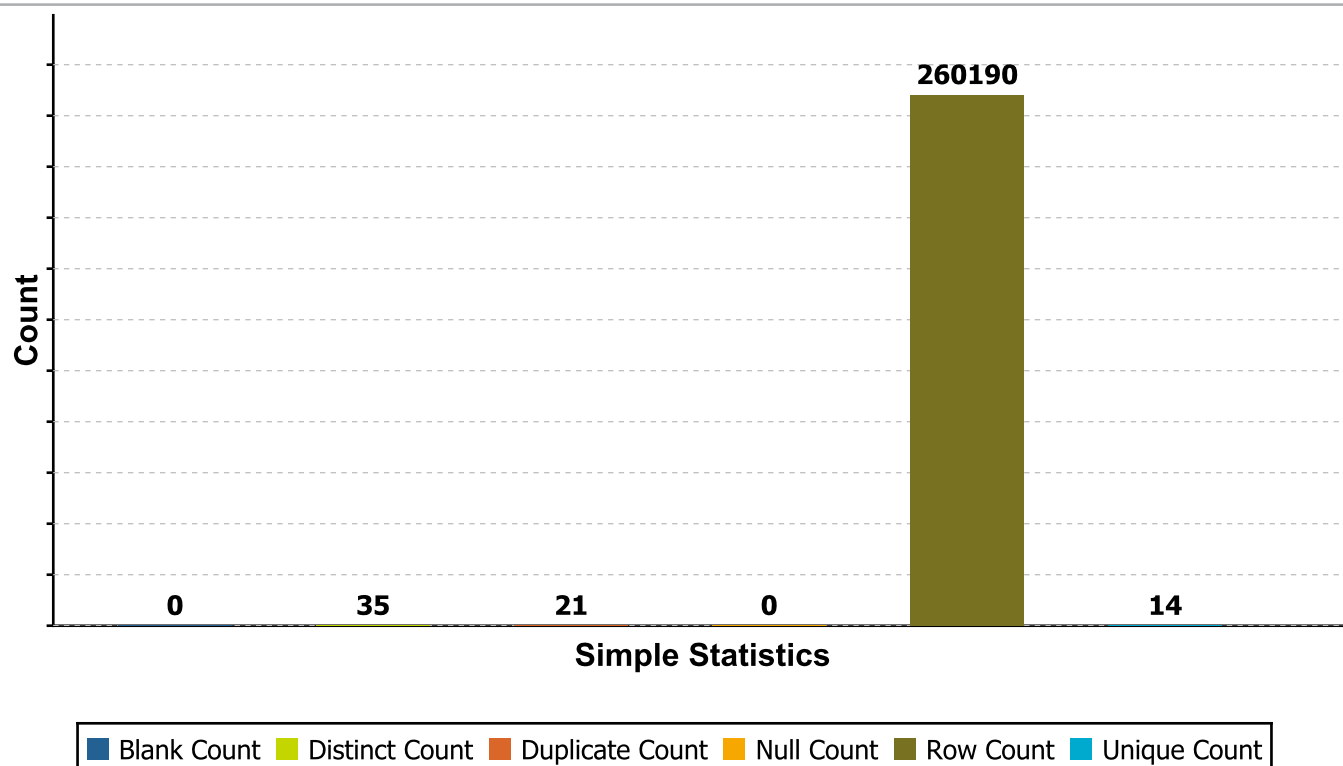
PROJECT NAME: DQTALENDPOC

ANALYSIS: office\_atom\_raw [Simple Statistics]

DURATION: 9.3820

TABLE.COLUMN: office\_atom\_raw.created\_by

INDICATOR	COUNT	PERCENTAGE(%)	INDICATOR OK	INDICATOR PERC OK
Blank Count	0	0.00	N/A	N/A
Distinct Count	35	0.01	N/A	N/A
Duplicate Count	21	0.01	N/A	N/A
Null Count	0	0.00	N/A	N/A
Row Count	260190	100.00	N/A	N/A
Unique Count	14	0.01	N/A	N/A



**SUMMARY OF ANALYSIS:**

CONNECTION: edw\_stge\_redshift

RUN TIME: 2017-01-24 11:53:01 EST

CATALOG:

AN. AUTHOR: suresh.santhanam@karsun-llc.com

SCHEMA: fpds

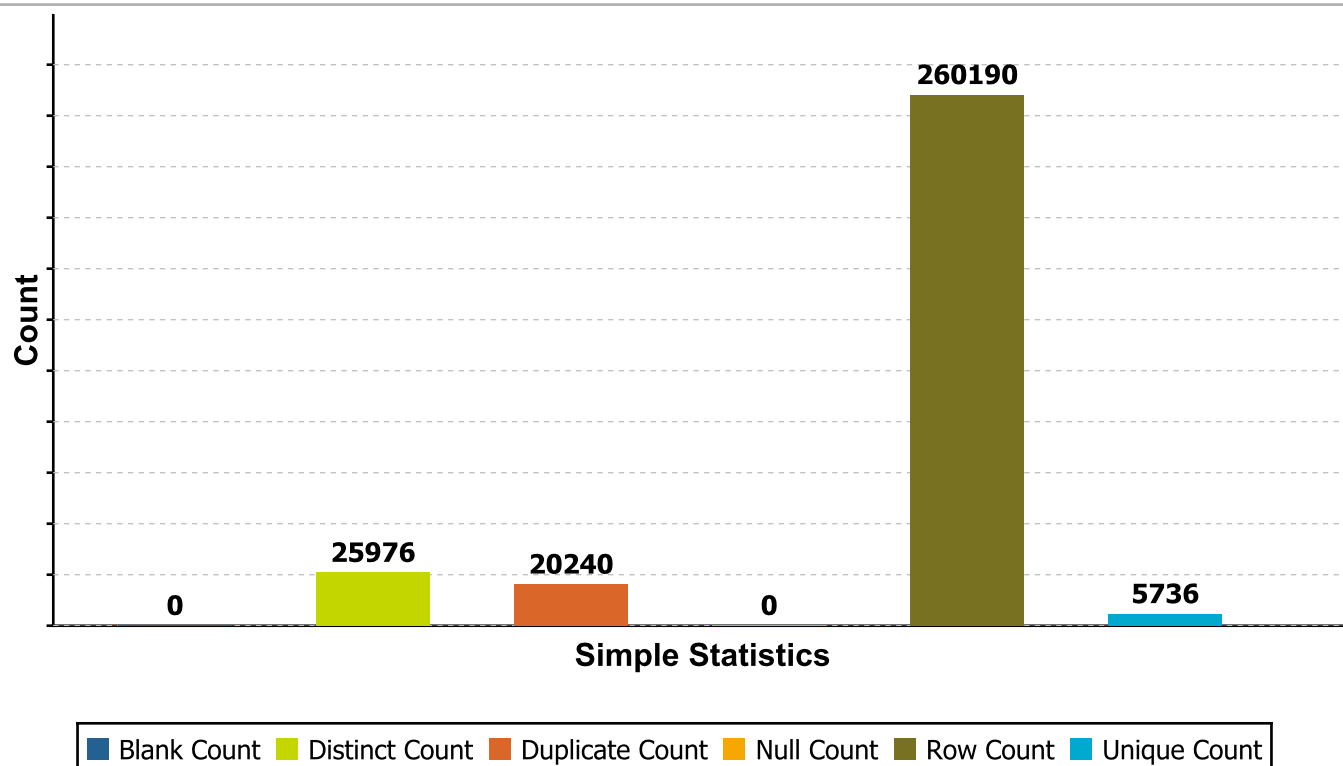
PROJECT NAME: DQTALENDPOC

ANALYSIS: office\_atom\_raw [Simple Statistics]

DURATION: 9.3820

TABLE.COLUMN: office\_atom\_raw.created\_date

INDICATOR	COUNT	PERCENTAGE(%)	INDICATOR OK	INDICATOR PERC OK
Blank Count	0	0.00	N/A	N/A
Distinct Count	25976	9.98	N/A	N/A
Duplicate Count	20240	7.78	N/A	N/A
Null Count	0	0.00	N/A	N/A
Row Count	260190	100.00	N/A	N/A
Unique Count	5736	2.20	N/A	N/A



**SUMMARY OF ANALYSIS:**

CONNECTION: edw\_stge\_redshift

RUN TIME: 2017-01-24 11:53:01 EST

CATALOG:

AN. AUTHOR: suresh.santhanam@karsun-llc.com

SCHEMA: fpds

PROJECT NAME: DQTALENDPOC

ANALYSIS: office\_atom\_raw [Simple Statistics]

DURATION: 9.3820

TABLE.COLUMN: office\_atom\_raw.last\_modified\_date

INDICATOR	COUNT	PERCENTAGE(%)	INDICATOR OK	INDICATOR PERC OK
Blank Count	0	0.00	N/A	N/A
Distinct Count	13114	5.04	N/A	N/A
Duplicate Count	12276	4.72	N/A	N/A
Null Count	0	0.00	N/A	N/A
Row Count	260190	100.00	N/A	N/A
Unique Count	838	0.32	N/A	N/A

