



2.3.1

[Get updates, docs & report issues here](#)

Created & maintained by [Francois Bertrand](#)  
Graphic design by [Jean-Francois Hains](#)

## DataFrame

143 ROWS  
0 DUPLICATES  
9.2 kb RAM  
7 FEATURES  
2 CATEGORICAL  
5 NUMERICAL  
0 TEXT

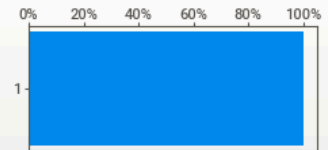
NO COMPARISON TARGET

ASSOCIATIONS

DataFrame

### 1 Store

VALUES: 143 (100%)  
MISSING: ---  
DISTINCT: 1 (<1%)

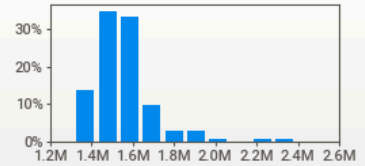


### 2 Weekly\_Sales

VALUES: 143 (100%)  
MISSING: ---  
DISTINCT: 143 (100%)  
ZEREOES: ---

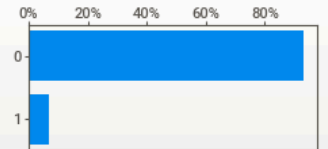
MAX 2.4M  
95% 1.8M  
Q3 1.6M  
AVG 1.6M  
MEDIAN 1.5M  
Q1 1.5M  
5% 1.4M  
MIN 1.3M

RANGE 1.1M  
IQR 157k  
STD 156k  
VAR 24.3B  
KURT. 8.15  
SKEW 2.18  
SUM 222.4M



### 3 Holiday\_Flag

VALUES: 143 (100%)  
MISSING: ---  
DISTINCT: 2 (1%)

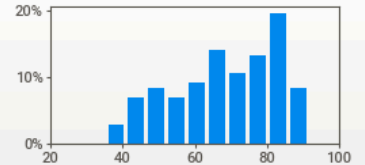


### 4 Temperature

VALUES: 143 (100%)  
MISSING: ---  
DISTINCT: 143 (100%)  
ZEREOES: ---

MAX 91.7  
95% 87.0  
Q3 80.5  
MEDIAN 69.6  
AVG 68.3  
Q1 58.3  
5% 43.9  
MIN 35.4

RANGE 56.3  
IQR 22.2  
STD 14.3  
VAR 203  
KURT. -0.874  
SKEW -0.407  
SUM 9,768

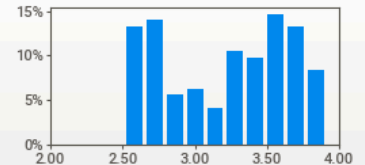


### 5 Fuel\_Price

VALUES: 143 (100%)  
MISSING: ---  
DISTINCT: 137 (96%)  
ZEREOES: ---

MAX 3.91  
95% 3.81  
Q3 3.59  
MEDIAN 3.29  
AVG 3.22  
Q1 2.76  
5% 2.60  
MIN 2.51

RANGE 1.39  
IQR 0.829  
STD 0.427  
VAR 0.183  
KURT. -1.41  
SKEW -0.153  
SUM 460

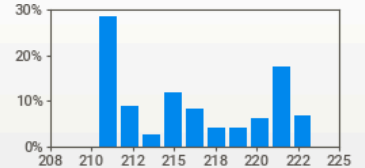


### 6 CPI

VALUES: 143 (100%)  
MISSING: ---  
DISTINCT: 143 (100%)  
ZEREOES: ---

MAX 223.4  
95% 222.4  
Q3 220.5  
AVG 216.0  
MEDIAN 215.5  
Q1 211.5  
5% 210.8  
MIN 210.3

RANGE 13.1  
IQR 8.98  
STD 4.35  
VAR 18.9  
KURT. -1.46  
SKEW 0.269  
SUM 30,888



### 7 Unemployment

VALUES: 143 (100%)  
MISSING: ---  
DISTINCT: 12 (8%)  
ZEREOES: ---

MAX 8.11  
95% 8.09  
Q3 7.84  
MEDIAN 7.79  
AVG 7.61  
Q1 7.35  
5% 6.91  
MIN 6.57

RANGE 1.53  
IQR 0.490  
STD 0.384  
VAR 0.147  
KURT. 0.088  
SKEW -1.06  
SUM 1,088

