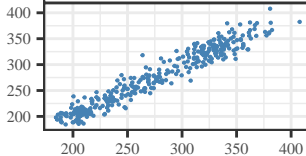
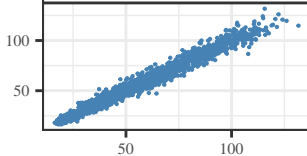


Daily peak demand [kWh]

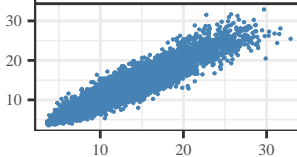
Primary substation



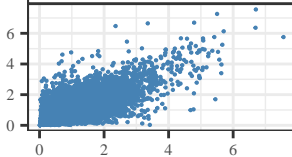
Secondary substation



Feeder



Household



Daily peak demand lag 1 [kWh]