

Luka Doncic

Dallas Mavericks

Vs.
Chicago Bulls
Defensive Rating
100.3%

Bookmaker

All

Player

Luka Doncic

32.5

Over/Under

80%

Over Hit Rate

36.4

Average Last 10 Games

36.5

Expected Outcome

3%

EV Over

-6%

EV Under

2.6

+/- Variance

Points

Points

Assists

Rebounds

Threes

P+R+A

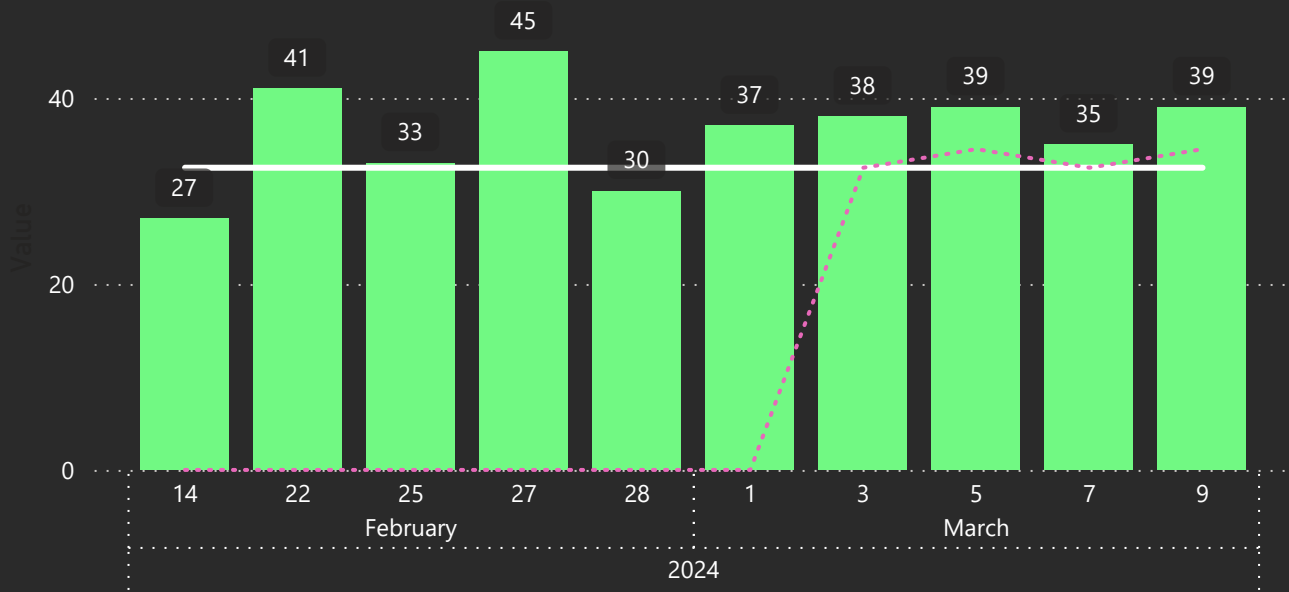
P+A

P+R

R+A

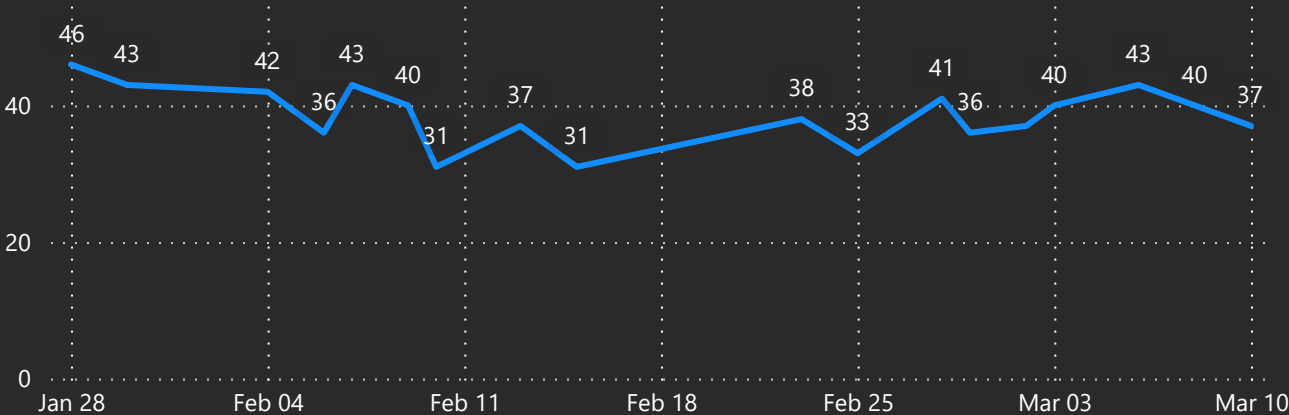
Last 10 Days Stats

● Value ● Current Prop Line ● Historical Line

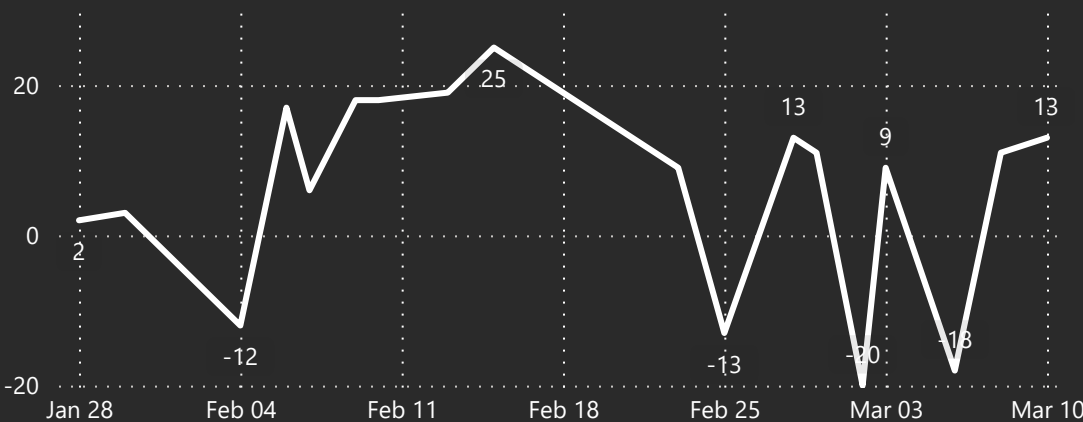


Bookmaker	Outcome	Over/Under	Outcome Price	Expected Value (EV)	True Odds	Projected Hit %
Caesars	Over	32.5	-117	6%	50.5%	53.7%
FanDuel	Over	32.5	-120	5%	51.1%	53.7%
BetMGM	Over	32.5	-125	3%	52.0%	53.7%
DraftKings	Over	32.5	-125	3%	52.0%	53.7%
FanDuel	Under	32.5	-102	-5%	47.3%	45.2%
BetMGM	Under	32.5	-105	-6%	48.0%	45.2%
DraftKings	Under	32.5	-105	-6%	48.0%	45.2%
Caesars	Under	32.5	-117	-12%	50.5%	45.2%

Minutes Played



+/-



Full Data Set

team

All

Points	Assists	Rebounds	Threes				
P+R+A	P+A	P+R	R+A	BetMGM	Caesars	DraftKings	FanDuel

Player	Outcome	Odds	Line	Expected Value (EV)	Name	Team	Last 10 Avg	Last 10 Adj	Last 10 Hit	BM True Odds	Calc % Hit	Vs. Team	Defense Rating	Variance	Bookmaker
Kelly Olynyk	Under	-120	13.5	31%	R+A	TOR	8.1	7.7	10%	51%	74%	DEN	95.7%	4.4	Draft...
Davis Bertans	Under	-110	3.5	31%	Rebounds	CHA	2.0	1.8	20%	49%	71%	DET	91.9%	2.3	Draft...
Kelly Olynyk	Under	-120	6.5	29%	Assists	TOR	3.8	3.7	20%	51%	72%	DEN	97.7%	2.6	Draft...
Kelly Olynyk	Under	-125	27.5	27%	P+R+A	TOR	17.7	16.8	30%	52%	71%	DEN	94.9%	8.5	Draft...
Bradley Beal	Over	120	1.5	25%	Threes	PHO	2.4	2.4	60%	43%	57%	CLE	98.4%	1.6	Draft...
Kelly Olynyk	Under	-120	20.5	25%	P+R	TOR	13.9	13.1	30%	51%	68%	DEN	94.4%	6.8	Draft...
Kelly Olynyk	Under	-115	6.5	24%	Rebounds	TOR	4.3	4.1	10%	50%	66%	DEN	94.4%	2.7	Draft...
Kelly Olynyk	Under	-130	20.5	24%	P+A	TOR	13.4	12.7	20%	53%	70%	DEN	95.1%	6.7	Draft...
Jusuf Nurkic	Over	120	3.5	22%	Assists	PHO	4.5	4.3	70%	43%	55%	CLE	95.7%	1.7	Draft...
Keldon Johnson	Over	145	2.5	21%	Assists	SAS	2.9	3.1	60%	38%	49%	GSW	105.4%	1.8	Draft...
Kelly Olynyk	Under	-120	13.5	21%	Points	TOR	9.6	9.1	30%	51%	65%	DEN	94.4%	5.0	Draft...
Chris Paul	Under	105	23.5	19%	P+R+A	GSW	19.7	19.7	14%	46%	57%	SAS	99.7%	3.9	Draft...
Vasilije Micic	Under	-115	16.5	19%	P+R	CHA	12.3	12.1	30%	50%	62%	DET	98.5%	6.9	Draft...
Vasilije Micic	Under	-120	24.5	19%	P+R+A	CHA	18.1	17.8	20%	51%	63%	DET	98.4%	7.2	Draft...
Cade Cunningham	Over	130	2.5	19%	Threes	DET	3.0	3.0	70%	41%	50%	CHA	98.8%	1.6	Draft...
Jalen Duren	Over	114	2.5	18%	Assists	DET	3.3	3.3	70%	44%	54%	CHA	101.4%	1.2	Draft...
Jalen Duren	Under	110	25.5	18%	P+R	DET	22.5	23.4	40%	45%	54%	CHA	104.1%	5.5	Draft...
Jusuf Nurkic	Over	105	11.5	18%	Rebounds	PHO	14.0	14.4	60%	46%	56%	CLE	103.2%	7.3	Draft...
Davis Bertans	Under	-110	16.5	17%	P+R+A	CHA	13.0	12.8	50%	49%	59%	DET	98.4%	6.1	Draft...
Vasilije Micic	Under	-115	10.5	17%	R+A	CHA	8.0	7.5	10%	50%	60%	DET	94.0%	3.1	Draft...
Georges Niang	Under	100	12.5	17%	P+A	CLE	10.4	9.9	30%	47%	56%	PHO	95.1%	6.8	Draft...
Vasilije Micic	Under	-125	21.5	17%	P+A	CHA	15.9	16.0	20%	52%	63%	DET	100.4%	6.0	Draft...
Georges Niang	Under	-110	15.5	17%	P+R	CLE	12.3	12.1	30%	49%	59%	PHO	98.1%	6.9	Draft...
Vasilije Micic	Under	-120	13.5	17%	Points	CHA	10.1	10.2	20%	51%	61%	DET	101.1%	5.8	Draft...
Ayo Dosunmu	Over	114	8.5	16%	R+A	CHI	9.6	10.2	60%	44%	52%	MAV	105.9%	3.4	Draft...
Davis Bertans	Under	-105	14.5	16%	P+R	CHA	11.9	11.7	40%	48%	57%	DET	98.5%	5.5	Draft...
Georges Nianq	Under	-115	17.5	16%	P+R+A	CLE	13.8	13.4	30%	50%	59%	PHO	96.8%	7.6	Draft...

*Standard Deviation Under 10
*Defensive Rating: Lower is a better defense

Best Plays: Filtered

*Over 5% EV
* Hit Rate 60%+ (40%- for under)
*Defensive Rating Positive (Over 1)
*Standard Deviation Under 10

Player	Outcome	Line	Expected Value (EV) ▼	Name	Team	Last 10 Adj	Last 10 Hit	Calc % Hit	Defense Rating
Jalen Duren	Over	2.5	18%	Assists	DET	3.3	70%	54%	101.4%
Vasilije Micic	Under	21.5	17%	P+A	CHA	16.0	20%	63%	100.4%
Vasilije Micic	Under	13.5	17%	Points	CHA	10.2	20%	61%	101.1%
Chris Paul	Under	19.5	16%	P+A	GSW	16.3	14%	57%	101.2%
Jaden Ivey	Under	21.5	15%	P+A	DET	18.2	20%	57%	101.4%
Jusuf Nurkic	Over	14.5	15%	R+A	PHO	18.6	80%	57%	100.3%
Jaden Ivey	Under	17.5	14%	Points	DET	15.0	20%	56%	101.3%
Jaden Ivey	Under	3.5	14%	Rebounds	DET	2.3	10%	65%	111.1%
Darius Garland	Over	3.5	13%	Threes	CLE	3.7	30%	47%	101.1%
Jaden Ivey	Under	7.5	12%	R+A	DET	5.7	10%	62%	107.4%
Brandin Podziemski	Under	11.5	10%	Points	GSW	10.3	30%	53%	101.9%
Jarrett Allen	Under	12.5	10%	Rebounds	CLE	11.7	30%	52%	102.2%
Alex Caruso	Under	17.5	10%	P+R+A	CHI	16.0	30%	54%	105.0%
Michael Porter Jr.	Over	18.5	9%	P+A	DEN	23.2	70%	55%	106.5%
Nick Richards	Over	12.5	8%	Points	CHA	11.4	30%	44%	101.1%
Brandon Miller	Under	23.5	7%	P+A	CHA	22.1	30%	52%	100.4%
Devin Booker	Under	4.5	7%	Rebounds	PHO	3.3	30%	60%	103.2%
Brandin Podziemski	Under	11.5	7%	P+A	GSW	10.3	30%	53%	101.9%

Over Hit Rate w/ Positive Matchup

team

All

*Over 8 Games last 30 days
*Defensive Rating: Lower is better
*Positive Matchup is: Defensive Rating > 1

PointsAssistsReboundsThrees

P+R+AP+AP+RR+A

Player	Team	Name	Hit Rate	Line	Opposing Team	Defensive Rating	EV Percentage
Bradley Beal	PHO	Threes	60%	1.5	CLE	98.4%	25%
Jusuf Nurkic	PHO	Assists	70%	3.5	CLE	95.7%	22%
Keldon Johnson	SAS	Assists	60%	2.5	GSW	105.4%	21%
Cade Cunningham	DET	Threes	70%	2.5	CHA	98.8%	19%
Jalen Duren	DET	Assists	70%	2.5	CHA	101.4%	18%
Jusuf Nurkic	PHO	Rebounds	60%	11.5	CLE	103.2%	18%
Ayo Dosunmu	CHI	R+A	60%	8.5	MAV	105.9%	16%
Ayo Dosunmu	CHI	Rebounds	40%	3.5	MAV	103.6%	15%
Jusuf Nurkic	PHO	R+A	80%	14.5	CLE	100.3%	15%
Bradley Beal	PHO	Points	60%	17.5	CLE	94.4%	14%
Darius Garland	CLE	Threes	30%	3.5	PHO	101.1%	13%
Bradley Beal	PHO	P+A	70%	21.5	CLE	94.6%	12%
Isaac Okoro	CLE	Assists	40%	2.5	PHO	89.4%	12%
Darius Garland	PHO	P+R	70%	21.5	CLE	96.8%	11%

Under Hit Rate w/ Positive Matchup

team

All

*Over 8 Games last 30 days
*Defensive Rating: Lower is better
*Positive Matchup is: Defensive Rating > 1

Points	Assists	Rebounds	Threes
P+R+A	P+A	P+R	R+A

First Last Name	Name	Team	Hit Rate	Line	Opposing Team	Defensive Rating	EV Percentage
Bradley Beal	Threes	PHO	60%	1.5	CLE	98.4%	25%
Jusuf Nurkic	Assists	PHO	70%	3.5	CLE	95.7%	22%
Keldon Johnson	Assists	SAS	60%	2.5	GSW	105.4%	21%
Cade Cunningham	Threes	DET	70%	2.5	CHA	98.8%	19%
Jalen Duren	Assists	DET	70%	2.5	CHA	101.4%	18%
Jusuf Nurkic	Rebounds	PHO	60%	11.5	CLE	103.2%	18%
Ayo Dosunmu	R+A	CHI	60%	8.5	MAV	105.9%	16%
Ayo Dosunmu	Rebounds	CHI	40%	3.5	MAV	103.6%	15%
Jusuf Nurkic	R+A	PHO	80%	14.5	CLE	100.3%	15%
Bradley Beal	Points	PHO	60%	17.5	CLE	94.4%	14%
Darius Garland	Threes	CLE	30%	3.5	PHO	101.1%	13%
Bradley Beal	P+A	PHO	70%	21.5	CLE	94.6%	12%
Isaac Okoro	Assists	CLE	40%	2.5	PHO	89.4%	12%
Darius Garland	Points	PHO	70%	21.5	CLE	96.8%	11%

Outcomes Yesterday

Sunday, March 10, 2024

*Over 8 Games last 30 days
*Defensive Rating: Lower is better
*Positive Matchup is: Defensive Rating > 1

Points	Assists	Rebounds	Threes
P+R+A	P+A	P+R	R+A

Player Name	Team	Name	Line	Stat Value	Outcome O/U	Difference
Trey Murphy III	New Orleans Pelic...	Points	13.5	28	Over	14.5
Brandon Ingram	New Orleans Pelic...	Points	20.5	7	Under	13.5
Jordan Poole	Washington Wizar...	Points	18.5	6	Under	12.5
Jalen Williams	Oklahoma City Th...	Points	18.5	7	Under	11.5
Corey Kispert	Washington Wizar...	Points	11.5	22	Over	10.5
Cam Thomas	Brooklyn Nets	Points	19.5	29	Over	9.5
Damian Lillard	Milwaukee Bucks	Points	25.5	35	Over	9.5
Darius Garland	Cleveland Cavaliers	Points	23.5	14	Under	9.5
De'Aaron Fox	Sacramento Kings	Points	27.5	18	Under	9.5
Jalen Brunson	New York Knicks	Points	28.5	19	Under	9.5
Kyle Kuzma	Washington Wizar...	Points	22.5	32	Over	9.5
Luke Kennard	Memphis Grizzlies	Points	12.5	3	Under	9.5

Outcomes: Yesterday

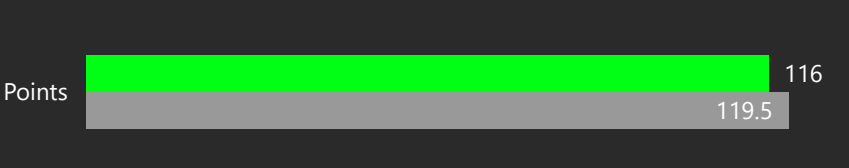
Saturday, March 02, 2024

Anfernee Simons

Player Name

Anfernee Simons

Points Under



Assists Under



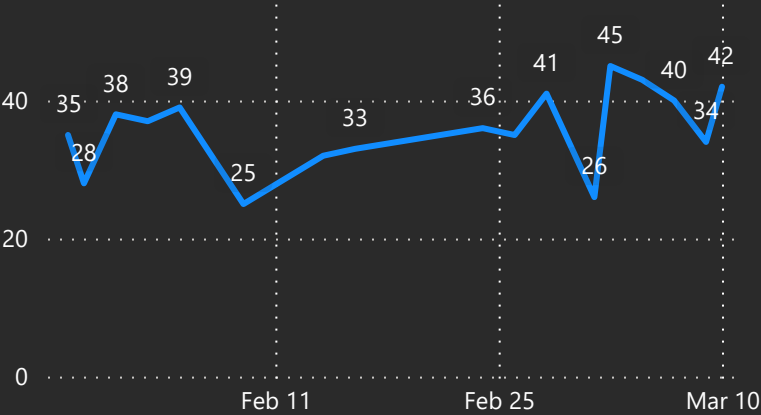
Rebounds Under



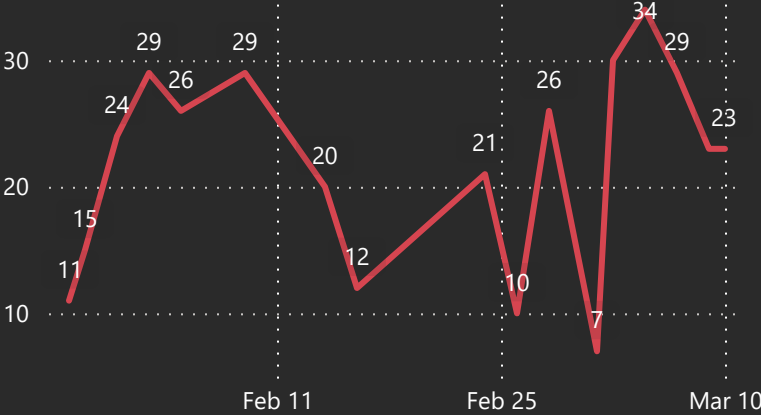
Threes Over



Minutes Played



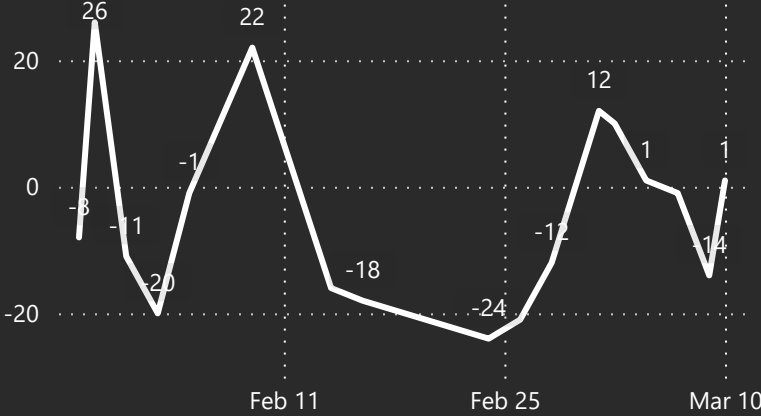
Points



Point per Minute



+/-



Hit Rate w/ Positive Matchup

Last 10 Days Stats

