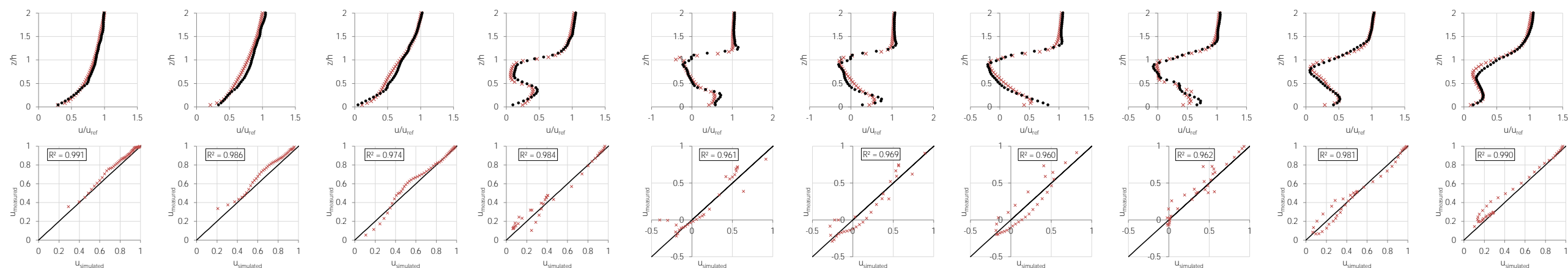
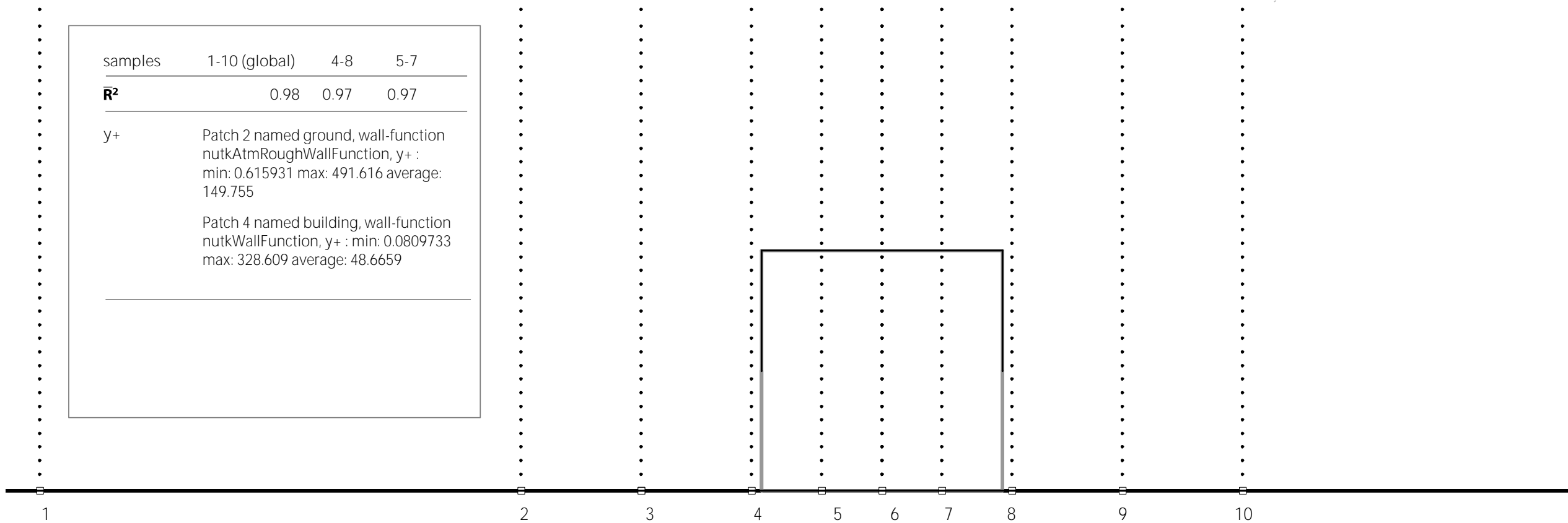


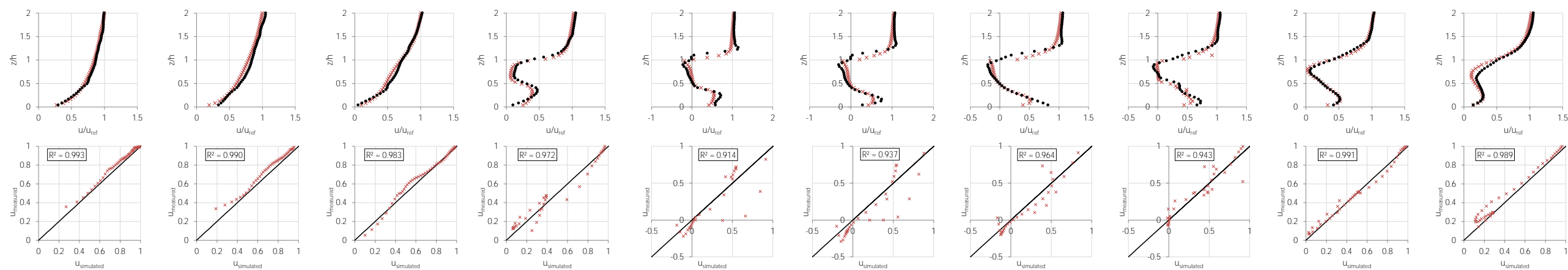
1 kwSST



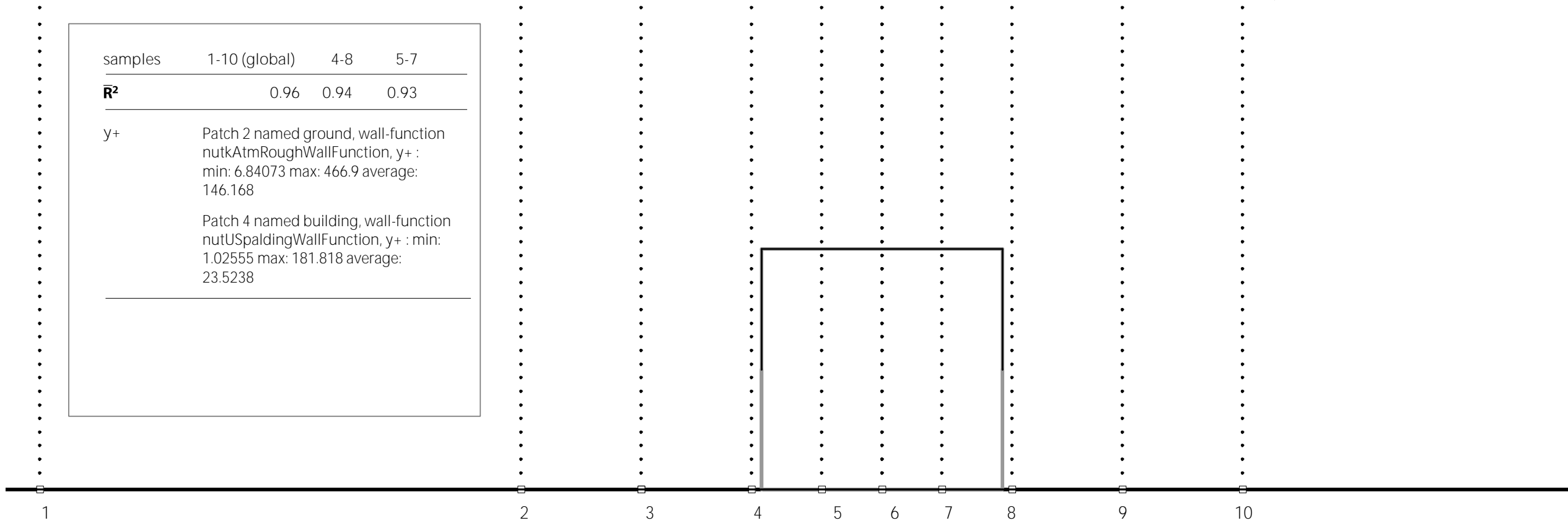
samples	1-10 (global)	4-8	5-7
$\overline{R^2}$	0.98	0.97	0.97
y+	Patch 2 named ground, wall-function nutkAtmRoughWallFunction, y+ : min: 0.615931 max: 491.616 average: 149.755  Patch 4 named building, wall-function nutkWallFunction, y+ : min: 0.0809733 max: 328.609 average: 48.6659		



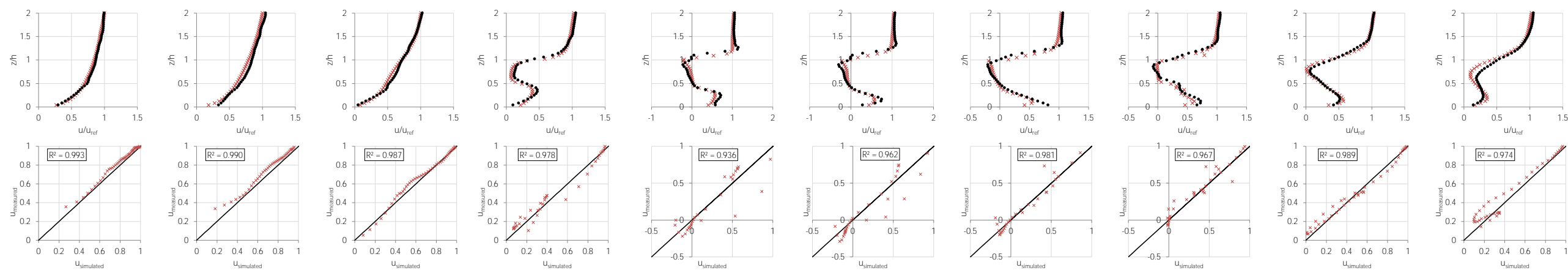
## 2 RNGkEpsilon



samples	1-10 (global)	4-8	5-7
$\bar{R}^2$	0.96	0.94	0.93
y+	Patch 2 named ground, wall-function nutkAtmRoughWallFunction, y+ : min: 6.84073 max: 466.9 average: 146.168  Patch 4 named building, wall-function nutUSpaldingWallFunction, y+ : min: 1.02555 max: 181.818 average: 23.5238		



### 3 kEpsilon



samples	1-10 (global)	4-8	5-7
<b>R<sup>2</sup></b>	0.97	0.96	0.95
y+	Patch 2 named ground, wall-function nutkAtmRoughWallFunction, y+ : min: 11.1769 max: 470.617 average: 140.818  Patch 4 named building, wall-function nutUSpaldingWallFunction, y+ : min: 1.27112 max: 179.997 average: 24.3406		

