

# Báo cáo doanh thu theo thời gian

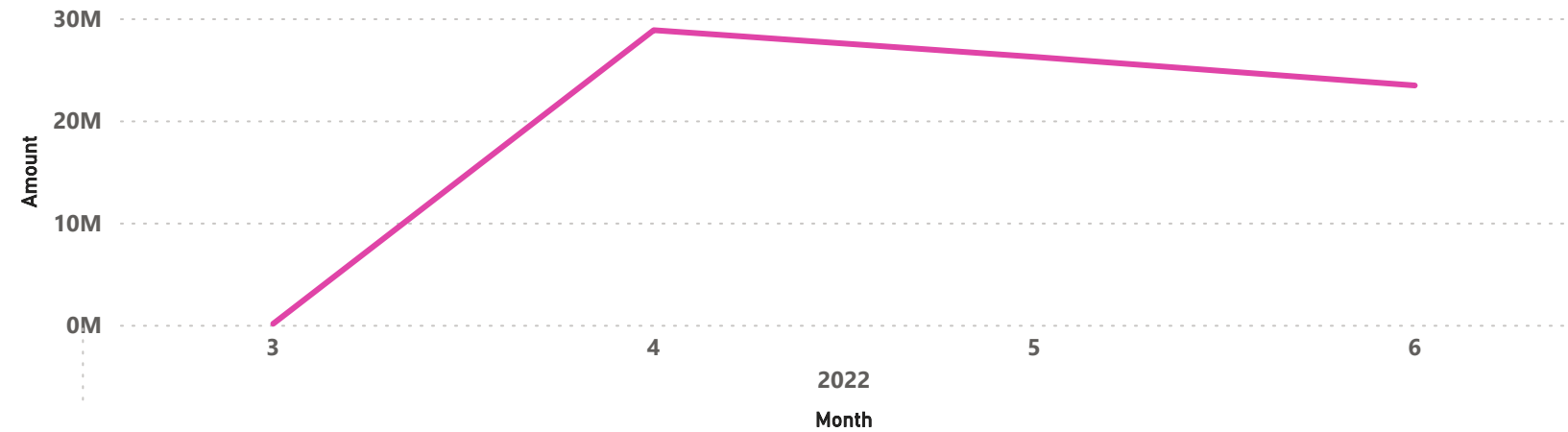
Year	Amount
2022	78,572,004.30
3	101,683.85
4	28,831,249.32
5	26,218,621.75
6	23,420,449.38
Total	78,572,004.30

Fulfilment

☐ Amazon

☐ Merchant

Amount by Year and Month



Category

☐ Blouse

☐ Bottom

☐ Dupatta

☐ Ethnic Dress

☐ kurta

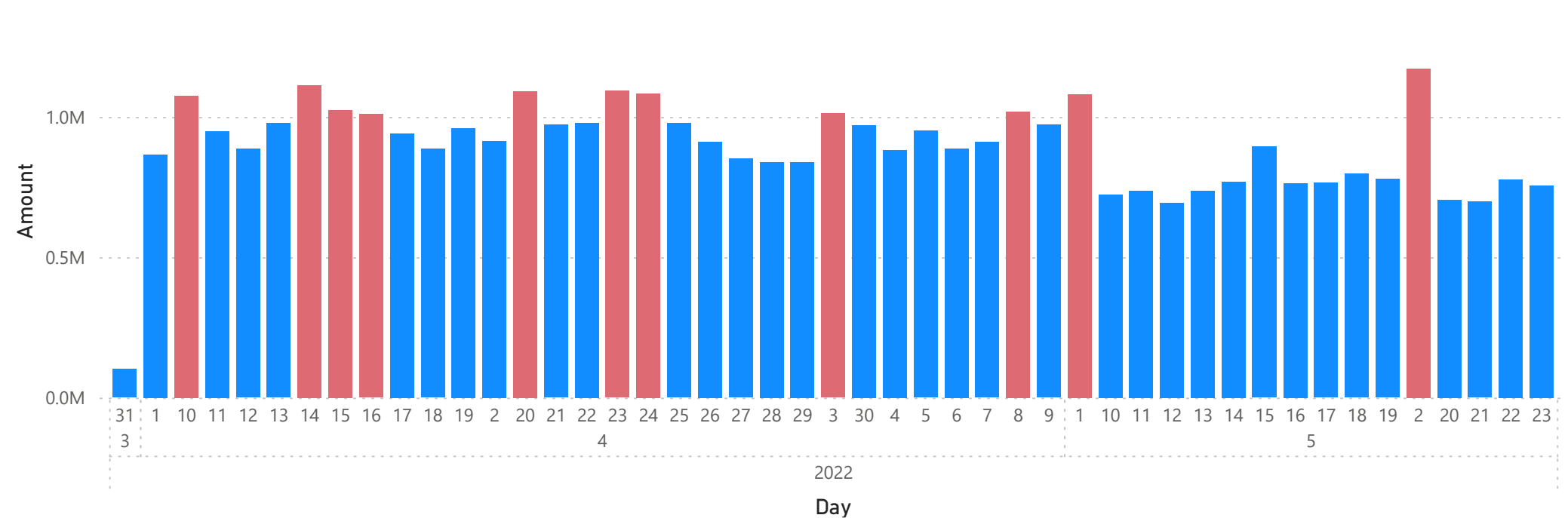
☐ Saree

☐ Set

☐ Top

☐ Western Dress

Amount by Year, Month and Day

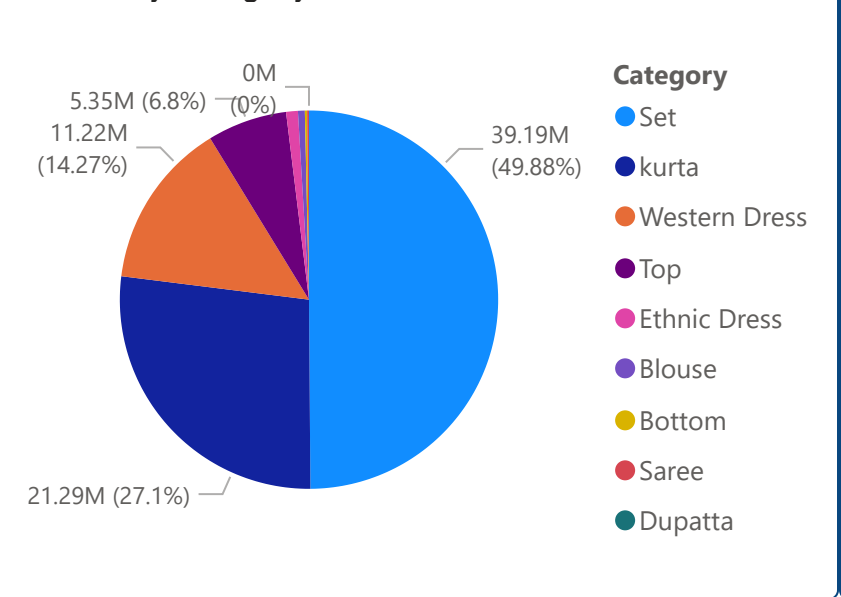


# Báo cáo phân tích sản phẩm

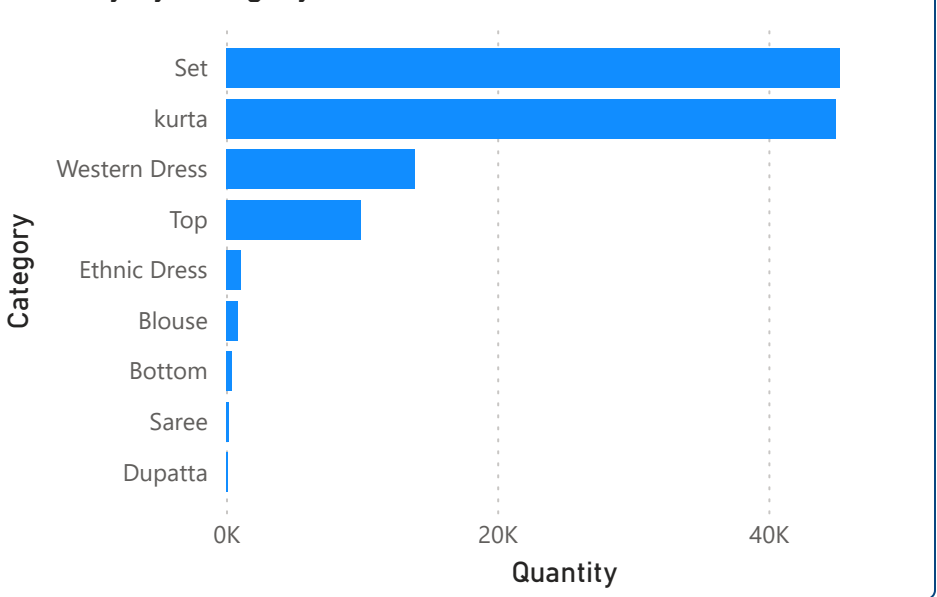
Category	Amount	Quantity
Set	39,193,173.03	45212
kurta	21,291,538.70	44956
Western Dress	11,215,337.69	13938
Top	5,346,812.30	9897
Ethnic Dress	791,217.66	1053
Blouse	458,408.18	844
Bottom	150,667.98	397
Saree	123,933.76	152
Dupatta	915.00	3
Total	78,572,004.30	116452

SKU	Amount	Quantity
JNE3797-KR-L	524,581.77	661
JNE3797-KR-M	453,555.16	560
JNE3797-KR-S	407,302.57	503
JNE3405-KR-L	194,645.29	480
J0230-SKD-M	527,699.20	468
J0230-SKD-S	479,937.14	421
JNE3797-KR-XL	332,155.24	415
JNE3405-KR-S	169,048.87	399
JNE3797-KR-XS	303,616.70	386
SET268-KR-NP-XL	284,058.96	371
JNE3797-KR-XXL	275,966.88	359
Total	78,572,004.30	116452

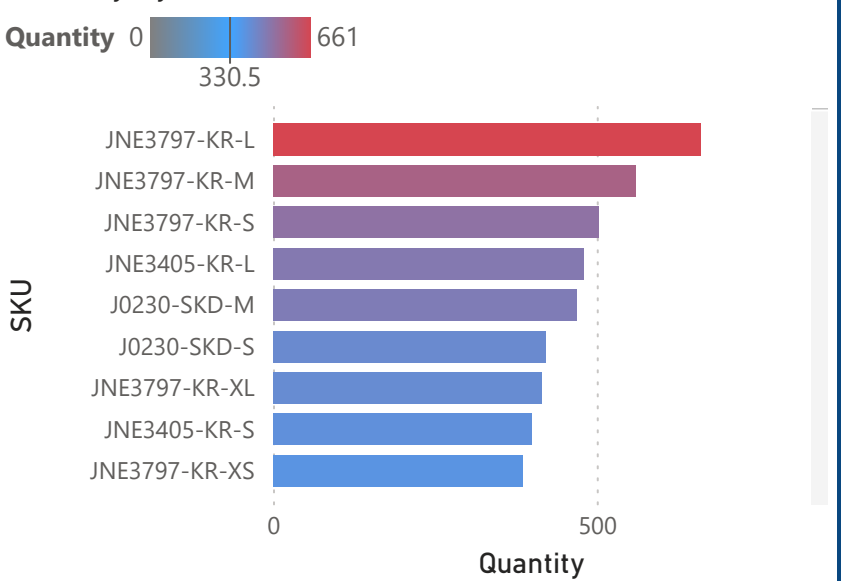
Amount by Category



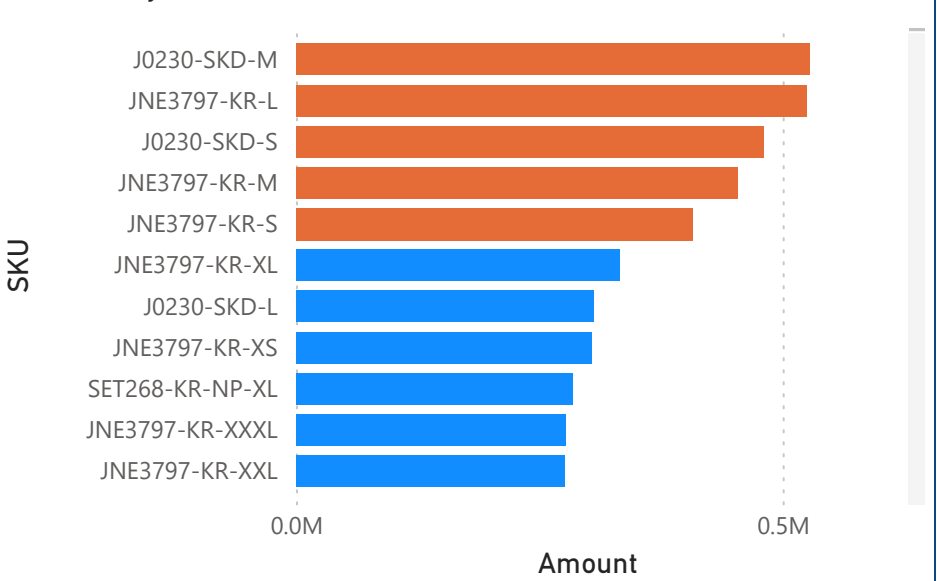
Quantity by Category



Quantity by SKU



Amount by SKU



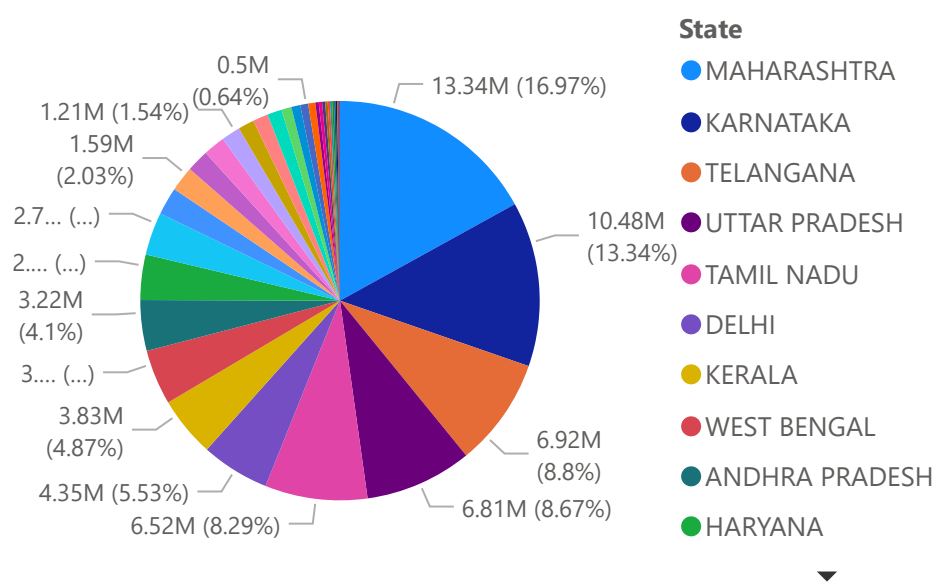
# Báo cáo kinh doanh theo khu vực

Country	Amount
IN	78,572,004.30
ANDAMAN & NICOBAR	158,723.62
ANDHRA PRADESH	3,219,831.72
AR	493.00
ARUNACHAL PRADESH	97,772.00
ASSAM	1,018,136.20
BIHAR	1,415,613.32
CHANDIGARH	211,740.67
CHHATTISGARH	570,485.83
DADRA AND NAGAR	42,138.92
DELHI	4,346,412.46
GOA	637,685.85
Gujarat	2,728,651.82
HARYANA	2,882,092.99
HIMACHAL PRADESH	503,364.51
JAMMU & KASHMIR	456,932.74
JHARKHAND	919,088.21
KARNATAKA	10,481,114.37
KERALA	3,830,227.58
LADAKH	38,388.43
LAKSHADWEEP	3,175.29
MADHYA PRADESH	1,592,382.98
MAHARASHTRA	13,335,534.14
MANIPUR	213,981.99
MEGHALAYA	119,871.81
Total	78,572,004.30

Amount by Country and State



Amount by State



Quantity by State

