



AeroDocuments



Login



Remember me ☐

[Forgot your password?](#)

LOGIN

iPad


1:42 PM

93%

All Books


Select

Search



Swift Programming Series


Programming




Batman: The Court of Owls (Batman 75 Edition)

Snyder, Scott

Graphic Novels







Sam the Fearless Shark

ZOOOD

Animals







Princess Diadora: Just an Ordinary Ballerina

Bee, Eddie

Fiction







Tinny the Bunny and the Two Bears

Ciuleanu, Cristina

General Nonfiction







Charlie & the Messy Room

Things, Shiny

Animals







Cinderella

Igloo Books Ltd

Fiction






Not For Parents

Lonely Planet

Transportation







B777 Aircraft Maintenance Manual

Add Manuals

IPC x SDS x AMM x MEL x

AIRCRAFT MAINTENANCE MANUAL, PART II

ATA

- FRONT MATTER
- 05 TIME LIMITS/MAINTENANCE CHECKS
- 06 DIMENSIONS AND AREAS
- 07 LIFTING AND SHORING
- 08 LEVELING AND WEIGHING
- 09 TOWING AND TAXIING
- 10 PARKING, MOORING, STORAGE, AND TIE-DOWNS
- 11 PLACARDS AND MARKINGS
- 12 SERVICING
- 20 STANDARD PRACTICES - AIRFRAME
- 21 AIR CONDITIONING
 - 21-00 AIR CONDITIONING - GENERAL
 - 21-20 DISTRIBUTION
 - 21-21 MAIN DISTRIBUTION
 - 21-22 FLIGHT DECK CONDITIONED AIR
 - 21-22-01 FLIGHT DECK AIR DISTRIBUTION
 - 21-22-01-4 FLIGHT DECK AIR DISTRIBUTION
 - 21-22-02 FLIGHT DECK GASPER AIR DISTRIBUTION
 - 21-22-02-4 FLIGHT DECK GASPER AIR DISTRIBUTION
 - 21-22-02-4 General Effect: 001-099
 - 21-22-02-000-801 Flight Deck Gasper Air Outlet Removal
 - 21-22-02-400-801 Flight Deck Gasper Air Outlet Removal
 - 21-23 PASSENGER CABIN CONDITIONED AIR

Print Preview: 0

Flight Deck Gasper Air Outlet Removal

ATA Number: 21-22-02-000-801

Revision Date: Jan 05, 2007

Effectivity: 001-099,101-115,201-999

A. REFERENCES

Reference	Title
-----------	-------

25-15-03-000-801	Forward Console Removal (P/B 401)
----------------------------------	-----------------------------------

B. Location Zones

Zone	Area
------	------

200	Upper Half of Fuselage
-----	------------------------

C. Prepare for the Removal

SUBTASK 21-22-02-020-001

- (1) Remove the clipboard/stowage box. To remove the clipboard/stowage box, do this task: ([Forward Console Removal, TASK 25-15-03-000-801](#)).

D. Gasper Air Outlet Removal

SUBTASK 21-22-02-020-002

- (1) Remove and discard the strap [4] which connects the hose to the housing [3].

SUBTASK 21-22-02-020-003

- (2) Remove the hose from the housing [3].

SUBTASK 21-22-02-020-004