

# AMAZON SALES ANALYSIS

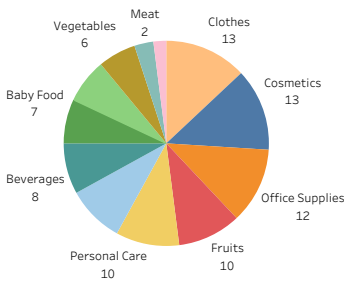
1 2



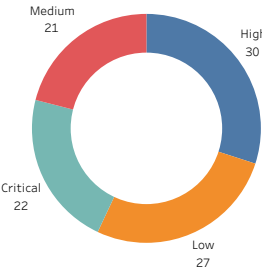
## Amazon Sales Dashboard

Total Units Sold	Total Unit Cost	Total Unit Price	Total Revenue	Total Profit	No. of Orders
512.87K	\$ 19.10K	\$ 27.68K	\$ 137.35M	\$ 44.17M	100

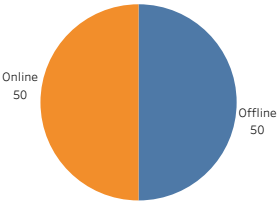
ITEMS DISTRIBUTION



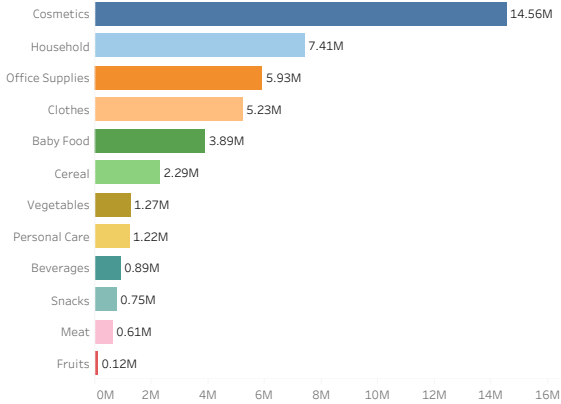
ORDER PRIORITY DISTRIBUTION



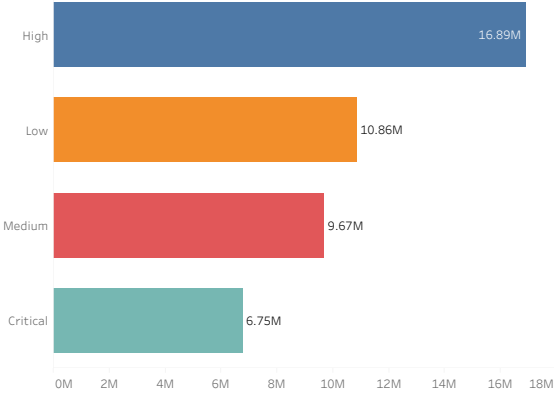
SALES CHANNEL DISTRIBUTION



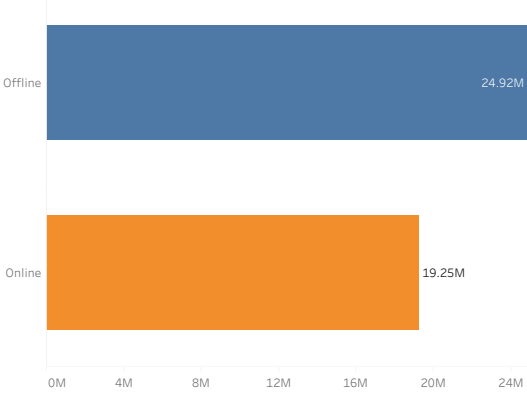
PROFIT BY ITEMS TYPE



PROFIT BY ORDER PRIORITY



PROFIT BY SALES CHANNEL



AMAZON SALES ANALYSIS

