


# Chapter Nine

## Schools



School

Start Date

Grade

End Date

Grade

A large white rectangular area with four light blue corner tabs, resembling a document or photo placeholder, located in the bottom left of the form.

---

---

---

---

---

---


---

---

---

---

# Schools



School

Start Date

Grade

End Date

Grade

A large white rectangular area with four light blue corner tabs, resembling a sticky note, positioned below the input fields.

---

---

---

---

---

---

---

---

---

---

# Teachers



Name

School

Grade

A large white rectangular area with four light blue corner tabs, intended for a photo or drawing.

---

---

---

---

---

---


---

---

---

---

# Events and Classes



Event/Class

Date

---

---

---

---

---

---

---

---

---

---

