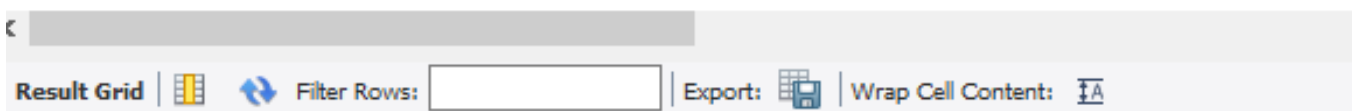

















```
1 • SELECT name, surface_area, population
2 FROM countries
3 WHERE surface_area < 501 AND population > 100000
```



	name	surface_area	population
▶	Aruba	193.00	103000
	Barbados	430.00	270000
	Macao	18.00	473000
	Maldives	298.00	286000
	Malta	316.00	380200
	Mayotte	373.00	149000
	Saint Vincent and the Grenadines	388.00	114000







Limit to 1000 rows



```
1 • SELECT name, government_form, capital
2 FROM countries
3 WHERE government_form = 'Constitutional Monarchy'
4     AND capital > 200
5     AND countries.life_expectancy > 75
```

<

Result Grid   Filter Rows: Export:  Wrap Cell Content: 

	name	government_form	capital
▶	Denmark	Constitutional Monarchy	3315
	Spain	Constitutional Monarchy	653
	United Kingdom	Constitutional Monarchy	456
	Jamaica	Constitutional Monarchy	1530
	Jordan	Constitutional Monarchy	1786
	Japan	Constitutional Monarchy	1532
	Liechtenstein	Constitutional Monarchy	2446
	Luxembourg	Constitutional Monarchy	2452
	Monaco	Constitutional Monarchy	2695
	Norway	Constitutional Monarchy	2807
	New Zealand	Constitutional Monarchy	3499
	Sweden	Constitutional Monarchy	3048



```
1 • SELECT region, COUNT(name)
2 FROM countries
3 GROUP BY region
4 ORDER BY COUNT(name) DESC
```

Result Grid | Filter Rows: | Export: | Wrap Cell Content:


region	COUNT(name)
Caribbean	24
Eastern Africa	20
Middle East	18
Western Africa	17
Southern Europe	15
Southern and Central Asia	14
South America	14
Southeast Asia	11
Polynesia	10
Eastern Europe	10
Central Africa	9
Western Europe	9
Central America	8
Eastern Asia	8
Nordic Countries	7
Northern Africa	7
Micronesia	7
Antarctica	5
Australia and New Zealand	5
North America	5
Southern Africa	5
Melanesia	5
Baltic Countries	3
British Islands	2
Micronesia/Caribbean	1

Limit to 1000 rows


```
1 • SELECT c.name, l.language, l.percentage
2 FROM countries AS c
3 JOIN languages AS l
4 ON c.id = l.country_id
5 WHERE l.language = 'Slovene'
6 ORDER BY l.percentage DESC
```

Result Grid | Filter Rows: | Export: | Wrap Cell Content: [A](#)

	name	language	percentage
▶	Slovenia	Slovene	87.9
	Austria	Slovene	0.4
	Italy	Slovene	0.2
	Croatia	Slovene	0.0



Limit to 1000 rows



```
1 • SELECT c.name, COUNT(cities.name) AS total_num_cities
2 FROM countries AS c
3 JOIN cities
4 ON c.id = cities.country_id
5 GROUP BY c.name
6 ORDER BY total_num_cities DESC;
7
```
















Result Grid

Filter Rows:


Export:





Wrap Cell Content:

	name	total_num_cities
▶	China	363
	India	341
	United States	274
	Brazil	250
	Japan	248
	Russian Federation	189
	Mexico	173
	Philippines	136
	Germany	93
	Indonesia	85
	United Kingdom	81
	South Korea	70
	Iran	67
	Nigeria	64
	Turkey	62
	Spain	59
	Pakistan	59
	Italy	58
	Argentina	57
	Ukraine	57
	Canada	49
	Poland	44
	South Africa	44
	Taiwan	42
	Venezuela	41
	France	40
	Colombia	38
	Egypt	37
	Chile	29
	Romania	29
	Netherlands	28
	Bangladesh	24
	Saudi Arabia	24
	Morocco	22
	Peru	22
	Vietnam	22
	Kazakstan	21
	Congo, The Demo...	18
	Algeria	18
	Malaysia	18
	Uzbekistan	17
	Belarus	16
	Myanmar	16
	Ecuador	15
	Iraq	15

          | Limit to 1000 rows     

```
1 • SELECT c.name, c.population
2 FROM cities as c
3 JOIN countries
4 ON countries.id = c.country_id
5 WHERE countries.name = 'Mexico' AND c.population > 500000
6 ORDER BY c.population DESC;
```



Result Grid   Filter Rows: Export:  Wrap Cell Content: 

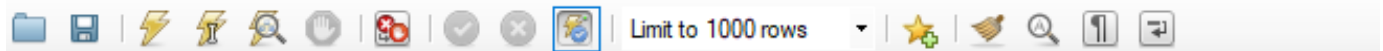
	name	population
▶	Ciudad de México	8591309
	Guadalajara	1647720
	Ecatepec de Morelos	1620303
	Puebla	1346176
	Nezahualcóyotl	1224924
	Juárez	1217818
	Tijuana	1212232
	León	1133576
	Monterrey	1108499
	Zapopan	1002239
	Naucalpan de Juárez	857511
	Mexicali	764902
	Culiacán	744859
	Acapulco de Juárez	721011
	Tlalnepantla de Baz	720755
	Mérida	703324
	Chihuahua	670208
	San Luis Potosí	669353
	Guadalupe	668780
	Toluca	665617
	Aguascalientes	643360
	Querétaro	639839
	Morelia	619958
	Hermosillo	608697
	Saltillo	577352
	Torreón	529093
	Centro (Villahermosa)	519873

```

1 • SELECT c.name, l.language, l.percentage
2 FROM countries as c
3 JOIN languages as l
4 ON c.id = l.country_id
5 WHERE l.percentage > 89
6 ORDER BY l.percentage DESC

```

result Grid			Filter Rows:	Export:	Wrap Cell Content:
name	language	percentage			
Bermuda	English	100.0			
Faroe Islands	Faroese	100.0			
Cape Verde	Crioulo	100.0			
Cuba	Spanish	100.0			
Saint Kitts and Nevis	Creole English	100.0			
San Marino	Italian	100.0			
Grenada	Creole English	100.0			
El Salvador	Spanish	100.0			
Rwanda	Rwanda	100.0			
Dominica	Creole English	100.0			
Western Sahara	Arabic	100.0			
Maldives	Dhivehi	100.0			
Haiti	Haiti Creole	100.0			
South Korea	Korean	99.9			
North Korea	Korean	99.9			
Yemen	Arabic	99.6			
Bosnia and Herzego...	Serbo-Croatian	99.2			
Saint Vincent and t...	Creole English	99.1			
Japan	Japanese	99.1			
Portugal	Portuguese	99.0			
Colombia	Spanish	99.0			
Madagascar	Malagasy	98.9			
Kiribati	Kiribati	98.9			
Egypt	Arabic	98.8			
Hungary	Hungarian	98.5			
Greece	Greek	98.5			
Ireland	English	98.4			
Tonga	Tongan	98.3			
Somalia	Somali	98.3			
Burundi	Kirundi	98.1			
Dominican Republic	Spanish	98.0			
Albania	Albaniana	97.9			
Jordan	Arabic	97.9			
Bangladesh	Bengali	97.7			
Nicaragua	Spanish	97.6			
Poland	Polish	97.6			
Brazil	Portuguese	97.5			
Costa Rica	Spanish	97.5			
United Kingdom	English	97.3			
Honduras	Spanish	97.2			
Venezuela	Spanish	96.9			
Argentina	Spanish	96.8			
Marshall Islands	Marshallese	96.8			
Norway	Norwegian	96.6			
Martinique	Creole French	96.6			



```
1 SELECT c.name AS country_name, cit.name AS city_name, cit.district, cit.population
2 FROM countries as c
3 JOIN cities as cit
4 ON c.id = cit.country_id
5 WHERE c.name = 'Argentina'
6      AND cit.district = "Buenos Aires"
7      AND cit.population > 500000
8 ORDER BY cit.population DESC
```

Result Grid				
Filter Rows: <input type="text"/>				
Export: <input type="button" value="Export"/>				
Wrap Cell Content: <input type="checkbox"/>				
country_name	city_name	district	population	
Argentina	La Matanza	Buenos Aires	1266461	
Argentina	Lomas de Zamora	Buenos Aires	622013	
Argentina	Quilmes	Buenos Aires	559249	
Argentina	Almirante Brown	Buenos Aires	538918	
Argentina	La Plata	Buenos Aires	521936	
Argentina	Mar del Plata	Buenos Aires	512880	