

# Tableau Case Study

By: Parag Bute

Final Project Submission based  
on case study  
& Dashboard preparation



**Dashboard**

Device Preview

**Size**

Automatic

**Sheets**

- Unit Number
- Unit Sold Number
- Sheet 7
- Sheet 8
- Sheet 9
- Sheet 10

**Objects**

- Horizontal
- Blank
- Vertical
- Navigation
- Text
- Download
- Image
- Extension
- Web Page
- Ask Data
- Data Story
- Workflow

Tiled Floating

Show dashboard title

## ABC LTD. Executive Report

Total Sales



2,938,089

Total Profit



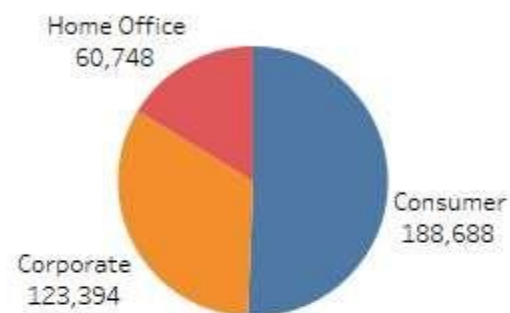
372,830

Total Unit Sold

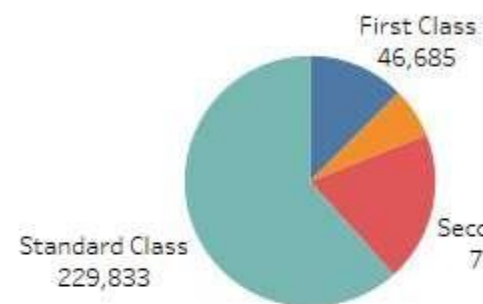


37,773

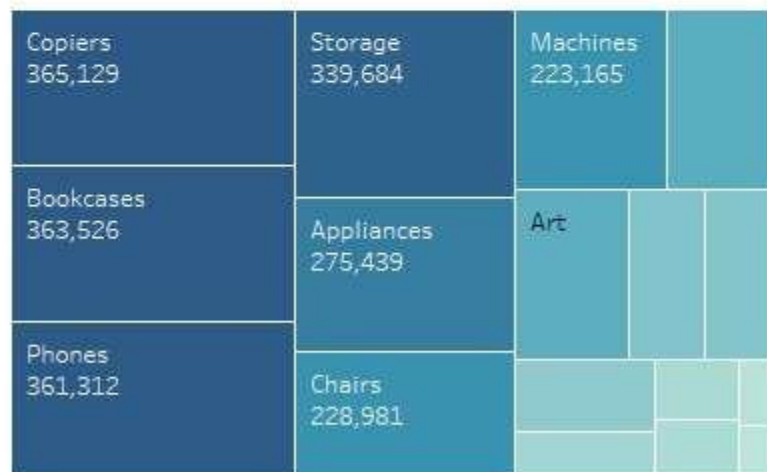
Segment by Profit



shipmode by Profit



Sales By Sub category



Order and Return



# ABC LTD. Executive Report

## Total Sales



2,938,089

## Total Profit



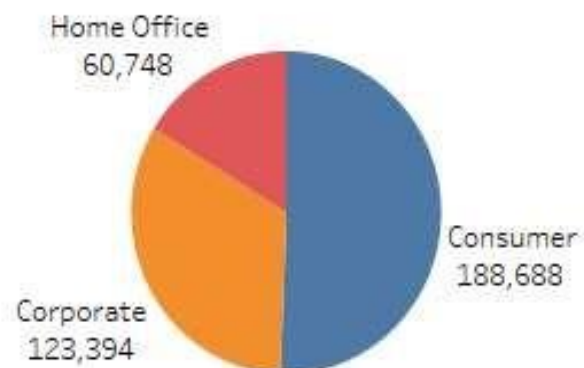
372,830

## Total Unit Sold

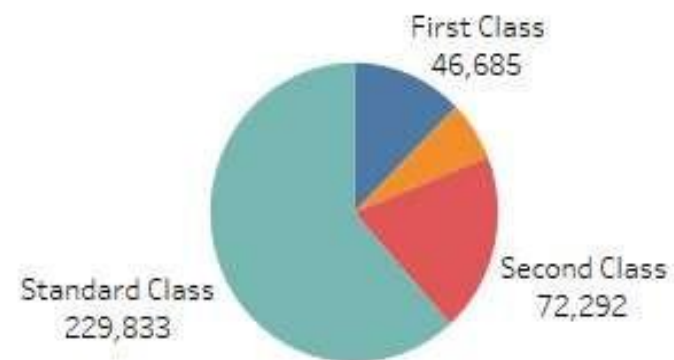


37,773

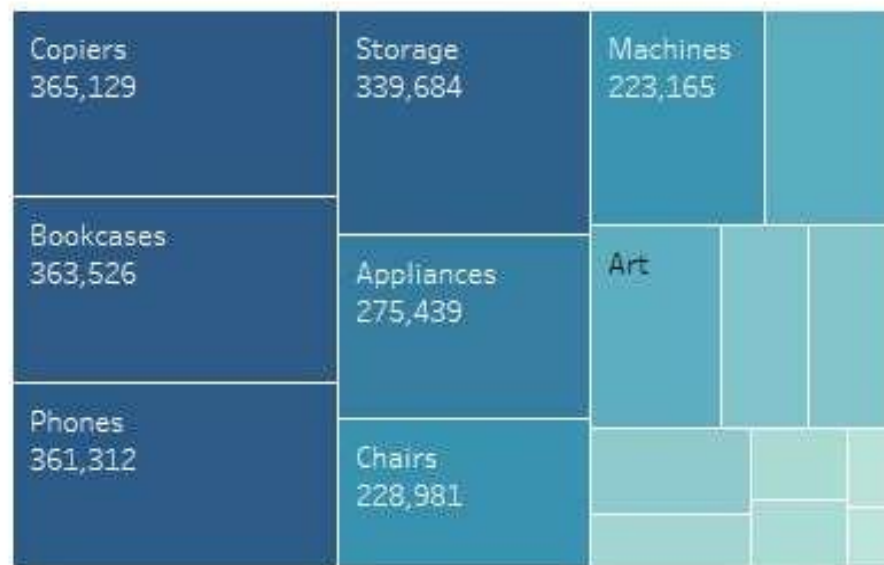
## Segment by Profit



## shipmode by Profit



## Sales By Sub category



## Order and Return





Dashboard Layo... &lt;

Selected item

ABC LTD. Executiv...

☐ Show title☐ Floating☐ Control visibility ...

Position

x y

8 8

Size

w h

1,179 32

Border

None

Item hierarchy

Dashboard 1

&gt; Tiled

Data Source

KPI Sales

KPI Profit

Total Unit Sold

Sales Number

Profit Number

Unit Sold Number

Dashboard 1

Dashboard 2

Sheet 7

Sheet 8

Sheet 9

Sheet 10

Data Source

## ABC LTD. Executive Report

## Total Sales



2,938,089

## Total Profit



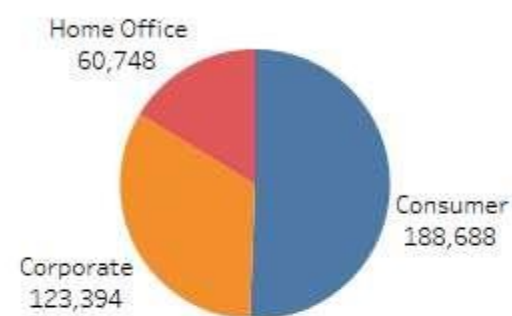
372,830

## Total Unit Sold

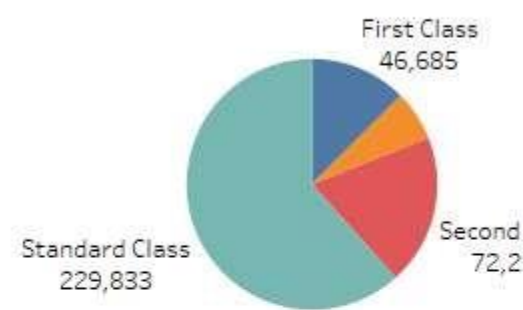


37,773

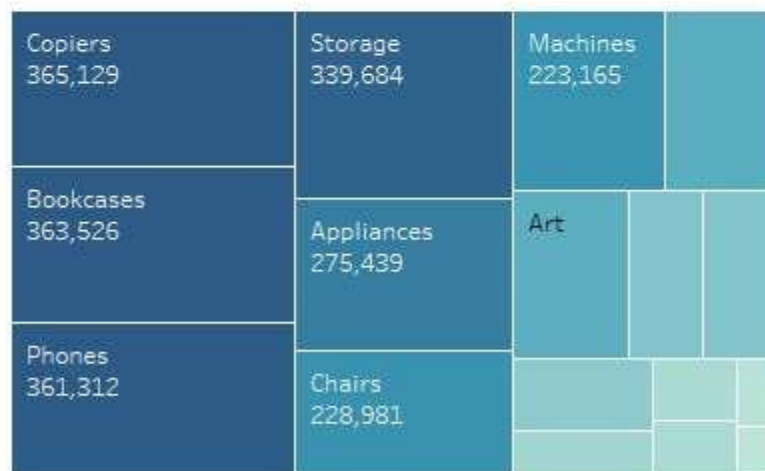
## Segment by Profit



## shipmode by Profit



## Sales By Sub category



## Order and Return





# ABCLtdExecutiveReport

AsonCurrentBusDate-1

## Selections

Region ▼

Country ▼

Sales

1042204

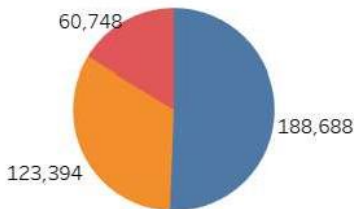
Profit

128994

Units Sold

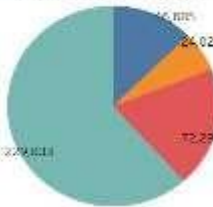
128994

Profit By Segments



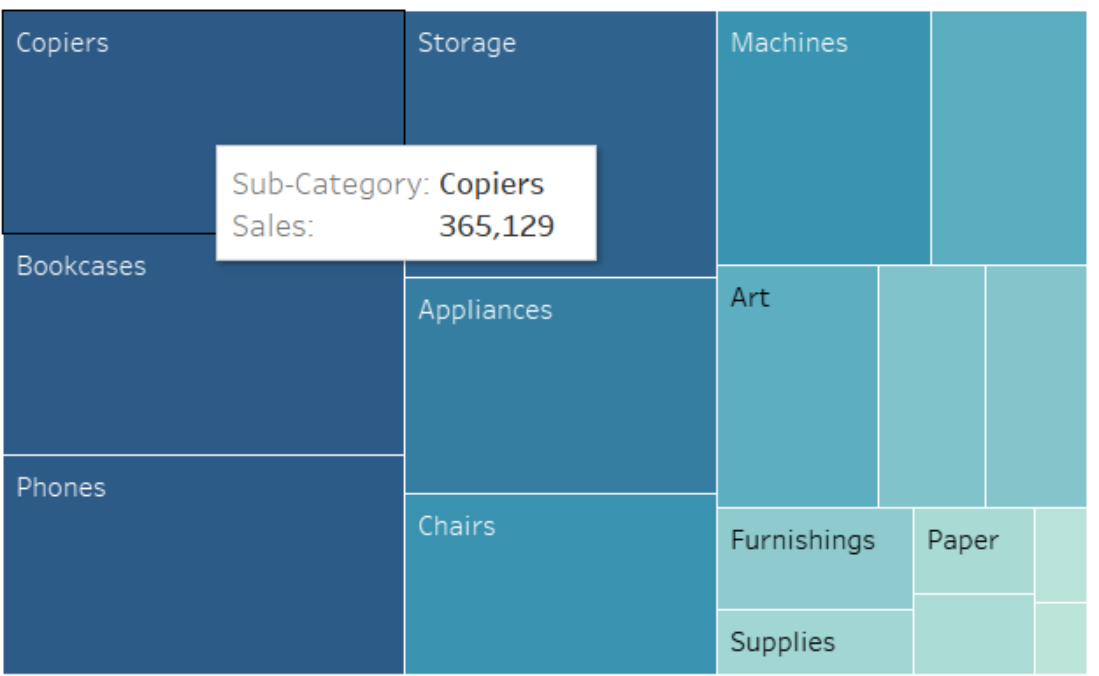
Segment  
Consumer Corporate Home Office

Profit by Ship Modes



Ship Mode  
First Class Same Day Second Class Standard Class

Sales by Sub Categories



Orders and Returns



Measure Names  
Count of Orders Count of Returned

- **StoryTitle:CreateKPIsrelatedtosalestomonitorperformance**
- **StoryTitle:CreateTrendsofOrdersandReturnOrders**
- **StoryTitle:PreparePie chartforSegmentsandShip Mode**
- **StoryTitle:CreateaTreeMapforSubCategoryofProducts**
- **StoryTitle: ApplyfilteronentireDashboard**

